② E 小A Thermal Overcurrent Circuit Breaker 1180-...

Description

Miniaturised single pole thermal circuit breaker with switching function optional (push-push actuation). Reliable snap-acting and trip-free mechanism. Approved to CBE standard EN/IEC 60934. S-type, TO. Blade terminals fitting into sockets for rail mounting.

Typical applications

Protection of loads in power distribution systems in control cabinets and process control.



Features and benefits

- Easy mounting due to plug-in design matching standard terminal blocks
- Fine grading of current ratings, particularly in the range of small ratings
- Very small width of only 8.2 mm
- Universally suitable for AC and DC applications

Your benefits

- Space-savings of more than 50 % compared to MCBs
- Significantly higher system availability than provided by fuses thanks to resettability
- Rating options selectable for optimum equipment protection

Preferred types - for more details on all configurations please see order numbering code

Preferred types are E-T-A products most frequently used by E-T-A customers. We manufacture E-T-A preferred types in particularly high

volumes. Our preferred types are supplied at shorter lead times than non-standard versions.

Preferred types	Standard	Standard current ratings (A)									
	0.5	1	1.5	2	2.5	3	4	5	6	8	10
1180-01-	х	х	х	х	х	х	х	х	х	х	х

Approvals







Compliances



Information online

The current data sheet is available on our website: www.e-t-a.de/e004

❷ EFA Thermal Overcurrent Circuit Breaker 1180-...

Tachnical data	
Technical data	
Voltage rating	AC 250 V; DC 65 V (UL, UL Canada: AC 250 V; DC 72 V)
Current ratings	0.110 A
Typical life	6,000 operations at 1 x $\rm I_N$ (low-inductance) 3,000 operations at 1 x $\rm I_N$ (inductive) 500 operations at 2 x $\rm I_N$ (inductive)
Ambient temperature	-20+60 °C (T 60) -4+140 °F
Insulation co-ordination (IEC 60664 and 60664 A)	rated impulse pollution withstand voltage degree 2.5 kV 2 reinforced insulation in operating area
Dielectric strength (IEC 60664 and 60664A) operating area installation area	test voltage AC 3,000 V AC 1,500 V
Insulation resistance	> 100 MΩ (DC 500 V)

Technical data					
Interrupting capacity I _{cn}	0,15 A 610 A 0,10,7 A 0,86 A 710 A	6 x I _N 8 x I _N 25 x I _N 10 x I _N 20 x I _N	AC 250 V, DC 65 V AC 250 V, DC 65 V DC 30 V DC 30 V DC 30 V		
Interrupting capacity (UL 1077)	AC 250 V DC 72 V	2,000 A 2,000 A			
Degree of protection (IEC 60529/DIN 40050)	operating area IP40 terminal area IP00				
Vibration without terminal block	5 g (57-500 Hz) ± 0.38 mm (10-57 Hz) to IEC 60068-2-6, test Fc, 10 frequency cycles/axis and to EN 50155				
Shock without terminal block	25 g (11 ms to IEC 6006	,	est Ea		
Corrosion	96 hours at 5 % salt mist, to IEC 60068-2-11, test Ka				
Humidity	240 hours at 95 % RH to IEC 60068-2-78, test Cab				
Mass	approx. 10	g			

Preferred types

Preferred types are E-T-A products most frequently used by E-T-A customers. We manufacture E-T-A preferred types in particularly high

volumes. Our preferred types are supplied at shorter lead times than non-standard versions.

Preferred types	Standard	Standard current ratings (A)									
	0.5	1	1.5	2	2.5	3	4	5	6	8	10
1180-01-	х	х	х	х	х	х	х	х	х	х	х

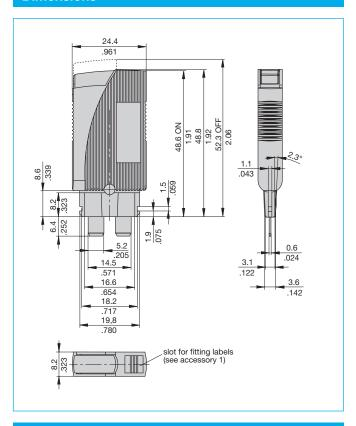
Approvals

Or	deri	ng information				
Туре	No.					
1180	sing	le pole thermal circuit breaker, plug-in mounting				
	Vers	sions				
	01	with switching function, without label				
	02	reset function only, without label				
	T	Current rating range				
	0.110 A					
1180 -	01	- 1 A ordering example				

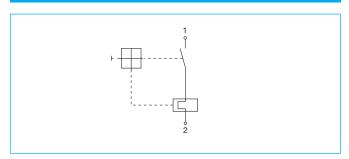
Authority	Standard	Rated voltage	Current ratings
VDE	IEC/EN 60934	AC 250 V DC 65 V	0.1 A10 A 0.1 A10 A
UL	UL 1077 C22.2 No 235	AC 250 V / 50/60 Hz DC 72 V	0.1 A10 A 0.1 A10 A
CSA	C22.2 No 235	AC 250 V DC 72 V	0.1 A10 A 0.1 A10 A
CQC	GB/T17701	AC 250 V, DC 65 V	0,110 A

② E □ A Thermal Overcurrent Circuit Breaker 1180-...

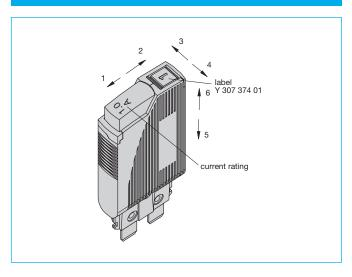
Dimensions



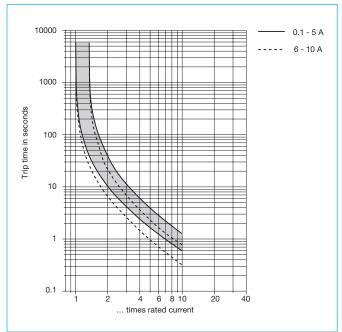
Internal connection diagram



Shock directions



Typical time/current characteristics at +23 °C/+73.4 °F



The time/current characteristic curve depends on the ambient temperature prevailing. In order to eliminate nuisance tripping, please multiply the circuit breaker current ratings by the derating factor shown below. See also section Technical information.

Ambient temperature °F °C	-4 -20	+14 -10	+32 0	+73,4 +23	+104 +40	122 +50	
Derating factor	0.76	0.84	0.92	1	1.08	1.16	1.24

Note: When several devices are mounted together, each device should only carry 80 % of its rating or it must be overrated accordingly.

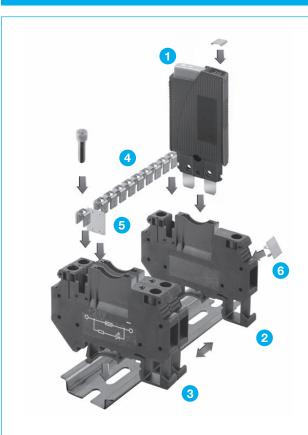
Standard current ratings and typical internal resistance values

Current rating (A)	Internal resistance (Ω)	Current rating (A)	Internal resistance (Ω)
0.1	81	2	0.25
0.2	22	2.5	0.18
0.25	14	3	0.11
0.3	8.7	3.5	0.08
0.4	5.5	4	0.07
0.5	3.4	5	≤ 0.05
0.6	2.5	6	≤ 0.05
0.7	1.7	7	≤ 0.05
0.8	1.5	8	≤ 0.05
1	0.9	10	≤ 0.05
1.5	0.4		

This is a metric design and millimeter dimensions take precedence (mm) inch)

②EFA Thermal Overcurrent Circuit Breaker 1180-...

Accessories - Terminal block with screw terminals



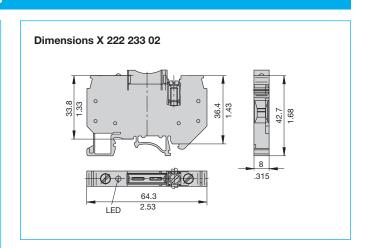
- 1 Label for circuit breaker 1180, surface for marking 4.5 x 5 mm (packaging quantity 120 pcs)
 Y 307 374 01
- 2 Terminal block for DIN rail mounting, with screw terminals up to 6 mm² conductor, width 8.2 mm, dimensions 64 x 42.5 x 8.2 mm, headroom over the upper rail edge with circuit breaker fitted (OFF position) 84 mm.
 Approvals: UL File E197598

3 Terminal block for DIN rail mounting see item 2, but with LED DC 24 V (lighted after tripping); current rating LED 2 mA
Approvals: UL File E197598

X 222 233 02

X 222 233 01

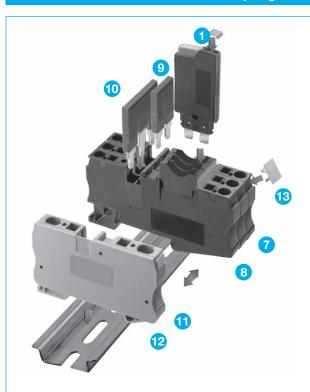
- 4 Bus connection for potential bridging of several terminal blocks see item 2 and 3 (10-pole, separable, mounting hardware included), max. current rating 34 A X 222 232 01
- 5 Insulation barriers for insertion between two circuits (packaging quantity 10 pcs) Y 307 373 01
- 6 Label for terminal block, see item 2 and 3, surface for marking 8 x 10 mm (packaging quantity 10 pcs) Y 307 375 01



Vibration	with terminal block X 222 233 01 and X 222 233 02 5 g (57-500 Hz), ± 0.38 mm (10-57 Hz) to IEC 60068-2-6, test Fc, 10 frequency cycles/axis and EN 50155
Shock	with terminal block X 222 233 01 and X 222 233 02 25 g (11 ms) to IEC 60068-2-27, test Ea

❷ 国际A® Thermal Overcurrent Circuit Breaker 1180-...

Accessories - Terminal block with spring-loaded terminals



- Label for circuit breaker 1180, surface for marking 4.5 x 5 mm (packaging quantity 120 pcs)
 Y 307 374 01
- 7 Terminal block for DIN rail mounting, with spring-loaded terminals up to 4 mm² conductor, width 8.2 mm, dimensions 68.5 x 36.5 x 8.2 mm, headroom over the upper rail edge with circuit breaker fitted (OFF position) 82 mm. Approvals: UL File E197598

X 222 316 01

- 8 Terminal block for DIN rail mounting see item 7, but with LED DC 24 V (lighted after tripping); current rating LED 2 mA Approvals: UL File E197598 X 222 315 02
- Jumper 2pole, max. current rating 32 A for terminal blocks items 7 and 8 and feed supply terminal item 11. X 222 318 01
- 10 Jumper 3pole, max. current rating 32 A for terminal blocks items 7 and 8 and feed supply terminal item 11. X 222 318 02
- 11 Feed supply terminal with spring-loaded terminals up to 6 mm² conductor, width 8.2 mm, suitable for use with jumpers items 9 and 10 (power distribution). X 222 317 01
- 12 Cover for feed supply terminal item 11 for closing the open side at the end of an assembly. Y 307 507 01
- 13 Label for terminal block items 7 and 8, and feed supply terminal item 11, surface for marking 7.5 x 5 mm (packaging quantity 50 pcs)
 Y 307 508 01

Dimensions X 222 316 01

Vibration	with terminal blocks X 222 316 01 and X 222 315 02 vibration axis 3-4: 3 g (57-500 Hz), ± 0.38 mm (10-57 Hz) other axes: 5 g (57-500 Hz), ± 0.38 mm (10-57 Hz) to IEC 60068-2-6, test Fc, 10 frequency cycles/axis and EN 50155
Shock	with terminal blocks X 222 316 01 and X 222 315 02 25 g (11 ms) to IEC 60068-2-27, test Ea

This is a metric design and millimeter dimensions take precedence (mm) inch

incii

All dimensions without tolerances are for reference only. In the interest of improved design, performance and cost effectiveness the right to make changes in these specifications without notice is reserved. Product markings may not be exactly as the ordering codes. Errors and omissions excepted.

X-ON Electronics

Largest Supplier of Electrical and Electronic Components

Click to view similar products for Circuit Breaker Accessories category:

Click to view products by ETA manufacturer:

Other Similar products are found below:

CSC-403PS 8T1-D-11A 8T1-E-125 B151-7184-L NEB10 8C1-C-721 8T1-E-115 8T1-E-275 8T1-E-278 506-11315-001 3803221

X10506BF NES 9-1393249-0 802-ESB50UL489 XFPB-4 30.329 X22261102 CX2.5/4/O Y30019003 PS-1006 618.6335.069 BAC03

JX2.5/4 JX2.5/6 JX2.5/5 HSP6/10U DMRBU BLACK BOX DB16/BU CM2.5S2 932146100 930120000 601.1231.909 3PRG1

3PLBR4LU 351.5900.149 311.2850.340 2624.0 17BSSV 1-1423696-8 LS3-WH BAC12 30.617 8T1-E-114 SF06-5,08 2LP199 ZG20-2

3PSML401 3PSML402 2LP219