

DATASHEET

SMD • B 11-22/R6SGAC-A30/2T



Features

- Package in 8mm tape on 7" diameter reel.
- Compatible with automatic placement equipment.
- Compatible with infrared and vapor phase reflow solder process.
- Multi-color type.
- Pb-free.
- The product itself will remain within RoHS compliant version.
- Compliance with EU REACH.
- Compliance Halogen Free .(Br <900 ppm , Cl <900 ppm , Br+Cl < 1500 ppm).

Description

- The 11-22 SMD LED is much smaller than lead frame type components, thus enable smaller board size, higher packing density, reduced storage space and finally smaller equipment to be obtained.
- Besides, lightweight makes them ideal for miniature applications. etc.

Applications

- Backlighting in dashboard and switch.
- Telecommunication: indicator and backlighting in telephone and fax.
- Flat backlight for LCD, switch and symbol.
- General use.



Device Selection Guide

Code	Chip Materials	Emitted Color	Resin Color	
R6S	AlGalnP	Brilliant Red	— Water Clear	
GA	InGaN	Brilliant Green		

Absolute Maximum Ratings (Ta=25°C)

Absolute Maximum Ratings (Ta=25℃)					
Parameter	Symbol	Code	Rating	Unit	
Reverse Voltage	V_R		5	V	
Forward Current		R6S	50	A	
	l _F	GA	25	mA	
Peak Forward Current (Duty 1/10 @1KHz)		R6S	120		
	I _{FP}	GA	110	mA	
Power Dissipation		R6S	100		
	Pd	GA	100	mW	
Electrostatic Discharge		R6S	2000	V	
	ESD _{HBM}	GA	150	V	
Operating Temperature	T_{opr}		-40 ~ +85	$^{\circ}\!\mathbb{C}$	
Storage Temperature	Tstg		-40 ~ +90	$^{\circ}\!\mathbb{C}$	
Soldering Temperature	Tsol		Reflow Soldering : 260 $^{\circ}\mathbb{C}$ for 10 sec. Hand Soldering : 350 $^{\circ}\mathbb{C}$ for 3 sec.		



Electro-Optical Characteristics (Ta=25°C)

Parameter	Symbol	Code	Min.	Тур.	Max.	Unit	Condition
Luminous Intensity	lv	R6S	450		1120	- mcd	
		GA	715		1800		
Viewing Angle	2θ _{1/2}			60		deg	_
Peak Wavelength	λр	R6S		632		- nm	– I _F =20mA –
		GA		518			
Dominant Wavelength	λd	R6S		624		- nm	
		GA		525			
Spectrum Radiation Bandwidth	∆ λ	R6S		20		- nm	
		GA		20			
Forward Voltage	V _F	R6S	1.7	2.0	2.4	- V	
		GA	2.7	3.3	3.7		
Reverse Current	I _R	R6S			10	– μΑ	V _R =5V
		GA			50		v K—O v

Note:

^{1.} Tolerance of Luminous Intensity: ±11%



R6S

Bin Range of Luminous Intensity

Bin Code	Min.	Max.	Unit	Condition
U	450	715		
V	715	1120	mcd	I _F =20mA

GA

Bin Range of Luminous Intensity

Bin Code	Min.	Max.	Unit	Condition
V	715	1120		J 00 A
W	1120	1800	— mcd	I _F =20mA

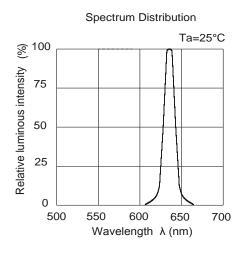
Note:

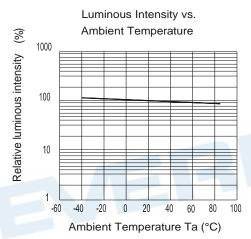
EVERLIGHT 1. Tolerance of Luminous Intensity: ±11%

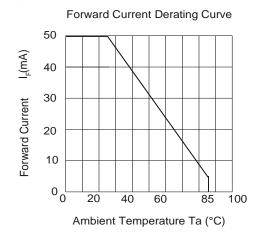


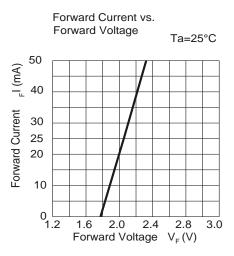
Typical Electro-Optical Characteristics Curves

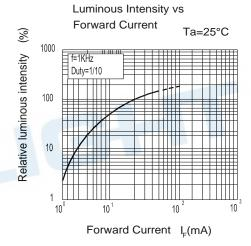
R6S

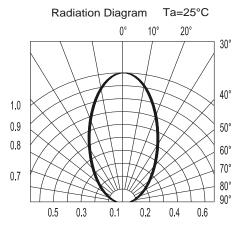






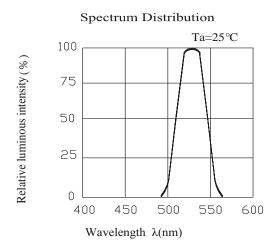


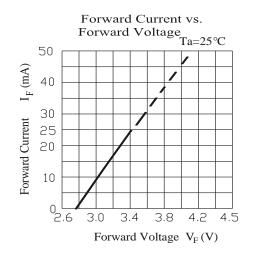


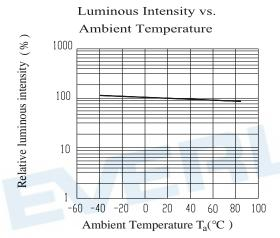


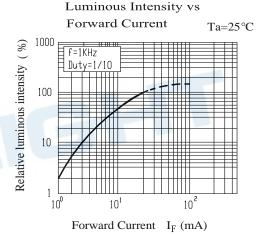
Typical Electro-Optical Characteristics Curves

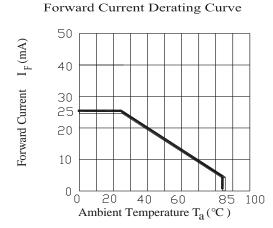
GA

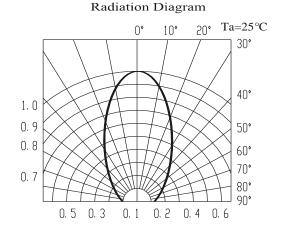






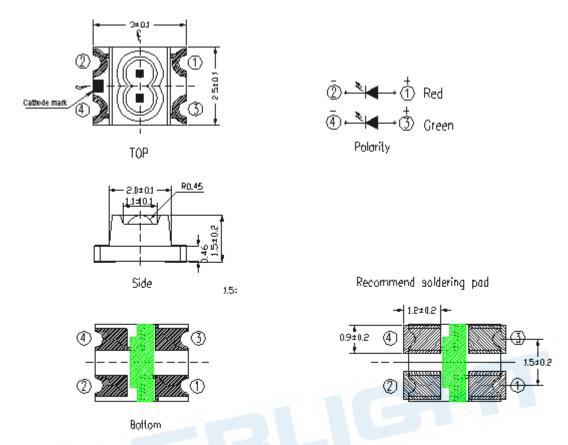








Package Dimension




Suggested pad dimension is just for reference only.

Please modify the pad dimension based on individual need.

Note: Tolerances unless mentioned ±0.1mm. Unit = mm



Moisture Resistant Packing Materials Label Explanation



· CPN: Customer's Product Number

• P/N: Product Number

QTY: Packing Quantity

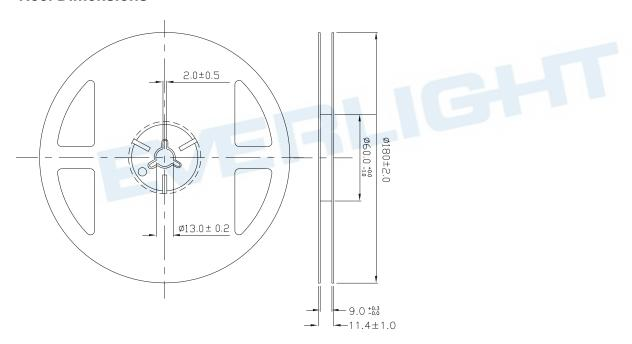
· CAT: Luminous Intensity Rank

• HUE: Chromaticity Coordinates & Dom. Wavelength Rank

• REF: Forward Voltage Rank

· LOT No: Lot Number

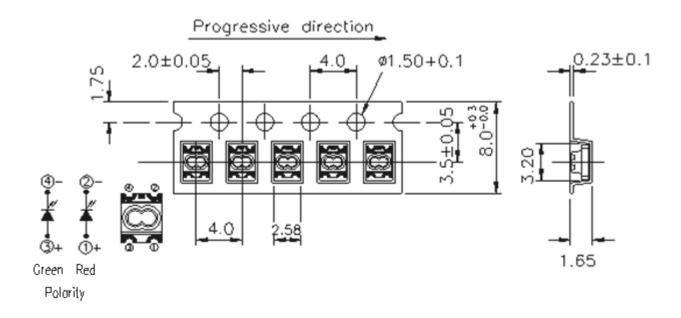
Reel Dimensions



Note: The tolerances unless mentioned is ± 0.1 mm ,Unit = mm

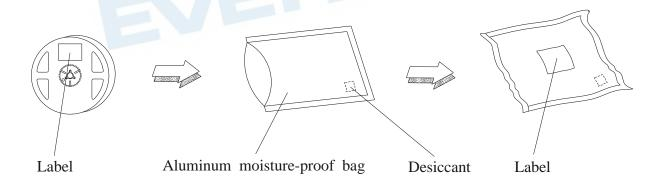


Carrier Tape Dimensions: Loaded quantity 2000 PCS per reel



Note: The tolerances unless mentioned is ± 0.1 mm ,Unit = mm

Moisture Resistant Packaging





Precautions For Use

1. Over-current-proof

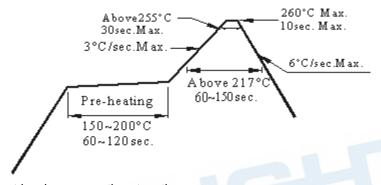
Customer must apply resistors for protection, otherwise slight voltage shift will cause big current change (Burn out will happen).

2. Storage

- 2.1 Do not open moisture proof bag before the products are ready to use.
- 2.2 After opening the package: The LEDs should be kept at 30℃ or less and 60%RH or less.
- 2.3 The LEDs should be used within 168 hours (7days) after opening the package . If unused LEDs remain, it should be stored in moisture proof packages.
- 2.4 If the moisture absorbent material (silica gel) has faded away or the LEDs have exceeded the storage time, baking treatment should be performed using the following conditions. Baking treatment: 60±5°C for 24 hours.

3. Soldering Condition

3.1 Pb-free solder temperature profile



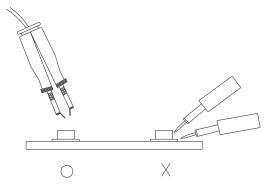
- 3.2 Reflow soldering should not be done more than two times.
- 3.3 When soldering, do not put stress on the LEDs during heating.
- 3.4 After soldering, do not warp the circuit board.

4. Soldering Iron

Each terminal is to go to the tip of soldering iron temperature less than 350°C for 3 seconds within once in less than the soldering iron capacity 25W. Leave two seconds and more intervals, and do soldering of each terminal. Be careful because the damage of the product is often started at the time of the hand solder.

5.Repairing

Repair should not be done after the LEDs have been soldered. When repairing is unavoidable, a double-head soldering iron should be used (as below figure). It should be confirmed beforehand whether the characteristics of the LEDs will or will not be damaged by repairing.





Application Restrictions

High reliability applications such as military/aerospace, automotive safety/security systems, and medical equipment may require different product. If you have any concerns, please contact Everlight before using this product in your application. This specification guarantees the quality and performance of the product as an individual component. Do not use this product beyond the specification described in this document.





DISCLAIMER

- 1. EVERLIGHT reserves the right(s) on the adjustment of product material mix for the specification.
- 2. The product meets EVERLIGHT published specification for a period of twelve (12) months from date of shipment.
- 3. The graphs shown in this datasheet are representing typical data only and do not show guaranteed values.
- 4. When using this product, please observe the absolute maximum ratings and the instructions for using outlined in these specification sheets. EVERLIGHT assumes no responsibility for any damage resulting from the use of the product which does not comply with the absolute maximum ratings and the instructions included in these specification sheets.
- 5. These specification sheets include materials protected under copyright of EVERLIGHT. Reproduction in any form is prohibited without obtaining EVERLIGHT's prior consent.
- 6. This product is not intended to be used for military, aircraft, automotive, medical, life sustaining or life saving applications or any other application which can result in human injury or death. Please contact authorized Everlight sales agent for special application request.



X-ON Electronics

Largest Supplier of Electrical and Electronic Components

Click to view similar products for Standard LEDs - SMD category:

Click to view products by Everlight manufacturer:

Other Similar products are found below:

LTST-C19GD2WT LTST-N683GBEW 597-3006-607F 597-3403-607F LTW-K140SZR40 LTW-M140ZVS 598-8110-100F 598-8170-100F 598-8610-202F 7012X7 AAAF5060QBFSEEZGS 12-22SURSYGC/S530-A3/E2/TR8 1383SURT/S530-A3/TR1(R) APT1608QGW EASV1803BA0 HT-F104TW-5860 SML310BATT86 SML-512VWT86A SML-LX0606SISUGC/A SML-LXL1307SRC-TR SML-LXR851SIUPGUBC LT1ED53A 17-21/G6C-FM1N2B/3T FAT801-S SSL-LXA227IC-TR31A AM27ZGC03 APB3025SGNC APHK1608VGCA APT2012QGW CLMVC-FKA-CA1E1L81BB7C3C3 CLYBA-FKA-CFHHKL9BBB7A363 CMD11504UR LTW-020ZDCG LTW-21TS5 LTW-K140SZR30 HSMY-C177 HT-121UYG-4739 UYGT801-S KVH1C100MF6R 42-21SYGC/S530-E1/TR8 YGFR411-H 597-2311-402F 5973212407NF 597-3302-607F 597-5202-407F 598-8330-117F SAW8WA2A-L35M40-CA SML013WBDW1 SML522BUWT86 SML-LX0402IC-TR