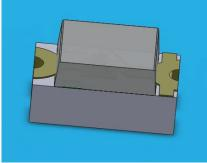
# EVERLIGHT

# DATASHEET

# SMD • B 17-21UYC/S530-A2/4T



# **Features**

- . Package in 8mm tape on 7" diameter reel.
- . Compatible with automatic placement equipment.
- . Compatible with infrared and vapor phase reflow solder process.
- . Mono-color type.
- . Pb-free.
- The product itself will remain within RoHS compliant version.
- Compliance with EU REACH.
- Compliance Halogen Free .(Br <900 ppm ,Cl <900 ppm , Br+Cl < 1500 ppm)

# Description

- . The 17-21 SMD LED is much smaller than lead frame type components, thus enable smaller board size, higher packing density, reduced storage space and finally smaller equipment to be obtained.
- . Besides, lightweight makes them ideal for miniature applications. etc.

# **Applications**

- . Backlighting in dashboard and switch.
- . Telecommunication: indicator and backlighting in telephone and fax.
- . Flat backlight for LCD, switch and symbol.
- . General use.

# **Device Selection Guide**

Chip Materials	Emitted Color	Resin Color
AlGaInP	Brilliant Yellow	Water Clear

# Absolute Maximum Ratings (Ta=25°C)

Parameter	Symbol	Rating	Unit	
Forward Current	lF	25	mA	
Peak Forward Current (Duty 1/10 @1KHz)	IFP	50	mA	
Power Dissipation	Pd	60	mW	
Electrostatic Discharge	ESDHBM	2000	V	
Operating Temperature	T <sub>opr</sub>	-40 ~ +85	°C	
Storage Temperature	Tstg	-40 ~ +90	°C	
Soldering Temperature	Tsol	Reflow Soldering : 260 $^\circ$ C for 10 sec. Hand Soldering : 350 $^\circ$ C for 3 sec.		

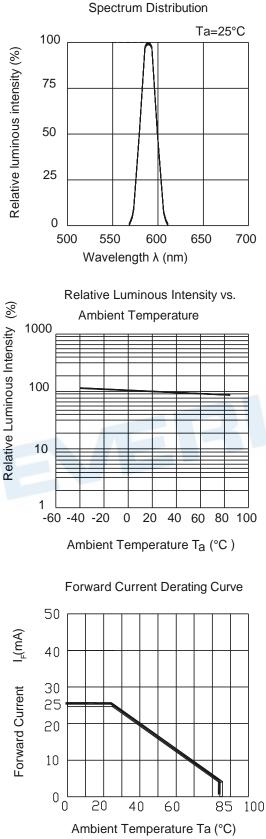
# Electro-Optical Characteristics (Ta=25℃)

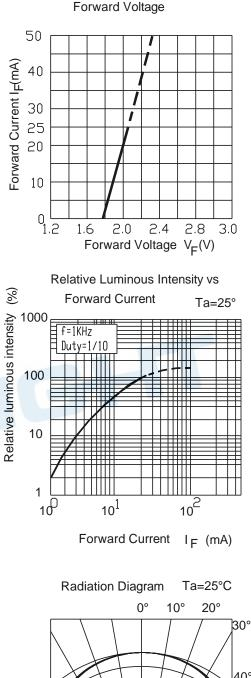
Parameter	Symbol	Min.	Тур.	Max.	Unit	Condition
Luminous Intensity	lv	15.0	36.0		mcd	_
Viewing Angle	<b>20</b> <sub>1/2</sub>		140		deg	_
Peak Wavelength	λρ		591		nm	
Dominant Wavelength	λd		589		nm	<sup>−</sup> I <sub>F</sub> =20mA
Spectrum Radiation Bandwidth	Δλ		15		nm	
Forward Voltage	VF	1.7	2.0	2.4	V	_
Reverse Current	IR			10	μA	V <sub>R</sub> =5V

# Note:

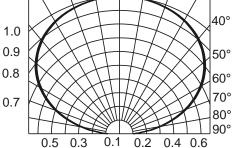
1.Reverse Voltage(VR) Condition is applied to IR test only The device is not designed for reverse operation

# **Typical Electro-Optical Characteristics Curves**





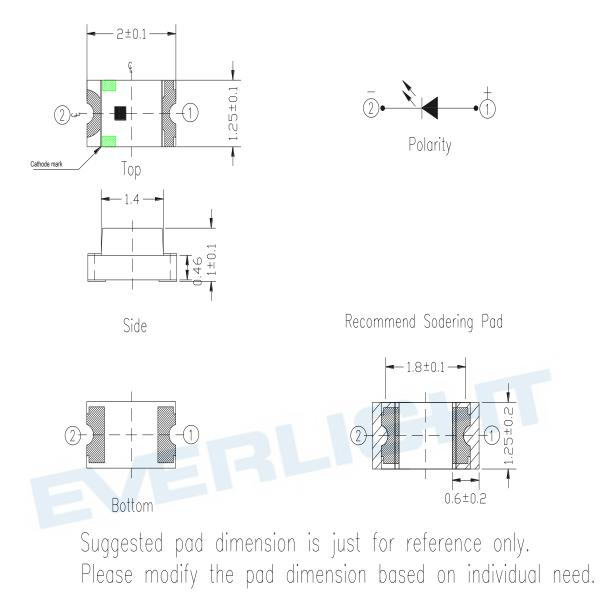
Forward Current vs.



Copyright © 2010, Everlight All Rights Reserved. Release Date : July.2.2021. Issue No: DSE-0025602 Rev.1

EVERLIGHT


# **Package Dimension**



# Note: Tolerances unless mentioned ±0.1mm. Unit = mm

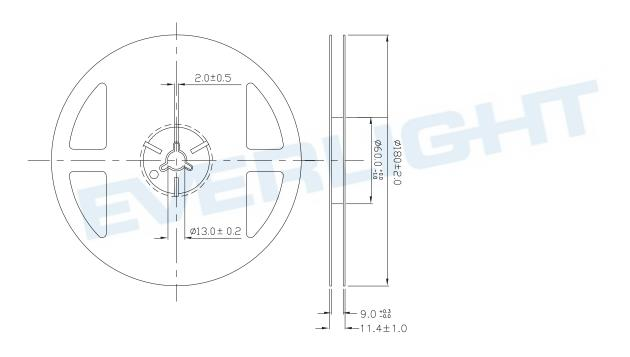
# **EVERLIGHT**

# Moisture Resistant Packing Materials Label Explanation



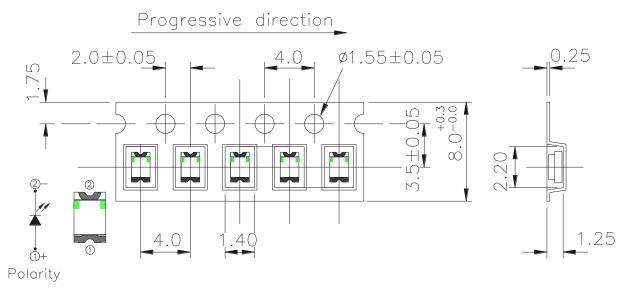
# Reel Dimensions

- CPN: Customer's Product Number
- P/N: Product Number
- QTY: Packing Quantity
- CAT: Luminous Intensity Rank
- HUE: Chromaticity Coordinates & Dom. Wavelength Rank
- REF: Forward Voltage Rank
- LOT No: Lot Number

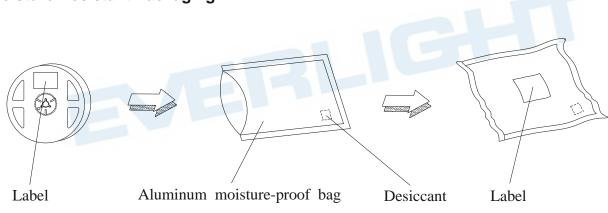


**Note:** The tolerances unless mentioned is  $\pm 0.1$  mm, Unit = mm

# Carrier Tape Dimensions: Loaded quantity 4000 PCS per reel



# **Note:** The tolerances unless mentioned is $\pm 0.1$ mm ,Unit = mm **Moisture Resistant Packaging**



# **Precautions For Use**

1. Over-current-proof

Customer must apply resistors for protection, otherwise slight voltage shift will cause big current change (Burn out will happen).

### 2. Storage

2.1 Do not open moisture proof bag before the products are ready to use.

2.2 After opening the package: The LEDs should be kept at 30  $^\circ\!\mathrm{C}$  or less and 60%RH or less.

2.3 The LEDs should be used within 168 hours (7days) after opening the package .

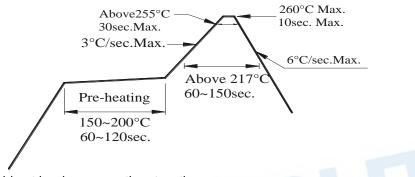
If unused LEDs remain, it should be stored in moisture proof packages.

2.4 If the moisture absorbent material (silica gel) has faded away or the LEDs have exceeded the storage time, baking treatment should be performed using the following conditions.

Baking treatment :  $60\pm5^{\circ}$ C for 24 hours.

3. Soldering Condition

3.1 Pb-free solder temperature profile



3.2 Reflow soldering should not be done more than two times.

3.3 When soldering, do not put stress on the LEDs during heating.

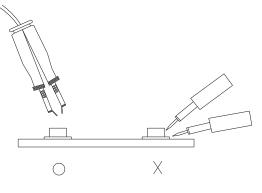
3.4 After soldering, do not warp the circuit board.

### 4.Soldering Iron

Each terminal is to go to the tip of soldering iron temperature less than 350°C for 3 seconds within once in less than the soldering iron capacity 25W. Leave two seconds and more intervals, and do soldering of each terminal. Be careful because the damage of the product is often started at the time of the hand solder.

### 5.Repairing

Repair should not be done after the LEDs have been soldered. When repairing is unavoidable, a double-head soldering iron should be used (as below figure). It should be confirmed beforehand whether the characteristics of the LEDs will or will not be damaged by repairing.





# **Application Restrictions**

High reliability applications such as military/aerospace, automotive safety/security systems, and medical equipment may require different product. If you have any concerns, please contact Everlight before using this product in your application. This specification guarantees the quality and performance of the product as an individual component. Do not use this product beyond the specification described in this document.



# DISCLAIMER

- 1. EVERLIGHT reserves the right(s) on the adjustment of product material mix for the specification.
- 2. The product meets EVERLIGHT published specification for a period of twelve (12) months from date of shipment.
- 3. The graphs shown in this datasheet are representing typical data only and do not show guaranteed values.
- 4. When using this product, please observe the absolute maximum ratings and the instructions for using outlined in these specification sheets. EVERLIGHT assumes no responsibility for any damage resulting from the use of the product which does not comply with the absolute maximum ratings and the instructions included in these specification sheets.
- 5. These specification sheets include materials protected under copyright of EVERLIGHT. Reproduction in any form is prohibited without obtaining EVERLIGHT's prior consent.
- 6. This product is not intended to be used for military, aircraft, automotive, medical, life sustaining or life saving applications or any other application which can result in human injury or death. Please contact authorized Everlight sales agent for special application request.



# **X-ON Electronics**

Largest Supplier of Electrical and Electronic Components

Click to view similar products for Standard LEDs - SMD category:

Click to view products by Everlight manufacturer:

Other Similar products are found below :

LTST-C190KYKT LTST-C19GD2WT LTST-N683GBEW LTW-170ZDC LTW-M140SZS40 LTW-M140ZVS 598-8110-100F 91-21SUBCS400-A6TR7 AAAF5060QBFSEEZGS APT1608QGW EAST2012YA0 99-213/R6C-AR2T1B/2C SML-LX0606SISUGC/A SML-LXR851SIUPGUBC LT1ED53A AM27ZGC03 APFA3010SURKCGKQBDC APHK1608VGCA APT2012QGW LTST-008BGEW LTW-010DCG LTW-020ZDCG LTW-21TS5 LTW-220DS5 LO T67F-V1AB-24-1 598-8330-117F 95-21SURCS530-A3TR10 HSMQ-C177 598-8040-100F 598-8070-100F 598-8140-100F 598-8610-200F SML-LXL1209SYC/ATR CMD91-21VRC/TR7 SML-512PWT86A SMF-2432GYC-TR EASV3015RGYA0 LTST-C190KFKT-5A LTST-C194TBKT-5A CLX6E-FKC-CH1M1D1BB7C3D3 SML-LXL0805USBC-TR SML-LX2835SYSUGCTR LTW-M670ZVS-M5 APA2106ZGC/G CLMXB-FKA-CbcfghjnpACBB79463 VFA1101W-5AY3B2-TR LCB P473-P2R2-3J7L-1-Z HSMR-C197 LW A67C-S2U1-FK0KM0 LW A673-P1S1-FK0PM0