

# **DATASHEET**

# SMD B 18-225A/R6GHW-B01/3T



#### **Features**

- Package in 8mm tape on 7" diameter reel.
- Compatible with automatic placement equipment.
- Compatible with infrared and vapor phase reflow solder process.
- Mono-color type.
- Pb-free.
- The product itself will remain within RoHS compliant version.

### **Description**

- The 18-225A SMD LED is much smaller than lead frame type components, thus enable smaller board size, higher packing density, reduced storage space and finally smaller equipment to be obtained.
- Besides, lightweight makes them ideal for miniature applications. etc.

### **Applications**

- Backlighting in dashboard and switch.
- Telecommunication: indicator and backlighting in telephone and fax.
- Flat backlight for LCD, switch and symbol.
- General use.



### **Device Selection Guide**

Code	Chip Materials	Emitted Color	Resin Color	
R6	AlGalnP	Brilliant Red	M/hita Diffusad	
GH	InGaN	Brilliant Green	<ul> <li>White Diffused</li> </ul>	

Absolute Maximum Ratings (Ta=25°C)

Parameter Parameter	Symbol	Code	Rating	Unit	
Reverse Voltage	V <sub>R</sub>		5	V	
Famurand Current	l <sub>F</sub>	R6	25	m A	
Forward Current		GH	25	− mA	
eak Forward Current	I <sub>FP</sub>	R6	60		
(Duty 1/10 @1KHz)		GH	100	− mA	
Devem Dischartier	Pd	R6	60		
Power Dissipation		GH	95	− mW	
Eleganistic Diedens	ESD <sub>HBM</sub>	R6	2000		
Electrostatic Discharge		GH	150	- V	
Operating Temperature	T <sub>opr</sub>		-40 ~ +85	$^{\circ}$ C	
Storage Temperature	Tstg		-40 ~ +90	$^{\circ}\!$	
Soldering Temperature	Tsol		Reflow Soldering : 260 $^{\circ}\mathbb{C}$ for 10 sec. Hand Soldering : 350 $^{\circ}\mathbb{C}$ for 3 sec.		



**Electro-Optical Characteristics (Ta=25°C)** 

Parameter	Symbol	Code	Min.	Тур.	Max.	Unit	Condition
Luminous Intensity	lv	R6	28.5		72.0	- mcd	
		GH	72.0		180		_
Viewing Angle	2θ <sub>1/2</sub>			130		deg	_
Peak Wavelength	λp	R6		632		– nm	 I <sub>F</sub> =10mA 
reak wavelengin	λр	GH		518			
Dominant Wavelength	λd	R6	615		625	– nm	
		GH	520		535		
Spectrum Radiation Bandwidth	Δλ	R6		20		– nm	
		GH		35			
Forward Voltage	$V_{F}$	R6	1.7	2.0	2.4	- V	
		GH	2.7	3.3	3.7		
Reverse Current	I <sub>R</sub>	R6			10	– μΑ	V <sub>R</sub> =5V
		GH			50		V <sub>R</sub> -5 V

### Note:

1. Tolerance of Luminous Intensity: ±11%

<sup>2.</sup> Tolerance of Dominant Wavelength ±1nm

<sup>3.</sup> Tolerance of Forward Voltage: ±0.10V



### R6

**Bin Range of Luminous Intensity** 

Bin Code	Min.	Max.	Unit	Condition
N	28.5	45.0		L =40m A
Р	45.0	72.0	mcd	I <sub>F</sub> =10mA

### GH

**Bin Range of Luminous Intensity** 

Bin Code	Min.	Max.	Unit	Condition
Q1	72.0	90.0		
Q2	90.0	112		L 40 A
R1	112	140	mcd	I <sub>F</sub> =10mA
R2	140	180		

Bin Range Of Dom. Wavelength

Bin Code	Min.	Max.	Unit	Condition
1	520	525		
2	525	530	nm	I <sub>F</sub> =10mA
3	530	535		

#### Note:

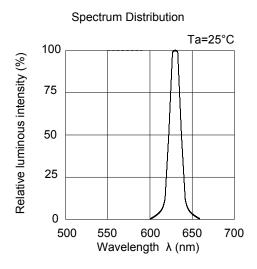
1. Tolerance of Luminous Intensity: ±11%

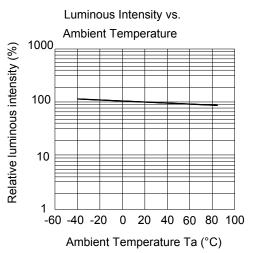
2.Tolerance of Dominant Wavelength ±1nm

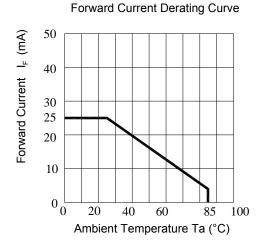


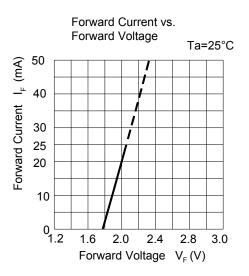
### **Typical Electro-Optical Characteristics Curves**

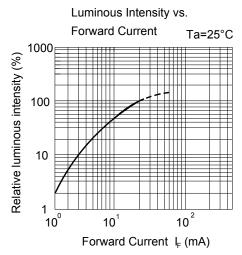
### R6

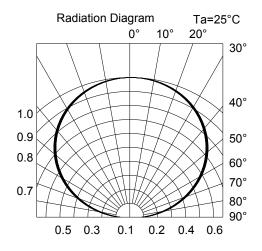








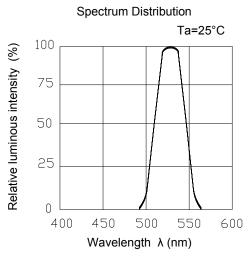


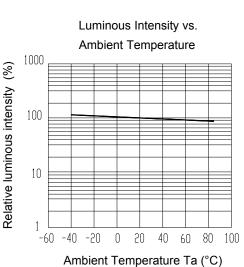


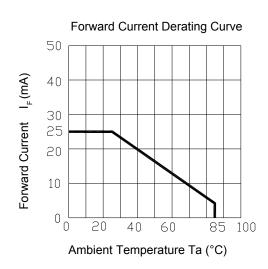


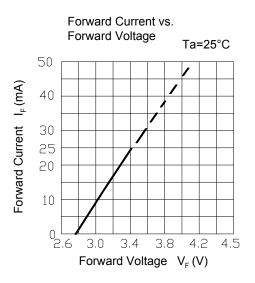
### **Typical Electro-Optical Characteristics Curves**

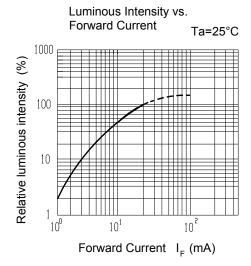
### GH

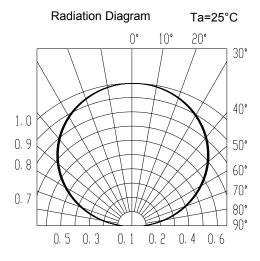






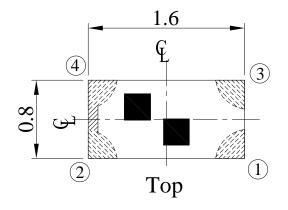


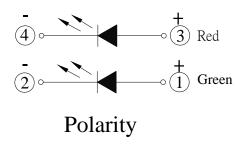


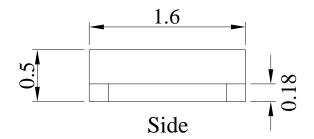


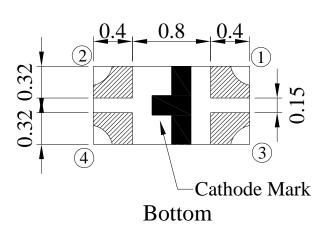


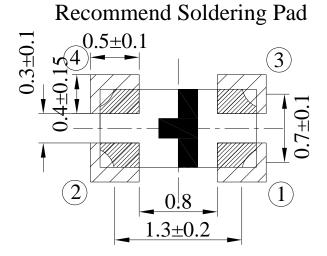
### **Package Dimension**









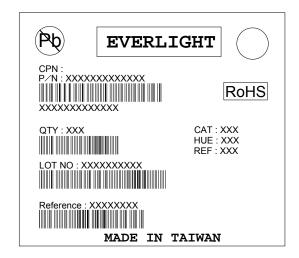


Suggested pad dimension is just for reference only. Please modify the pad dimension based on individual need.

Note: Tolerances unless mentioned ±0.1mm. Unit = mm

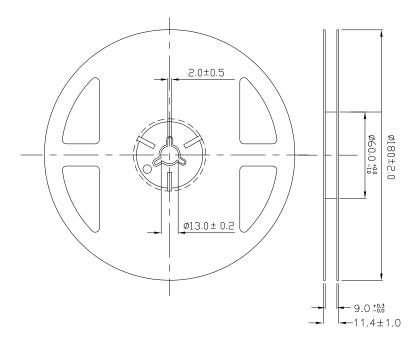


### **Label Explanation**



- CPN: Customer's Product Number
- P/N: Product Number
- · QTY: Packing Quantity
- CAT: Luminous Intensity Rank
- HUE: Chromaticity Coordinates & Dom. Wavelength Rank
- · REF: Forward Voltage Rank
- · LOT No: Lot Number

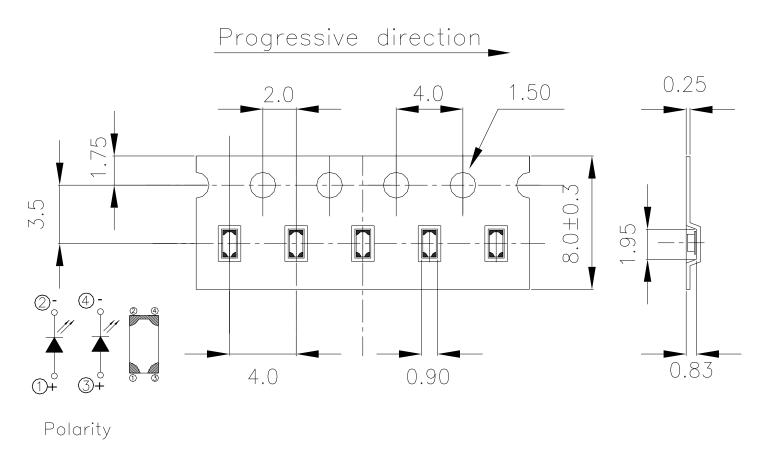
### **Reel Dimensions**



Note: The tolerances unless mentioned is  $\,\pm 0.1 mm$  ,Unit = mm

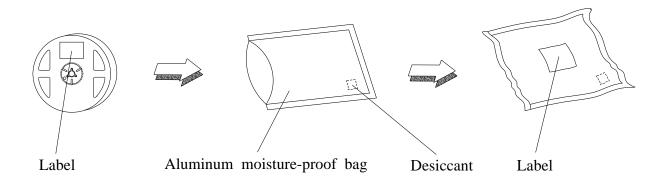


## Carrier Tape Dimensions: Loaded quantity 3000 PCS per reel



Note: The tolerances unless mentioned is  $\pm 0.1$ mm ,Unit = mm

### **Moisture Resistant Packaging**





#### **Precautions For Use**

#### 1. Over-current-proof

Customer must apply resistors for protection, otherwise slight voltage shift will cause big current change ( Burn out will happen ).

#### 2. Storage

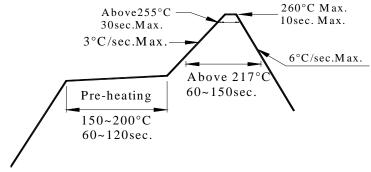
- 2.1 Do not open moisture proof bag before the products are ready to use.
- 2.2 Before opening the package: The LEDs should be kept at 30°C or less and 90%RH or less.

If unused LEDs remain, it should be stored in moisture proof packages.

2.4 If the moisture absorbent material (silica gel) has faded away or the LEDs have exceeded the storage time, baking treatment should be performed using the following conditions. Baking treatment:  $60\pm5^{\circ}$ C for 24 hours.

#### 3. Soldering Condition

3.1 Pb-free solder temperature profile



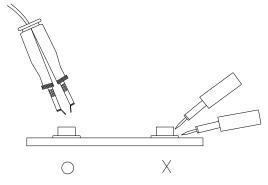
- 3.2 Reflow soldering should not be done more than two times.
- 3.3 When soldering, do not put stress on the LEDs during heating.
- 3.4 After soldering, do not warp the circuit board.

### 4. Soldering Iron

Each terminal is to go to the tip of soldering iron temperature less than  $350^{\circ}$ C for 3 seconds within once in less than the soldering iron capacity 25W. Leave two seconds and more intervals, and do soldering of each terminal. Be careful because the damage of the product is often started at the time of the hand solder.

#### 5.Repairing

Repair should not be done after the LEDs have been soldered. When repairing is unavoidable, a double-head soldering iron should be used (as below figure). It should be confirmed beforehand whether the characteristics of the LEDs will or will not be damaged by repairing.





### **Application Restrictions**

High reliability applications such as military/aerospace, automotive safety/security systems, and medical equipment may require different product. If you have any concerns, please contact Everlight before using this product in your application. This specification guarantees the quality and performance of the product as an individual component. Do not use this product beyond the specification described in this document.

# **X-ON Electronics**

Largest Supplier of Electrical and Electronic Components

Click to view similar products for Standard LEDs - SMD category:

Click to view products by Everlight manufacturer:

Other Similar products are found below:

LTST-C19GD2WT LTST-N683GBEW 597-3006-607F 597-3403-607F LTW-K140SZR40 LTW-M140ZVS 598-8110-100F 598-8170-100F 598-8610-202F 7012X7 AAAF5060QBFSEEZGS 12-22SURSYGC/S530-A3/E2/TR8 1383SURT/S530-A3/TR1(R) APT1608QGW EASV1803BA0 HT-F104TW-5860 SML310BATT86 SML-512VWT86A SML-LX0606SISUGC/A SML-LXL1307SRC-TR SML-LXR851SIUPGUBC LT1ED53A 17-21/G6C-FM1N2B/3T FAT801-S SSL-LXA227IC-TR31A AM27ZGC03 APB3025SGNC APHK1608VGCA APT2012QGW CLMVC-FKA-CA1E1L81BB7C3C3 CLYBA-FKA-CFHHKL9BBB7A363 CMD11504UR LTW-020ZDCG LTW-21TS5 LTW-K140SZR30 HSMY-C177 HT-121UYG-4739 UYGT801-S KVH1C100MF6R 42-21SYGC/S530-E1/TR8 YGFR411-H 597-2311-402F 5973212407NF 597-3302-607F 597-5202-407F 598-8330-117F SAW8WA2A-L35M40-CA SML013WBDW1 SML522BUWT86 SML-LX0402IC-TR