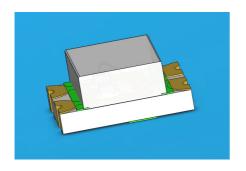


DATASHEET

SMD • B 19-22/R6G6C-A01/2T



Features

- Package in 8mm tape on 7" diameter reel.
- Compatible with automatic placement equipment.
- · Compatible with infrared and vapor phase reflow solder process.
- · Multi-color type.
- Pb-free.
- The product itself will remain within RoHS compliant version.
- · Compliance with EU REACH
- Compliance Halogen Free .(Br <900 ppm ,Cl <900 ppm , Br+Cl < 1500 ppm).

Description

- The 19-22 SMD LED is much smaller than lead frame type components, thus enable smaller board size, higher packing density, reduced storage space and finally smaller equipment to be obtained.
- Besides, lightweight makes them ideal for miniature applications, etc.

Applications

- · Backlighting in dashboard and switch.
- Telecommunication: indicator and backlighting in telephone and fax.
- Flat backlight for LCD, switch and symbol.
- · General use.



Device Selection Guide

Code	Chip Materials	Emitted Color	Resin Color	
R6	AlGaInP	Brilliant Red	Water Olean	
G6	AlGalnP	Brilliant Yellow Green	- Water Clear	

Absolute Maximum Ratings (Ta=25℃)

Absolute Maximum Ratings (Ta=25°C)						
Parameter	Symbol	Code	Rating	Unit		
Reverse Voltage	V_{R}		5	V		
- IO		R6	25			
Forward Current	l _F	G6	25	mA		
eak Forward Current (Duty 1/10 @1KHz)	I _{FP}	R6	60			
		G6	60	mA		
Power Dissipation	Pd	R6	60			
		G6	60	mW		
Electrostatic Discharge	ESD _{HBM}		2000	V		
Operating Temperature	T _{opr}		-40 ~ +85	$^{\circ}\!\mathrm{C}$		
Storage Temperature	Tstg		-40 ~ +90	$^{\circ}\! \mathbb{C}$		
Soldering Temperature	Tsol Reflow Soldering : 260 $^{\circ}{\mathbb C}$ for 1 Hand Soldering : 350 $^{\circ}{\mathbb C}$ for 3 s					



Electro-Optical Characteristics (Ta=25°C)

Parameter	Symbol	Code	Min.	Тур.	Max.	Unit	Condition
Luminous Intensity	lv	R6	45.0		112.0	— mcd	
		G6	45.0		72.0	mod	
Viewing Angle	2θ _{1/2}			130		deg	
Poak Wayalangth	λp	R6		632		— nm	
Peak Wavelength	λр	G6		575		11111	
Dominant Wavelength	λd	R6	617.5		633.5	— nm	I _F =20mA
		G6	567.5		575.5	11111	
Spectrum Radiation Bandwidth	Δλ	R6		20		— nm	
		G6		20			
Forward Voltage	V_{F}	R6	1.7	2.0	2.4	— V	
		G6	1.7	2.0	2.4	•	
Reverse Current	I _R	R6			10	— μΑ	$V_R=5V$
		G6			10	μΛ	v _H –J v

Note:

^{1.} Tolerance of Luminous Intensity: ±11%

^{2.}Tolerance of Dominant Wavelength ±1nm



R6

Bin Range of Luminous Intensity

Bin Code	Min.	Max.	Unit	Condition
P1	45.0	57.0		
P2	57.0	72.0		J 00 A
Q1	72.0	90.0	mcd	$I_F = 20 \text{mA}$
Q2	90.0	112.0		

Bin Range of Dom. Wavelength

Bin Code	Min.	Max.	Unit	Condition
E4	617.50	621.50	_	
E5	621.50	625.50	— mad	I 20m A
E6	625.50	629.50	— mcd —	I _F =20mA
E7	629.50	633.50		

G6

Bin Range of Luminous Intensity

Bin Code	Min.	Max.	Unit	Condition	
P1	45.0	57.0		L 00 × A	
P2	57.0	72.0	mcd	I _F =20mA	

Bin Range of Dom. Wavelength

Bin Code	Min.	Max.	Unit	Condition
C15	567.50	569.50		
C16	569.50	571.50		J. 00m A
C17	571.50	573.50	mcd	I _F =20mA
C18	573.50	575.50		

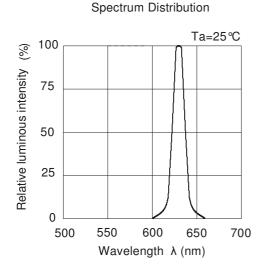
Note:

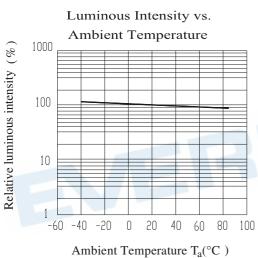
^{1.}Tolerance of Luminous Intensity: ±11%

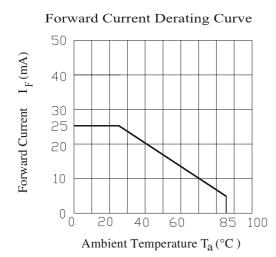
^{2.}Tolerance of Dominant Wavelength ±1nm

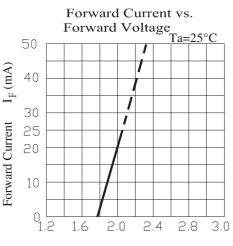


Typical Electro-Optical Characteristics Curves R6

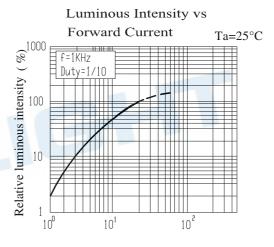




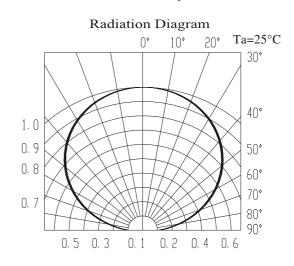




Forward Voltage $V_F(V)$

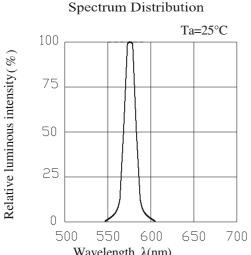


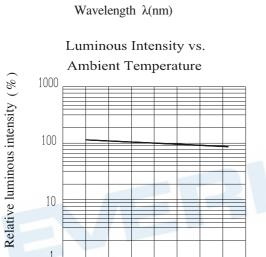
Forward Current I_F (mA)





Typical Electro-Optical Characteristics Curves G6

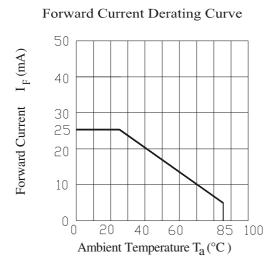


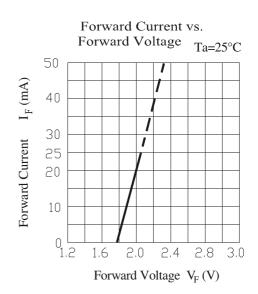


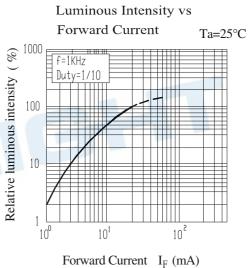
0 20 40 60 80 100

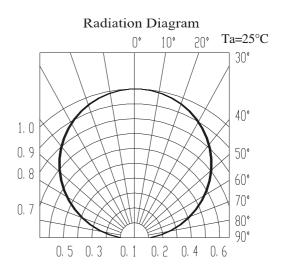
Ambient Temperature T_a(°C)

-40 -20

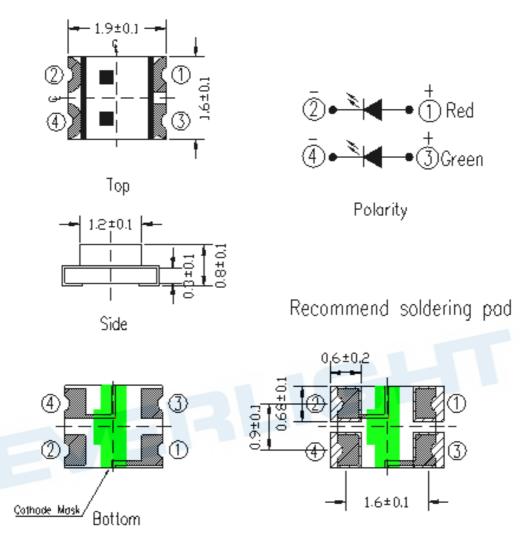








Package Dimension




Suggested pad dimension is just for reference only. Please modify the pad dimension based on individual need.

Note: Tolerances unless mentioned ±0.1mm. Unit = mm

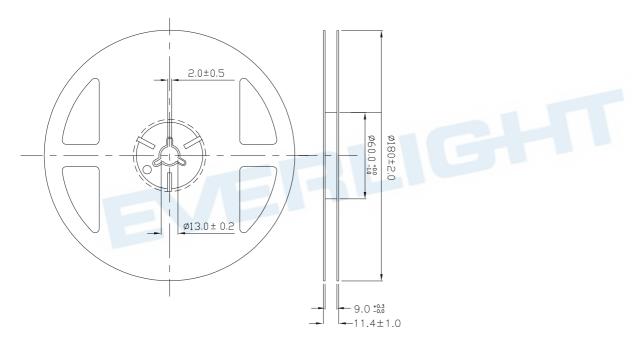


Label Explanation



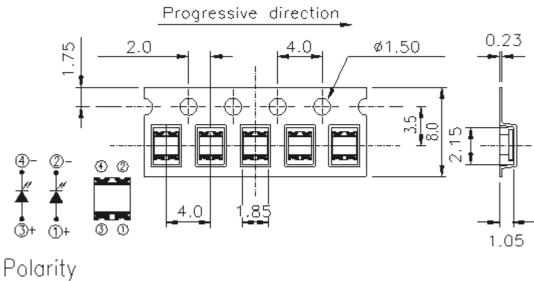
- · CPN: Customer's Product Number
- P/N: Product Number
- · QTY: Packing Quantity
- · CAT: Luminous Intensity Rank
- · HUE: Chromaticity Coordinates & Dom. Wavelength Rank
- REF: Forward Voltage Rank
- · LOT No: Lot Number

Reel Dimensions

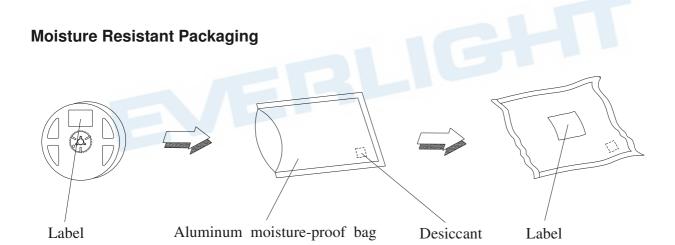


Note: The tolerances unless mentioned is ± 0.1 mm, Unit = mm

Carrier Tape Dimensions: Loaded quantity 2000 PCS per reel



Note: The tolerances unless mentioned is ± 0.1 mm ,Unit = mm





Precautions For Use

1. Over-current-proof

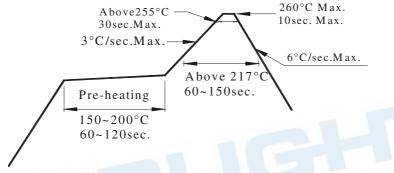
Customer must apply resistors for protection, otherwise slight voltage shift will cause big current change (Burn out will happen).

2. Storage

- 2.1 Do not open moisture proof bag before the products are ready to use.
- 2.2 After opening the package: The LEDs should be kept at 30℃ or less and 60%RH or less.
- 2.3 The LEDs should be used within 168 hours (7days) after opening the package . If unused LEDs remain, it should be stored in moisture proof packages.
- 2.4 If the moisture absorbent material (silica gel) has faded away or the LEDs have exceeded the storage time, baking treatment should be performed using the following conditions. Baking treatment: 60 ± 5 °C for 24 hours.

3. Soldering Condition

3.1 Pb-free solder temperature profile



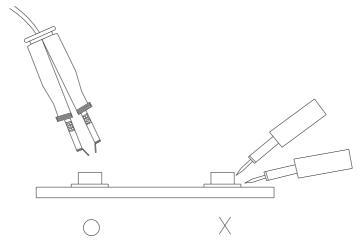
- 3.2 Reflow soldering should not be done more than two times.
- 3.3 When soldering, do not put stress on the LEDs during heating.
- 3.4 After soldering, do not warp the circuit board.

4. Soldering Iron

Each terminal is to go to the tip of soldering iron temperature less than 350° for 3 seconds within once in less than the soldering iron capacity 25W. Leave two seconds and more intervals, and do soldering of each terminal. Be careful because the damage of the product is often started at the time of the hand solder.

5.Repairing

Repair should not be done after the LEDs have been soldered. When repairing is unavoidable, a double-head soldering iron should be used (as below figure). It should be confirmed beforehand whether the characteristics of the LEDs will or will not be damaged by repairing.





Application Restrictions

High reliability applications such as military/aerospace, automotive safety/security systems, and medical equipment may require different product. If you have any concerns, please contact Everlight before using this product in your application. This specification guarantees the quality and performance of the product as an individual component. Do not use this product beyond the specification described in this document.





DISCLAIMER

- 1. EVERLIGHT reserves the right(s) on the adjustment of product material mix for the specification.
- 2. The product meets EVERLIGHT published specification for a period of twelve (12) months from date of shipment.
- 3. The graphs shown in this datasheet are representing typical data only and do not show guaranteed values.
- 4. When using this product, please observe the absolute maximum ratings and the instructions for using outlined in these specification sheets. EVERLIGHT assumes no responsibility for any damage resulting from the use of the product which does not comply with the absolute maximum ratings and the instructions included in these specification sheets.
- 5. These specification sheets include materials protected under copyright of EVERLIGHT. Reproduction in any form is prohibited without obtaining EVERLIGHT's prior consent.
- 6. This product is not intended to be used for military, aircraft, automotive, medical, life sustaining or life saving applications or any other application which can result in human injury or death. Please contact authorized Everlight sales agent for special application request.



X-ON Electronics

Largest Supplier of Electrical and Electronic Components

Click to view similar products for Standard LEDs - SMD category:

Click to view products by Everlight manufacturer:

Other Similar products are found below:

LTST-C19GD2WT LTST-N683GBEW LTW-170ZDC LTW-M140SZS40 598-8110-100F 598-8170-100F 598-8610-202F 67
22VRVGC/TR8 AAAF5060QBFSEEZGS ALMD-LB36-SV002 APT1608QGW 15-21UYC/S530-A3/TR8 EASV1803BA0 LG M67K-H1J2
24-0-2-R18-Z LS A676-P2S1-1 SML-512VWT86A SML-LX0606SISUGC/A SML-LXL1307SRC-TR SML-LXR851SIUPGUBC

LT1ED53A FAT801-S AM27ZGC03 APB3025SGNC APFA3010SURKCGKQBDC APHK1608VGCA APT2012QGW CLX6D-FKB
CN1R1H1BB7D3D3 LTST-008BGEW LTST-C250KGKT LTW-010DCG LTW-020ZDCG LTW-21TS5 LTW-220DS5

JANTXM19500/521-02 UYGT801-S 42-21UYC/S530-A3/TR8 LO T67F-V1AB-24-1 YGFR411-H SML-LX0402IC-TR

CMDA20AYAA7D1S CMDA16AYDR7A1X 339-1SURSYGW/S530-A2 598-8040-100F 598-8070-100F 598-8140-100F 598-8610-200F

EAST2012GA0 SML-LXL1209SYC/ATR EASV3020YGA0 EAST1608RGBA0