DATASHEET

1206 Package Chip Phototransistor PT15-21B /TR8



Features

- Fast response time
- High photo sensitivity
- Small junction capacitance
- Package in 8mm tape on 7" diameter reel
- Pb free
- The product itself will remain within RoHS compliant version.
- Compliance with EU REACH
- Compliance Halogen Free.(Br<900 ppm,Cl<900 ppm,Br+Cl<1500 ppm)

EVERLIGHT

Descriptions

- PT15-21B/TR8 is a phototransistor in miniature SMD package which is molded in a black plastic with flat top view lens.
- The device is spectrally matched to infrared emitting diode.

Applications

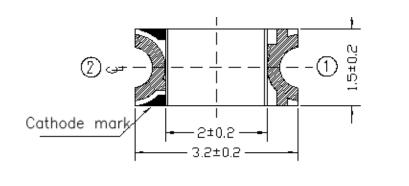
- Miniature switch
- Counters and sorter
- Position sensor
- Infrared applied system

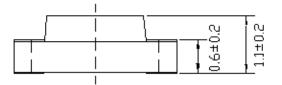
Device Selection Guide

Part Category	Chip Material	Lens Color		
PT	Silicon	Black		

EVERLIGHT

Package Dimensions

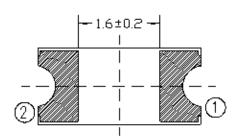


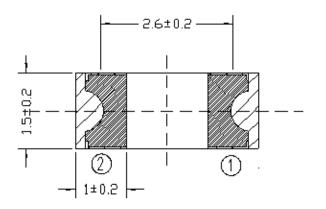






For reflow soldering(propose)+





- Notes: 1.All dimensions are in millimeters
 - 2.Tolerances unless dimensions ±0.1mm
 - 3.Suggested pad dimension is just for reference only Please modify the pad dimension based on individual need

Absolute Maximum Ratings (Ta=25℃)

Parameter	Symbol	Rating	Units
Collector-Emitter Voltage	V _{CEO}	30	V
Emitter-Collector-Voltage	V _{ECO}	5	V
Collector Current	I _C	20	mA
Operating Temperature	T _{opr}	-25 ~ +85	°C
Storage Temperature	T _{stg}	-40 ~ +85	°C
Soldering Temperature *1	T _{sol}	260	°C
Power Dissipation at(or below) 25°C Free Air Temperature	Pc	75	mW

Notes: *1:Soldering time \leq 5 seconds.

Electro-Optical Characteristics (Ta=25°C)

Parameter	Symbol	Condition	Min.	Тур.	Max.	Units
Rang Of Spectral Bandwidth	$\lambda_{0.5}$		730		1100	nm
Wavelength Of Peak Sensitivity	λ_{P}			940		nm
Collector-Emitter Breakdown Voltage	BV _{CEO}	I _C =100µA Ee=0mW/cm²	30			V
Emitter-Collector Breakdown Voltage	BV _{ECO}	I _E =100μA Ee=0mW/cm ²	5			V
Collector-Emitter Saturation Voltage	V _{CE(sat)}	I _C =2mA Ee=1mW/cm ²			0.4	V
Collector Dark Current	I _{CEO}	V _{CE} =20V Ee=0mW/cm ²			100	nA
On State Collector Current	I _{C(ON)}	V _{CE} =5V Ee=1mW/cm ²	0.1	0.3		mA

Typical Electro-Optical Characteristics Curves

Fig.1 Spectral Sensitivity

Fig.2 Collector Current vs Irradiance

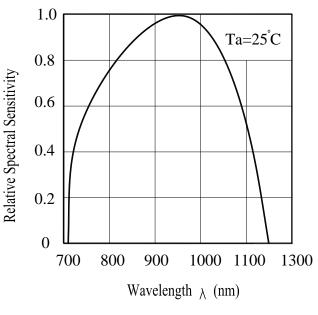
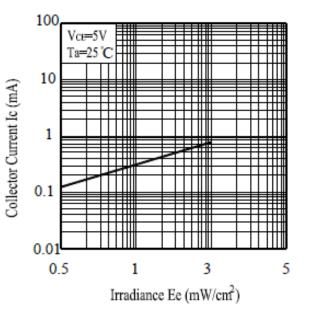
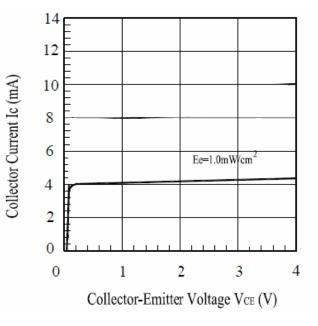


Fig.3 Collector Current vs. Collector-Emitter Voltage





4

www.everlight.com

EVERLIGHT

Precautions For Use

1. Over-current-proof

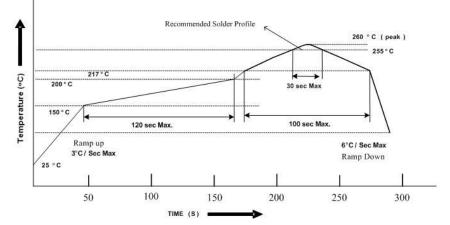
Customer must apply resistors for protection, otherwise slight voltage shift will cause big

current change (Burn out will happen).

- 2. Storage
 - 2.1 Do not open moisture proof bag before the products are ready to use.
 - 2.2 Before opening the package, the Phototransistor should be kept at 10° C ~ 30° C and 90%RH or less.
 - 2.3 The Phototransistor suggested be used within one year.
 - 2.4 After opening the package, the devices must be stored at 10°C~30°C and ≤ 60%RH, and used within 168 hours (floor life). If unused Phototransistor remain, it should be stored in moisture proof packages.
 - 2.5 If the moisture absorbent material (desiccant material) has faded or unopened bag haexceeded the shelf life or devices (out of bag) have exceeded the floor life, baking treatment is required.
 - 2.6 If baking is required, refer to IPC/JEDEC J-STD-033 for bake procedure or recommend the following conditions:

96 hours at 60°C ± 5°C and < 5 % RH (reeled/tubed/loose units)

- 3. Soldering Condition
 - 3.1 Pb-free solder temperature profile



- 3.2 Reflow soldering should not be done more than two times.
- 3.3 When soldering, do not put stress on the Phototransistor during heating.
- 3.4 After soldering, do not warp the circuit board.

Data Sheet 1206 Package Chip Phototransistor PT15-21B /TR8

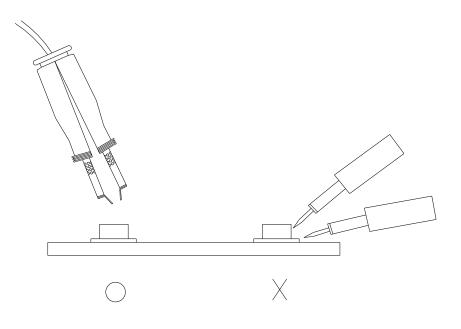
EVERLIGHT

4.Soldering Iron

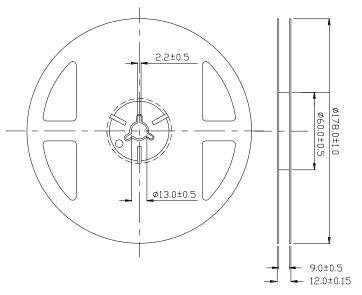
Each terminal is to go to the tip of soldering iron temperature less than 350° C for 3 seconds within once in less than the soldering iron capacity 25W. Leave two seconds and more intervals, and do soldering of each terminal. Be careful because the damage of the product is often started at the time of the hand solder.

5.Repairing

Repair should not be done after the Phototransistor have been soldered. When repairing is unavoidable, a double-head soldering iron should be used (as below figure). It should be confirmed beforehand whether the characteristics of the Phototransistor will or will not be damaged by repairing.

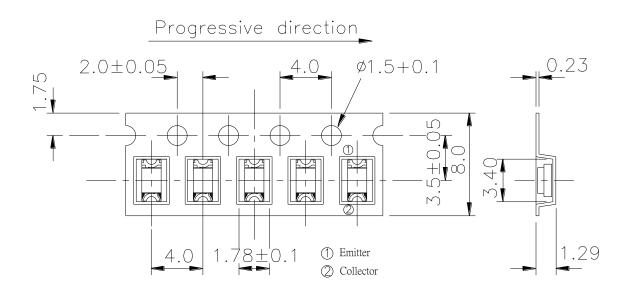


Package Dimensions



Note: The tolerances unless mentioned are ±0.1, unit: mm.


Carrier Taping Dimensions: Loaded Quantity 2000PCS/Reel



Note: The tolerances unless mentioned is ±0.1mm, Unit: mm

EVERLIGHT

Label Form Specification



CPN: Customer's Production Number P/N : Production Number QTY: Packing Quantity CAT: Ranks HUE: Peak Wavelength REF: Reference LOT No: Lot Number MSL-X: MSL Level Made In: Manufacture place

DISCLAIMER

- 1. EVERLIGHT reserves the right(s) on the adjustment of product material mix for the specification.
- 2. The product meets EVERLIGHT published specification for a period of twelve (12) months from date of shipment.
- 3. The graphs shown in this datasheet are representing typical data only and do not show guaranteed values.
- 4. When using this product, please observe the absolute maximum ratings and the instructions for using outlined in these specification sheets. EVERLIGHT assumes no responsibility for any damage resulting from the use of the product which does not comply with the absolute maximum ratings and the instructions included in these specification sheets.
- 5. These specification sheets include materials protected under copyright of EVERLIGHT. Reproduction in any form is prohibited without obtaining EVERLIGHT's prior consent.
- 6. This product is not intended to be used for military, aircraft, automotive, medical, life sustaining or life saving applications or any other application which can result in human injury or death. Please contact authorized Everlight sales agent for special application request.

EVERLIGHT ELECTRONICS CO., LTD. Office: No. 6-8, Zhonghua Rd., Shulin Dist., New Taipei City 23860, Taiwan Tel: 886-2-2685-6688 Fax: 886-2685-2699 , 6897 http://www.everlight.com

X-ON Electronics

Largest Supplier of Electrical and Electronic Components

Click to view similar products for Phototransistors category:

Click to view products by Everlight manufacturer:

Other Similar products are found below :

LTR-5576D PT17-21B/L41/TR8 PT908-7B-F QSD123A4R0 ASDL-6620-C22 OED-ST-8LR2 OED-STR44B90-TR SD5410-109 PT15-21B-TR8 PT-IC-AC-3528-520 PT-IC-BC-3528-550 MHT153PTBT MHS153PTBT PT26-21C/TR8 PT5529B/L2/H2-F PT91-21C/TR10 BP 103-3/4 BPX 38-3 BPY 62 KPS-3227SP1C L-53P3BT L-53P3C L-93DP3BT L-93DP3C LL-503PTC2E-1AD LL-S150PTC-1A LL-S150PTD-1A SFH 320 SFH 320-3 SFH 320 FA OP508FA TEMT1030 LTR-301 PGM5516 PGM5516-MP PGM5526-MP PGM5549 PGM5637D VTT7125H VEMT4700F-GS08 PT19-21B/L41/TR8 KP-2012P3C TEKT5400S SD1410-128L SFH 313 FA-3/4 SFH 313 FA-2/3 SFH 320-4-Z SFH 309 FA-5/6 PT4800FE000F SFH 309-5/6