Finisar

Product Specification 8Gbps 850nm VCSEL, LC TOSA Package HFE7192-6x1

PRODUCT FEATURES

- High performance VCSEL
- Low electrical parasitic TO package with flexible interface
- Data rates from DC to 8.5Gbps
- Complete isolation between the VCSEL, Monitor Photodiode and Case
- Mechanically compatible with all SFF, SFP and SFP+ MSA

• Optional Flex Circuit



The HFE7192-6x1 uses a high-performance Vertical Cavity Surface Emitting Laser (VCSEL) designed to meet performance requirements for 1/2/4/8 Gbps data communication over multimode optical fiber for the ANSI X2.T11 Fibre Channel protocols. The optical assembly is designed to interface either 50mm

or 62.5mm multimode fiber and ensure launch conditioning requirements compatibility with enhanced bandwidth fiber as specified by TIA 455-203.

The HFE7192-6x1 incorporates a power monitoring photodiode that can

be used for temperature compensation, average power control, and for compliance with Class 1 eye safety limits.

Part Number	Description
HFE7192-661	Differentially Driven, attenuated, LC TOSA, with 50Ω flex
HFE7192-681	Differentially Driven, attenuated, SC TOSA

PRODUCT SELECTION

I. Absolute Maximum Ratings

Parameter	Rating		
Storage Temperature	-40 to +85°C		
Case Operating Temperature	-20 to +85°C		
Lead Solder Temperature	260°C, 10 sec.		
Reverse Power Supply Voltage	5V		
Max continuous forward current	12mA		
ESD Exposure (Human Body Model)	150V ¹		

	INVISIBLE LASER RADIATION
	DO NOT VIEW DIRECTLY WITH
	OPTICAL INSTRUMENTS
	10mW at 820 - 860nm
	CLASS 1M LASER PRODUCT
	COMPLIES WITH IEC/EN 60825-1
	Ed1.2:2001
	COMPLIES WITH 21 CFR 1040.10
	AND 1040-10.11 EXCEPT FOR
	DEVIATION PURSUANT TO
	LASER NOTICE NO.50
	DATED 26 JULY 2001
A	dvanced Optical Components
	600 Millennium Drive,
	Allen, TX 75013
	LASER RADIATION
	AVOID EXPOSURE TO BEAM
	CLASS 1M LASER PRODUCT

Notice

Stresses greater than those listed under "Absolute Maximum Ratings" may cause permanent damage to the device. This is a stress rating only and functional operation of the device at these or any other conditions above those indicated in the operations section for extended periods of time may affect reliability.

Notice

The inherent design of this component causes it to be sensitive to electrostatic discharge (ESD). To prevent ESD-induced damage and/or degradation to equipment, take normal ESD precautions when handling this product

VCSEL Parameters	Test Condition	Symbol	Min.	Typ.	Max.	Units	Notes
Fiber coupled optical power	$I_F = 6.7 \text{mA peak}$	P _{OC}	360	470		μW	
Coupling Efficiency	50/125µm fiber	PO_PCT	65			%	1
Threshold Current		I _{TH}		1	1.5	mA	
Threshold Current Temperature		ΔI_{TH}			1.5	mA	2
Variation	T 0 4 7090		0.0(5	0.075	0.105	XX7/A	2
Slope Efficiency	$T_A=0$ to 70°C	η	0.065	0.075	0.105	mW/mA	3
Slope Efficiency Temperature Variation	P _{OC} =0.47mW	$\Delta \eta / \Delta T$		-0.4		%/°C	
Peak Wavelength	$T_A=0$ to 70°C	$\lambda_{\rm P}$	840		860	nm	
$\lambda_{\rm P}$ Temperature Variation	I _F =6.7mA	$\Delta \lambda_{\rm P} / \Delta T$		0.06		nm/°C	
RMS Spectral Bandwidth	$T_A=0$ to 70°C	Δλ			0.4	nm	
Laser Forward Voltage	I _F =6.7mA	V _F	1.5	1.8	2.2	V	
Laser Reverse Voltage	I _F =6.7mA	V _R	5	10		V	
Rise/Fall Time	$I_R = 10 \mu A$	T _R T _F			50 50	ps	4
Relative Intensity Noise	Bias above threshold 20%-80%	RIN ₁₂			-128	dB/Hz	5
Series Resistance	I _F =6.7mA	R	35	50	75	Ohms	
Series Resistance Temperature Variation	I _F =6.7mA	$\Delta R/\Delta T$		-0.2		%/°C	
Total Capacitance	$I_{\rm F}$ =6.7mA	C _T			0.5	pF	6
Encircled Flux Diameter	I _F =6.7mA	EF					7
Photodiode Parameters	Test Condition	Symbol	Min.	Тур.	Max.	Units	Notes
Monitor Current	P _{OC} =0.47mW, VR=3V	I _{PD}	100	250	500	μA	
Monitor Current Temperature Variation	$P_{OC}=0.47 \text{mW}$ T _A =0 to 70°C	$\Delta I_{PD} / \Delta T$		0.0		%/°C	
Tracking Ratio Variation (Open Bore)	P_{OB} =-2.5dBm T_A =0 to 70°C	ΔTR	-0.5		+0.5	dB	
Dark Current	$P_{OC}=0$ mW, $V_{R}=3$ V	I _{DARK}			20	nA	
PD Reverse Voltage	P _{OC} =0mW, I _R =10uA	BVR _{PD}	30	115		V	8
PD Capacitance	$V_R = 0V$, Freq=1MHz $V_R = 3V$, Freq=1MHz	C _{PD}		75 40	100 55	pF	

II. Electro-Optical Characteristics (T_A =25C, unless otherwise stated)

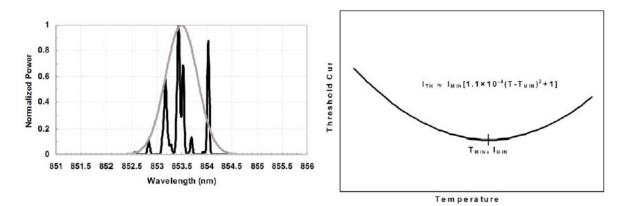
Notes:

- 1. PO_PCT is defined as the ratio of the coupled power into a 50/125 micron fiber to the total power output from the optical front end as measured on a large area detector.
- 2. Operation outside of the specified range may result in the threshold current exceeding the maximums defined in the electro-optical characteristics table. DITH is the maximum deviation from the 25°C value.
- 3. Slope efficiency is defined as $\Delta PO/\Delta IF$ at a total power output of 0.6mW. Slope efficiency is intentionally lowered to the value shown by attenuation.
- 4. Rise and fall times are sensitive to drive electronics. Rise and fall times are measured 20%-80% using a 1GHz square wave AC coupled to the VCSEL using a bias-T. The DC current is adjusted to achieve a minimum OMA of -4dBm. Corrections are made for finite detector bandwidth.
- 5. RIN12 is measured using the OMA technique with 12dB return.
- 6. Total capacitance is measured with the VCSEL forward biased using a Network analyzer at 1GHz.
- 7. Encircled flux is measured per TIA-455-203.
- 8. To prevent VCSEL damage, short the VCSEL anode and cathode during BVR testing

III. Typical Performance Curves

RMS Spectral Width is defined and measured using TIA-455-127

Threshold Current vs. Temperature: Threshold current varies parabolically with temperature; thus it can be nearly constant for a limited temperature range.



IV. Environmental Specifications

Parameter	Symbol	Min	Тур	Max	Units	Ref.
Case Operating Temperature	T _{op}	-20		85	°C	
Storage Temperature	T _{sto}	-40		85	°C	

V. Regulatory Compliance

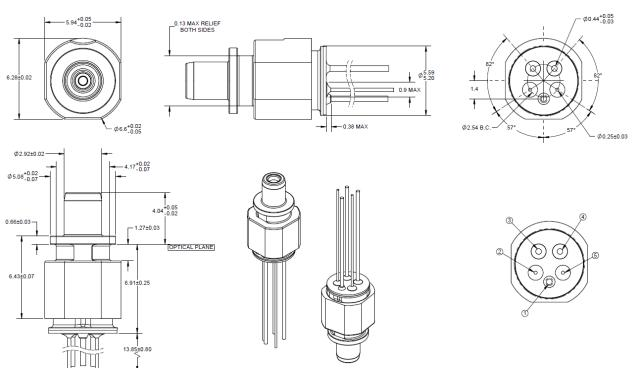
Feature	Agency	Standard	Certificate Number
Laser Eye Safety	FDA/CDRH	CDRH 21 CFR 1040 and Laser Notice 50	9521487

Copies of the referenced certificates are available at Finisar Corporation upon request.

VI. Mechanical Specifications

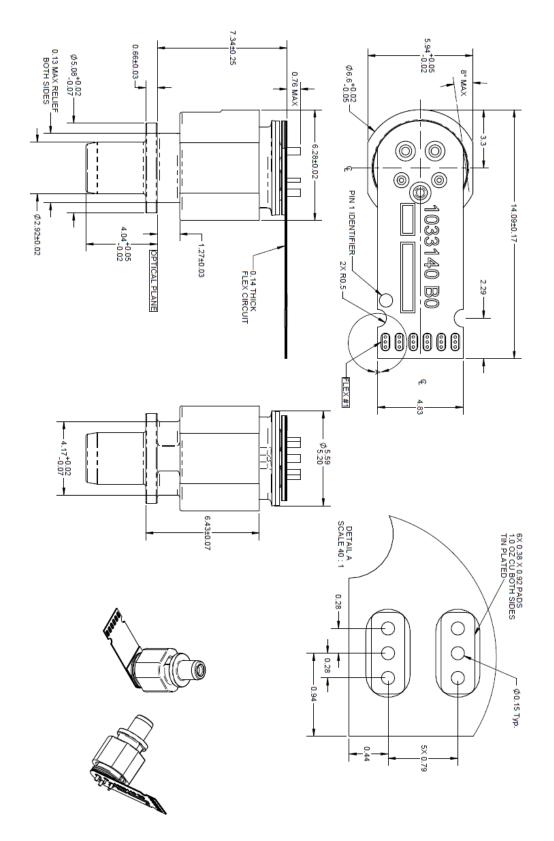
PIN	Description				
	HFE7192-681	HFE7192-661			
1	Case	PDK			
2	LDK	GND			
3	MPK	LDA			
4	MPA	LDK			
5	LDA	GND			
6		PDA			

(Dimensions are in mm)



LC TOSA

All dimensions in mm



VII. Revision History

Revision	Date	Description		
B00	10/6/2014	Changed to Finisar format		

/

VIII. For More Information

Finisar Corporation 1389 Moffett Park Drive Sunnyvale, CA 94089-1133 Tel. 1-408-548-1000 Fax 1-408-541-6138 sales@finisar.com www.finisar.com

X-ON Electronics

Largest Supplier of Electrical and Electronic Components

Click to view similar products for Laser Diodes category:

Click to view products by Finisar manufacturer:

Other Similar products are found below :

PLT5 520EA P PLT3 520D 905D1S03UA 905D1S09UA 905D1S3J03UA 905D1S3J09UA ADL-63054SL ADL-63301TL ADL-63V0ANP ADL-65074TA4 ADL-65074TL-1 ADL-65075SL ADL-65075TA4 ADL-65104TA4 ADL-65104TL ADL-66201TA4 ADL-66505TL ADL-66801TL ADL-78101TL ADL-83Z01TL ADL-83Z51TL ADL-85051TL ADL-85301TL ADL-85501TL PLT3 450C LCU632051A LCU670561A HFE4081-321 OPV315YBT PLT5 450B ADL-63054TL ADL-63153TL ADL-65103TL ADL-66201TL PLT5 510 LCU66A051A SPL LL90_3 ADL-65075TL DFB-1310-10LR-LCA FP-1310-4I-LCB HFE4192-582 FP-1310-5I-50SMF-FCAPC PL 450B PL 520_B1 PLPT5 450KA PLPT5 447KA PLPT9 450LA_E PLPVQ 940A PLT5 488 PL 520_B1_2