### FRACTUSANTENNAS

#### DATASHEET

## Dual-band Reach Xtend<sup>™</sup> (NN01-003)

#### WLAN (2.4 - 2.5 GHz and 4.9 - 5.875 GHz

Fractus Antennas specializes in enabling effective mobile communications. Using Fractus technology, we design and manufacture optimized antennas to make your wireless devices more competitive. Our mission is to help our clients develop innovative products and accelerate their time to market through our expertise in antenna design, testing and manufacturing.


The Dual-band Reach Xtend<sup>TM</sup> 802.11 a/b/g/n WLAN Chip Antenna is engineered specifically for Cardbus32 devices operating at 2.4 GHz and 5 GHz.

Dual-band Reach Xtend<sup>™</sup> lets you achieve high performance at a low cost. Dual-band Reach Xtend<sup>™</sup> antenna is built on glass epoxy substrate. Taking advantage of both spatial and polarization diversity, it will increase the reliability of your device's data rate. This combined with high isolation, makes it ideal for use within indoor (highly scattered) environments while navigating through inconsistent hotspot infrastructures.

#### **Product Benefits**

- High efficiency
   Increases your device range, signal quality and
   lengthens battery life.
- Omnidirectional pattern Optimizes device usage due to a uniform radiation pattern.
- Multiband behavior Includes both ISM bands in a single structure.
- Worldwide functionality Enables devices to work in all WLAN systems: Europe /US/Asia.
- Small form factor Integrates into space limited areas easily and efficiently.

### **10.0 mm x 10.0 mm x 0.9 mm** (image larger than real size)



PAT US 7,148,850, US 7,202,822

### FRACTUSANTENNAS


# Dual-band Reach Xtend<sup>™</sup> (NN01-003)

### WLAN (2.4 – 2.5 GHz and 4.9 – 5.875 GHz

Technical Features	802.11 b/g	802.11a
Frequency Range	2.4 – 2.5 GHz	4.9 – 5.875 GHz
Peak Gain	3.9 dBi	6.0 dBi
VSWR	< 2:1	< 2:1
Average Efficiency	75.0 %	74.6 %
Isolation	> 12.0 dB	> 16.0 dB
Polarization	Linear	
Radiation Pattern	Omnidirectional	
Weight (approx.)	0.2 g	
Temperature	-40 to +125 °C	
Impedance	50 Ω	
Dimensions (L x W x H)	10.0 mm x 10.0 mm x 0.9 mm	

Measures from the evaluation board (105.0 mm x 47.5 mm x 1.0 mm)

Antenna design optimized for several PCB configurations. It can be used in diversity solutions (e.g. Cardbus 32 PCB).



### • Flexible design

Several standard PCB configurations (clearances, locations & tolerances) are available providing robust performance.

## Cross polarization

Improves signal reception within indoor (highly scattered) environments, thus increasing the reliability of the communication link.

### • Easy-to-use

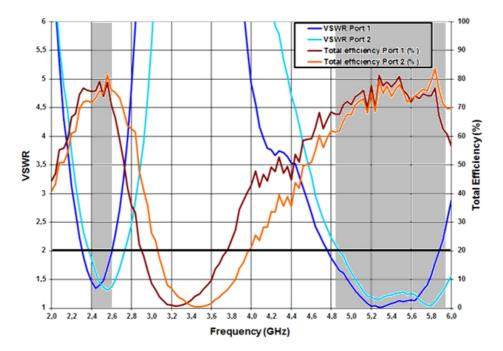
Takes into account standard plastic housing used in Cardbus32 devices.

## FRACTUSANTENNAS

## Dual-band Reach Xtend<sup>™</sup> (NN01-003)

WLAN (2.4 - 2.5 GHz and 4.9 - 5.875 GHz

### VSWR and Total Efficiency (%) vs. Frequency (GHz)



See pictures of the evaluation boards and graphs of the specs in the User Manual.

For additional information, please visit www.fractusantennas.com or contact info@fractusantennas.com.

If you need assistance to design your matching network, please contact <u>support@fractusantennas.com</u>, or try our free-of-charge<sup>1</sup> **NN Wireless Fast-Track** design service, you will get your chip antenna design including a custom matching network for your device in 24h<sup>1</sup>. Other related to NN's range of R&D services is available at: <u>https://www.fractusantennas.com/rdservices/</u>

<sup>&</sup>lt;sup>1</sup> See terms and conditions for a free NN Wireless Fast-Track service in 24h at: <u>https://www.fractusantennas.com/fast-track-project/</u>



# **X-ON Electronics**

Largest Supplier of Electrical and Electronic Components

Click to view similar products for Antennas category:

Click to view products by Fractus Antennas manufacturer:

Other Similar products are found below :

 GAN30084EU
 930-033-R
 GW17.07.0250E
 1513563-1
 EXE902SM
 APAMPG-117
 MAF94383
 W3908B0100
 W6102B0100
 YE572113 

 30RSMM
 108-00014-50
 66089-2406
 A09-F8NF-M
 A09-F5NF-M
 RGFRA1903041A1T
 W3593B0100
 W3921B0100
 SIMNA-868
 SIMNA 

 915
 SIMNA-433
 W1044
 W1049B090
 WTL2449CQ1-FRSMM
 CPL9C
 EXB148BN
 0600-00060
 TRA9020S3PBN-001
 GD5W-28P-NF

 MA9-7N
 GD53-25
 GD5W-21P-NF
 EXB144SM
 C37
 MAF94051
 GD35-17P-NF
 P1744
 MA9-5N
 EXD420PL
 B1322NR
 QWFTB120

 MAF94271
 MAF94300
 GPSMB301
 FG4403
 AO-AGSM-OM54
 5200232
 MIKROE-2349
 WCM.01.0111
 MIKROE-2393
 MIKROE-2352