790-024P Crimp Terminated Cable Receptacle Connector, Pin Contacts How To Order



790-024P Cable Receptacles PIN CONTACTS WITH CRIMP TERMINATION



Rugged, lightweight 790-024P connectors feature machined aluminum shells, fluorosilicone face seals and wire grommets for environmental protection. Contacts are rear-release snap-in crimp type. Connectors are supplied with crimp contacts packaged separately. Size #23 signal pins accept up to #22 AWG wire. Size #16 contacts accept #16-18 AWG wire. Size #12 contacts accept #12-14 AWG wire. Size 12 and 16 cavities also accept coaxial contacts purchased separately. Connector shell features a groove for attachment of a low-profile EMI backshell adapter 799-015, ordered separately.

HOW TO ORDER											
Sample Part Number											
790-024P	C-13	M	P								
Base Part Number	Shell Size - Insert Arrangements	Shell Finish	Hardware Option								
790-024P Cable Receptacle with Pin Contacts	See Table 1 for Available Insert Arrangements. To order a connector without size #16 or #12 power pins, substitute "W" instead of "P" in the insert arrangement. Example: 36P2 is supplied with 2 power pins. 36W2 is supplied less the power pins. See Section B for coaxial contacts purchased separately.	M Electroless Nickel general purpose applications MT Nickel-PTFE 1000 Hour Grey™ maximum corrosion protection and durability (non-reflective grey) ZNU Zinc-Nickel with Black Chromate tactical applications (non-reflective black) Additional shell finishes are listed on page C-9.	N Thru-Hole No Hardware L Low-Profile Captivated Jackscrew, Hex Head Screwlock, Hex Head	Female Jackpost K Slot-Head Extended Jackscrew T Slot-Head Extended Captivated Screwlock							

SPECIFICATIONS							
Current Rating	#23 5 AMPS, #16 13 A., #12 23 A.						
Dielectric Withstanding Voltage	#23 500 VAC RMS, #12 and #16 1800 VAC RMS						
Insulation Resistance	5000 megohms minimum						
Operating Temperature	-65° C. to +150° C.						
Shock	300 g.						
Vibration	37 g.						

MATERIALS AND FINISHES								
Shell	Aluminum alloy							
Contacts	Copper alloy, 50 microinches gold plated							
Insulators	Liquid crystal polymer (LCP)							
Retention Clips	Beryllium copper alloy							
Interfacial Seal, Grommet	Flourosilicone rubber							
Hardware	300 series stainless steel							

Dimensions in Inches (millimeters) are subject to change without notice.

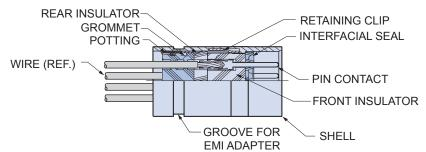
© 2011 Glenair, Inc. U.S. CAGE Code 06324 Printed in U.S.A.



790-024P **Crimp Terminated Cable Receptacle Connector, Pin Contacts How To Order**

Table I Contact Arrangements **Contact Quantity** Layout #23 #16 #12 **Face View A-5** 5 ••• 2 **B-2P2** (00) B-9 ••••• 9 C-13 13 ****** D-15 15 **D-3P3** 3 (000) **D-7P2** 2 (0000) E-11P2 9 2 (0.....0) E-19 19 •••••• E-7P3 4 3 (0000) F-15P2 (O.....O) 13 2 F-23 23 ····· F-5P5 5 (00000)G-33 33 H-10P4 6 $\oplus \oplus \begin{picture}(20,0) \put(0,0){\line(1,0){10}} \put$ H-29P7 22 7 H-36P2 34 2 H-54P2 2 52 H-5P5 $\oplus \oplus \oplus \oplus \oplus$ 5 H-66 66 (00 ***** 00) J-17P4 13 4 J-25P2 2 23 J-33 33 **J-7P7** 7 (0000000) K-27P4 23 4 00 *********** 00 2 K-35P2 33 0 ******** K-43 43 K-9P9 9 000000000 L-6P6 6 $\oplus \oplus \oplus \oplus \oplus \oplus$ L-78 78 M-102

CROSS-SECTIONAL VIEW OF 790-024P







No Mating Hardware

Connector is supplied with thru-holes. Shell sizes H and L are .148" (3.76) diameter, other shell sizes are .092" (2.34) diameter. Accepts standard Micro-D M83513 hardware.

155 (3.94)`MAX

Hex Head Jackscrews

Connector is supplied with stainless steel non-removable low profile jackscrews. Shell sizes H and L have #4-40 UNC thread, other sizes have #2-56 thread.



P

Jackposts

Connector is supplied with removable

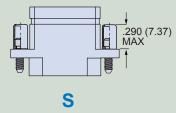
jackposts. Shell sizes H and L have #4-40

UNC thread, other sizes have #2-56 thread.

.190 (4.83) MAX

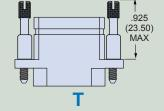
Extended Jackscrews

Connector is supplied with stainless steel slot head non-removable jackscrews. Shell sizes H and L have #4-40 UNC thread, other sizes have #2-56 thread.



Hex Head Screwlocks

Connector is supplied with stainless steel non-removable low profile screwlocks. Shell sizes H and L have #4-40 UNC thread, other sizes have #2-56 thread. Screwlocks allow the connector to be mated before the screws are fastened.



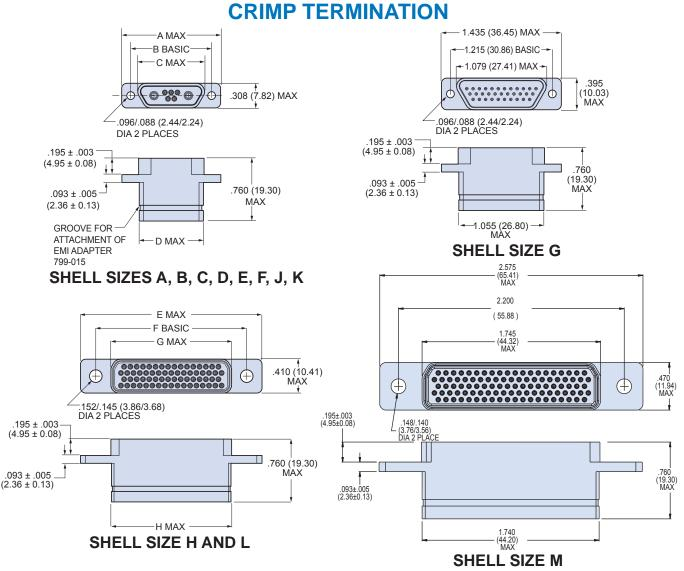
Extended Screwlocks

Connector is supplied with stainless steel non-removable slot head screwlocks. Shell sizes H and L have #4-40 UNC thread, other sizes have #2-56 thread. Screwlocks allow the connector to be mated before the screws are fastened.

Dimensions in Inches (millimeters) are subject to change without notice.

© 2011 Glenair, Inc. U.S. CAGE Code 06324 Printed in U.S.A.

790-024P Cable Receptacle Dimensions



790-024P DIMENSIONS																
Shell	II A Max.		B Basic		C Max.		D N	D Max. E I		Max. F		asic	G Max.		H Max.	
Size	ln.	mm.	In .	mm.	ln.	mm.	ln.	mm.	ln.	mm.	ln.	mm.	ln.	mm.	In.	mm.
Α	.785	19.94	.565	14.35	.400	10.16	.390	9.91	_	_	_	_	_	_	_	_
В	.935	23.75	.715	18.16	.551	14.00	.540	13.72	_	_	_	_	_	_	_	_
С	1.085	27.65	.865	21.97	.701	17.81	.690	17.53	_	_	_	_	_	_	_	_
D	1.185	30.10	.965	24.51	.801	20.35	.790	20.07	_	_	_	_	_	_	_	_
E	1.335	33.91	1.115	28.32	.951	24.16	.940	23.88	_	_	_	_	_	_	_	_
F	1.485	37.72	1.265	32.13	1.101	27.96	1.090	27.69	_	_	_	_	_	_	_	_
Н	_	_	_	_	_	_	_	_	2.175	55.25	1.800	45.72	1.450	36.83	1.440	36.58
J	1.845	46.86	1.615	41.02	1.460	37.08	1.450	36.83	_	_	_	_	_	_	_	_
K	2.240	56.90	2.015	51.18	1.860	47.24	1.840	46.74	_	_	_	_	_	_	_	_
L	_		_	_	_	_		_	2.420	61.47	2.036	51.71	1.686	42.82	1.675	42.55

Dimensions in Inches (millimeters) are subject to change without notice.

U.S. CAGE Code 06324 © 2011 Glenair, Inc. Printed in U.S.A.

X-ON Electronics

Largest Supplier of Electrical and Electronic Components

Click to view similar products for D-Sub Micro-D Connectors category:

Click to view products by Glenair manufacturer:

Other Similar products are found below:

89076GBEPR 65-1920-15 M83513/03-G05N M83513/03-G12N M83513/04-D11C M83513/04-G04C M83513/22-D01NP 664020C06F060 6R2004A30F015 703006A13F060 704002A03F200 705001A13F120 71-147714-19P 7-1532020-5 748567-1-P MDB1-31SH003 MDB1-9SH001 MDM-100PH003L MDM100PH006B MDM100SH006B MDM-15PCBRM7T MDM15PH006LA174 MDM-15PH006P-A174 MDM-15SH001L MDM-15SH003A MDM-15SH004B MDM-15SH006A-A174 MDM-21PH001F MDM-21PH003P MDM21SH003BA174 MDM21SH003P MDM-21SH003P-A174 MDM-25PH005K MDM-25PHW01F-A174 MDM-25SH001F-A174 MDM-25SH003F MDM-25SH003K MDM-25SH006K MDM-31PH006B MDM31SH001F MDM-31SH003F MDM-31SH006F-A174 MDM-31SH006P-A174 MDM-31SH011F-A174 MDM-31SH011F-A174 MDM-37SCBRP-A174 MDM-37SCBRP-A174 MDM-37SH003K MDM-51PH003B-A174