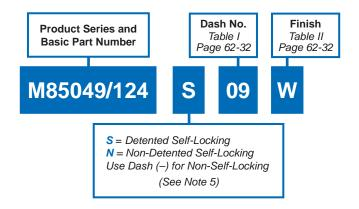
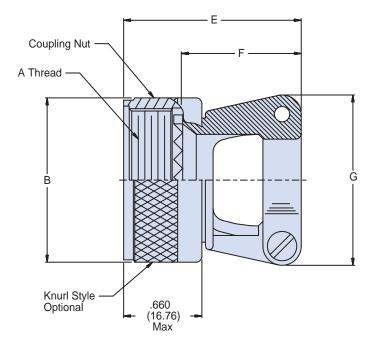


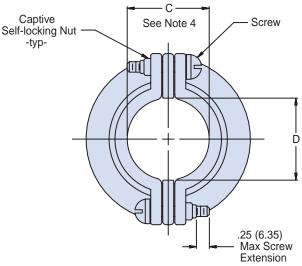
AS85049/124 Straight Strain Relief Self-Locking or Non-Self-Locking











Dimensions in inches (millimeters) and are subject to change without notice.

© 2013 Glenair, Inc.

U.S. CAGE Code 06324

AS85049/124 Straight Strain Relief Self-Locking or Non-Self-Locking



TABLE I: Dash Number, Shell Size, Thread and Dimensions (Continued Below)									
Dash No.	Screw Size	Shell Size Code (Ref)	A Thread ISO Metric	B Dia Max	C Dim ± .031 (0.79) See Note 4	D Min	E Max Length	F Max	G Max
09	4-40	Α	M12 x 1 - 6H	.858 (21.8)	.219 (5.6)	.22 (5.6)	1.05 (26.7)	.77 (19.6)	.88 (22.4)
11	4-40	В	M15 x 1 - 6H	.984 (25.0)	.264 (6.7)	.27 (6.9)	1.17 (22.6)	.89 (22.6)	.94 (23.9)
13	4-40	С	M18 x 1 - 6H	1.157 (29.4)	.344 (8.7)	.35 (8.9)	1.29 (32.8)	1.01 (25.7)	1.12 (28.4)
15	4-40	D	M22 x 1 - 6H	1.297 (32.5)	.460 (11.7)	.47 (11.9)	1.29 (32.8)	1.01 (25.7)	1.19 (30.2)
17	4-40	E	M25 x 1 - 6H	1.406 (35.7)	.545 (13.8)	.55 (14.0)	1.41 (35.8)	1.13 (28.7)	1.44 (36.6)
19	6-32	F	M28 x 1 - 6H	1.516 (38.5)	.615 (15.6)	.62 (15.7)	1.66 (42.2)	1.38 (35.1)	1.56 (39.6)
21	6-32	G	M31 x 1 - 6H	1.642 (41.7)	.698 (17.7)	.70 (17.8)	1.79 (45.5)	1.51 (38.4)	1.69 (42.9)
23	6-32	Н	M34 x 1 - 6H	1.768 (44.9)	.780 (19.8)	.78 (19.8)	1.91 (48.5)	1.63 (41.4)	1.75 (44.5)
25	8-32	J	M37 x 1 - 6H	1.869 (47.5)	.850 (21.6)	.85 (21.6)	2.04 (51.8)	1.76 (44.7)	1.88 (47.8)

TABLE II: Material and Finish									
Symbol	Material	Finish							
Α		Black Anodize							
N		Electroless Nickel							
W		Cadmium, Olive Drab							
X	Aluminum Alloy	Nickel Fluorocarbon Polymer							
Υ		Pure Dense Electrodeposited Aluminum							
Z		Zinc Nickel							
S	300 Series SST	Passivated							

APPLICATION NOTES

- 1. Assembly to be identified with manufacturer's name and part number, space permitting.
- Glenair Series 600 Backshell Assembly Tools are recommended for assembly and installation.
- Metric equivalents in parentheses (mm) are given for general information only and are based on 1.000 inch = 25.4 mm.
- 4. Cable entry is measured with saddle bars closed and bottomed on clamp ears.
- 5. Detented self-locking has a positive audible detented coupling.
- Material/Finish:

Clamp body, coupling nut, saddles - Al alloy or 300 Series SST/See Table II. Clamp screws and lock nuts - CRES/Passivated, Silver plate optional. Anti-rotation device - Corrosion resistant material

Dimensions in inches (millimeters) and are subject to change without notice.

U.S. CAGE Code 06324

© 2013 Glenair, Inc.

X-ON Electronics

Largest Supplier of Electrical and Electronic Components

Click to view similar products for Circular MIL Spec Backshells category:

Click to view products by Glenair manufacturer:

Other Similar products are found below:

5M2919-3DW 5M2920-3CW 5M2953-1HW 60-036152-022 610HS012M15 M28840/504WA M28840/805WB M28840/809WA M28840/815WA M28840/816WA 627AS017M14 62GB5851608S 655HS002NF11 CW3703-000 CW3899-000 M85049/10-134S M85049/10-17S M85049/10-33S M85049/10-94W M85049/11-09W M85049/11-28N M85049/11-37N M85049/11-53N M85049/11-63N M85049/118-20W M85049/124-23W M85049/124S09W M85049/126S23W M850491712W02 M85049/1720N04B M85049/1817N06 M850491819W03 M85049/1821W05C M85049/1825W06C M85049/1919N05 M85049/1919W04 M850491919W07 M85049/23-59W M85049/23-74W M8504924-5W M85049/24-71N M85049/25-47N M85049/25-94W M85049/27S12N M8504938-13S M85049/38-19S M85049/39-11S M85049/39-17S M85049/39-9S M85049/3W4A2