GORE

GORE_® SMT EMI Gaskets and Grounding Pads



Ordering Information

All components of GORE[®] SMT EMI Gaskets and Grounding Pads, including carrier tape, cover tape, and reels are packaged according to EIA 481. The carrier tape is conductive carbon-filled polycarbonate or polystyrene. Most of the parts are packaged in a 4-mm pitch carrier tape, with larger parts packaged in 8-mm pitch (Figures 1 and 2). Tape is available in widths of 12 mm, 16 mm, and 24 mm, depending on the part geometry (Table 1). The A₀, B₀, and K₀ pocket dimensions (Figure 3) vary based on the part dimensions as shown in Tables 3 and 4.

The peeling force of the cover tapes is between 10 and 100 grams. All cover tape is static dissipative and is sealed using a pressure-sensitive adhesive.

Figure 2: Configuration of Carrier Tape, 8-mm Pitch

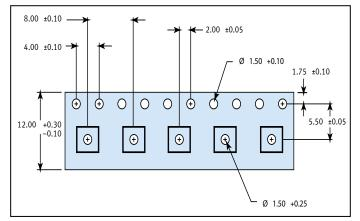


Figure 3: Pocket Dimensions for Carrier Tape

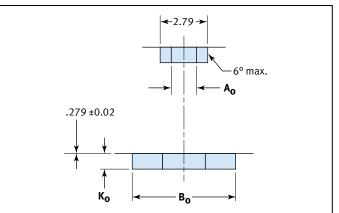
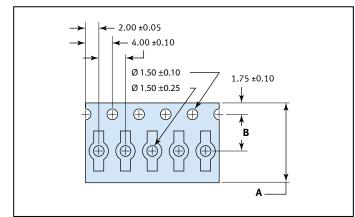


Table 1: Carrier Tape Dimensions

Tape Width (mm)	A (mm)	В (mm)					
12 x 4	12.00 (+0.30/-0.10)	5.50 (± 0.05)					
16 x 4	16.00 (+0.30/-0.10)	7.50 (± 0.10)					
24 x 4	24.00 (+0.30/-0.10)	11.50 (± 0.10)					

Figure 1: Configuration of Carrier Tape, 4-mm Pitch





Gore uses reels that have 330-mm plastic flanges with 100-mm inside diameter cores and 330-mm outside diameter cores (Figure 4). The inside diameter has three sprocket notches with a minimum diameter of 20.2 mm. The reels are labeled on one side with the part number, the lot number, the date, and the number of parts on the reel. Reels are packaged into cartons; the number of reels per carton varies depending on tape width (Table 2).

PART AND PACKAGING DIMENSIONS FOR GORE® SMT EMI GASKETS AND GROUNDING PADS

Thickness dimensions for the SMT GS5200 Series include the shim (Figure 5), and all of the dimensions of the SMT Supersoft Series include both the shim and the mechanical crimp (Figure 6). See Tables 3 and 4 for dimensions of each part, including corresponding specifications for carrier tape, reel, pocket, solder mask opening, and solder paste pads.

Figure 5: Dimensions of SMT GS5200 Series









Table 2: Reel Packaging

Figure 4: Typical Reel of

Tape Width	Maximum Reels Per Carton
12 mm	15
16 mm	13
24 mm	9

Gore lot numbers are sequentially assigned as the product is produced. As other raw materials are introduced in production, e.g., metal shims, new lot numbers are assigned for the work-in-process items, but all raw material lots can be traced. Our supplier provides lot numbers for the carrier tape and cover tape. Gore records the operating conditions and all processes performed on each lot and stores this data in our System 9000 Quality Control Database.

Figure 6: Dimensions of SMT Supersoft Series



Ordering Information

Table 3: Part Numbers and Packaging Dimensions for SMT 5200 Series

Gore Part Number	Length (L) (mm)	Width (W) (mm)	Thickness (T) (mm)	Carrier Tape Configuration (mm)	Parts per Reel	Typical Part Weight (g)	Pocket Dimensions			Solder Mask Opening		Solder Paste Pads		
							A₀ (mm)	B₀ (mm)	K₀ (mm)	Length (A) (mm)	Width (B) (mm)	Quantity	Diameter (C) (mm)	Configuration
25SMT-3645-21	5.50	1.10	0.50	12 x 4	15,000	0.0115	1.30	5.88	0.66	5.55	1.21	3	0.66	Linear
25SMT-3645-22	8.00	1.10	0.50	16 x 4	15,000	0.0160	1.30	8.38	0.66	8.05	1.21	3	0.66	Linear
25SMT-3645-34	5.50	0.90	0.50	12 x 4	15,000	0.0200	1.10	5.88	0.65	5.55	0.99	3	0.54	Linear
25SMT-3645-9	5.50	1.25	0.72	12 x 4	15,000	0.0158	1.48	5.88	0.85	5.55	1.38	3	0.75	Linear
25SMT-3645-10	8.00	1.25	0.72	16 x 4	15,000	0.0230	1.48	8.38	0.85	8.05	1.38	3	0.75	Linear
25SMT-3645-11	12.00	1.25	0.72	24 x 4	15,000	0.0339	1.45	12.34	0.86	12.05	1.38	3	0.75	Linear
25SMT-3645-17	5.50	1.10	0.72	12 x 4	15,000	0.0142	1.30	5.88	0.85	5.55	1.21	3	0.66	Linear
25SMT-3645-25	12.00	2.00	0.72	24 x 4	15,000	0.0500	2.40	12.35	0.88	12.05	2.20	4	1.20	Linear
25SMT-3645-26	8.00	2.00	0.72	16 x 4	15,000	0.0400	2.20	8.23	0.76	8.05	2.20	3	1.20	Linear
25SMT-3645-27	5.50	2.00	0.72	12 x 4	15,000	0.0240	2.20	5.73	0.76	5.55	2.20	3	1.20	Linear
25SMT-3645-33	3.20	1.10	0.72	12 x 4	15,000	0.0078	1.40	3.55	1.00	3.25	1.21	2	0.66	Linear
25SMT-3645-40	5.50	1.25	0.84	12 x 4	10,000	0.0110	1.50	5.90	1.05	5.55	1.38	3	0.75	Linear
25SMT-3645-41	3.20	1.25	0.84	12 x 4	10,000	0.0100	1.47	3.43	1.07	3.25	1.38	2	0.75	Linear
25SMT-3645-43	3.20	3.20	1.30	12 x 8	5,000	0.0370	3.65	3.65	1.65	3.25	3.52	4	0.75	Square
25SMT-3645-44	8.00	2.00	1.30	16 x 4	7,500	0.0580	2.40	8.50	1.63	8.05	2.20	3	1.20	Linear

Table 4: Part Numbers and Packaging Dimensions for SMT Supersoft Series

Gore Part Number	(Ľ)	Width Ti (W) (mm)	Thickness (T) (mm)	Carrier Tape Configuration (mm)	Parts per Reel	Typical Part Weight (g)	Pocket Dimensions			Solder Mask Opening		Solder Paste Pads		
							A₀ (mm)	B₀ (mm)	K₀ (mm)	Length (A) (mm)	Width (B) (mm)	Quantity	Diameter (C) (mm)	Configuration
25SMT-6110-01	3.56	1.79	1.66	12 x 4	6,500	0.0219	1.95	3.95	1.81	3.92	1.97	2	1.02	Linear
25SMT-6110-03	3.58	2.57	2.42	12 x 4	6,500	0.0360	2.75	3.86	2.55	3.94	2.83	2	1.50	Linear

NOTICE — USE RESTRICTIONS APPLY Not for use in food, drug, cosmetic or medical device manufacturing, processing, or packaging operations.



X-ON Electronics

Largest Supplier of Electrical and Electronic Components

Click to view similar products for EMI Gaskets, Sheets, Absorbers & Shielding category:

Click to view products by Gore manufacturer:

Other Similar products are found below :

8101010140 8563-0090-89 1194-7.7X10 1245-34"X18YD 1267 1345-3/8x18yrd 1554907-1 2320002000 2320014700 SG293037DS ST005PCN50 55005107 38M4040AA0606 46J5N02020.NN00 1125-8X10 1126X1" 1170-3/4X18YDS 1170-7.7x10 1183-12"X18YD 6-34T-BD-0.315 SG125187D-24 SG125250R-24 SG187375R-24 SG284050DS 8402010540 KIT TECH CLIP 1194 10-40450-28S 1245 1267-1/2"x18yd 46J8501020.NN00 1170-1/4"x18yd AL-36FR-1x54.5 3013310A 1194X1" 3020604 3021302 3031313 260709 3021310 6-34UT-070-BD-16 303076048 46J5N03020.NN00 30206025 30395641 3030403 3690103020 HNY-LT15CU4241 46X7503020.NN00 46W5E02520.NN00