

Fact sheet 03.000 March 2017

Features

- Industry Standard Embedded MultiMediaCard (eMMC) Host Interface
 - JEDEC/MMC Standard Version 4.4 JESD84-A44 compliant
 - Backward compatible with eMMC 4.3
- Performance
 - eMMC clock speed: Up to 52MHz (Support x1/x4/x8 bus and Dual Data Rate mode)
 - Sequential data read:
 Up to 70 MByte/sec *
 - Sequential data write:
 Up to 39 MByte/sec *
 - * measured using 128 Kbyte transfer size
- Power Management
 - 3.3V power supply
 - 3.3V or 1.8V eMMC IO voltage
 - Immediate disabling of unused circuitry without host intervention
- Power Specifications
 - Active mode:
 265mA typical (GLS85VM1064B)
 235mA typical (GLS85VM1032B)
 190mA typical (GLS85VM1016B)
 - Sleep mode: 200µA typical

Expanded Data Protection

- Hardware Write Protection pin
- Latency Management
 - Reduce latencies due to background operation during time critical read/write operations
- Integrated Voltage Detector
 - Detects supply voltage fluctuations and generates reset during power-up and powerdown to prevent inadvertent writes
- Robust Built-in ECC
- NAND Configuration
 - 2 bits per cell (MLC)
- Temperature Range
 - Industrial: -40°C to 85°C
- 100-ball LBGA Package
 - 14.0 mm x 18.0 mm x 1.40 mm,
 1.0 mm ball pitch, LFWE
- All Devices are RoHS Compliant

Product Description

The GLS85VM1016B / VM1032B / VM1064B eMMC NANDrive™ devices (referred to as "eMMC NANDrive" in this datasheet) are fully integrated solid state drives. They combine an advanced Greenliant NAND controller and 16, 32 or 64 GByte of NAND flash memory in a multi-chip package. These products are ideal for solid state mass storage in embedded and portable applications that require small form-factor, energy efficient and reliable data storage.

eMMC solid state drives are widely used in GPS and telematics, in-vehicle infotainment, portable and industrial computers, handheld data collection scanners, point-of-sale terminals, networking and telecommunications equipment, robotics, audio and video recorders, monitoring devices and set-top boxes.

eMMC NANDrive provides complete eMMC solid state drive (SSD) functionality and compatibility in a 14mm x 18mm BGA package for easy, space saving mounting to a system motherboard. With its small size, low power consumption, strong security, reliability and ruggedness, eMMC NANDrive surpasses removable storage and discrete NAND-based products.

The integrated NAND flash controller with built-in advanced NAND management firmware communicates with the host through the standard eMMC protocol. It does not require any additional or proprietary software such as the Flash File System (FFS) and Memory Technology Driver (MTD).

eMMC NANDrive's advanced NAND management technology enhances data security, improves endurance and accurately tracks the usage of the NAND flash. This innovative technology combines robust error correction capabilities with advanced wear-leveling algorithms and bad block management to extend the life of the product.

eMMC NANDrive supports Dual Data Rate (DDR) mode, boot, multiple partitions, permanent and partial write protect, Replay Protected Memory Block (RPMB) access, Secure erase and TRIM, hardware reset and other features detailed in the eMMC 4.4 standard specification. It is fully backward compatible with the eMMC 4.3 standard.



Fact sheet 03.000 March 2017

1.0 GENERAL DESCRIPTION

Each eMMC NANDrive contains an integrated eMMC NAND flash memory controller and NAND flash die in a BGA package. Refer to Figure 2-1 for the eMMC NANDrive block diagram.

1.1 Optimized eMMC NANDrive

The heart of the eMMC NANDrive is the eMMC NAND flash memory controller, which translates standard eMMC signals into flash media data and control signals. The following components contribute to the eMMC NANDrive's operation.

1.1.1 Microcontroller Unit (MCU)

The MCU transfers the eMMC commands into data and control signals required for flash media operation.

1.1.2 Internal Direct Memory Access (DMA)

The eMMC NANDrive uses internal DMA allowing instant data transfer from/to buffer to/from flash media. This implementation eliminates microcontroller overhead associated with the traditional, firmware-based approach, thereby increasing the data transfer rate.

1.1.3 Power Management Unit (PMU)

The PMU controls the power consumption of the eMMC NANDrive. The PMU dramatically reduces the power consumption of the eMMC NANDrive by putting the part of the circuitry that is not in operation into Sleep mode.

The Flash File System handles inadvertent power interrupts and has auto-recovery capability to ensure the eMMC NANDrive's data integrity.

1.1.4 Embedded Flash File System

The embedded flash file system is an integral part of the eMMC NANDrive. It contains MCU firmware that performs the following tasks:

- Translates host side signals into flash media writes and reads
- 2. Provides flash media wear leveling to spread flash writes across all memory address space to increase the longevity of flash media
- 3. Keeps track of the data file structure
- 4. Manages system security for the selected protection zones

1.1.5 Error Correction Code (ECC)

High performance is achieved through optimized hardware error detection and correction.

1.1.6 Serial Communication Interface (SCI)

The Serial Communication Interface (SCI) is designed for error reporting. During the product development stage, it is recommended to provide the SCI port on the PCB to aid in design validation.

1.1.7 Multi-tasking Interface

The multi-tasking interface enables fast, sequential write performance by allowing concurrent Read, Program and Erase operations to multiple flash media.

1.2 SMT Reflow Consideration

The eMMC NANDrive family utilizes standard NAND flash for data storage. Because the high temperature in a surface-mount soldering reflow process may alter the content on NAND flash, it is recommended to program the eMMC NANDrive after the reflow process.

1.3 Advanced NAND Management

eMMC NANDrive's integrated controller uses advanced wear-leveling algorithms to substantially increase the longevity of NAND flash media. Wear caused by data writes is evenly distributed in all or select blocks in the device that prevents "hot spots" in locations that are programmed and erased extensively. This effective wear-leveling technique results in optimized device endurance, enhanced data retention and higher reliability required by long-life applications.



Fact sheet 03.000 March 2017

2.0 FUNCTIONAL BLOCKS

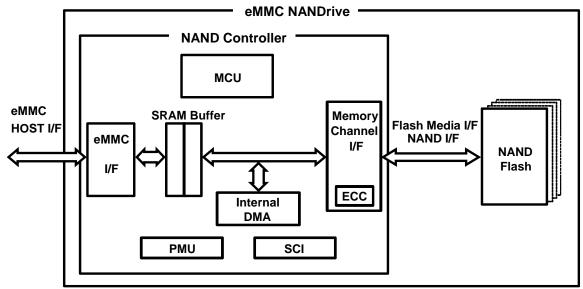
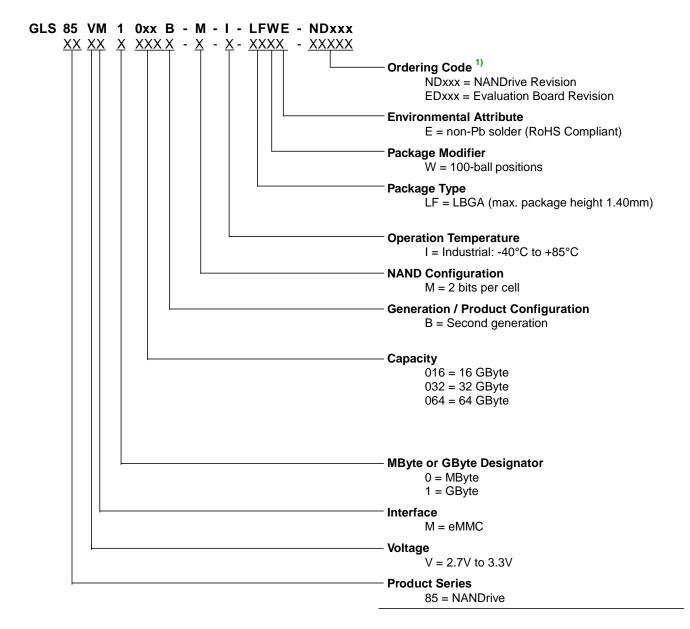


Figure 2-1: eMMC NANDrive Block Diagram



Fact sheet 03.000 March 2017

3.0 Product Ordering Information



1) Note that the top side marking on the package typically does not include ordering codes (e.g. NDxxx), unless it is a special custom specification (C-SPEC) required by the end-customer to be marked on the device.



Fact sheet 03.000 March 2017

Valid Combinations

Valid product combinations are those that are in the mass production or will be in the mass production. Consult your Greenliant sales representative to confirm availability of the valid combinations and to determine availability of new product combinations.

Table 3-1: eMMC NANDrive Product Valid Ordering Numbers

Capacity	Operating Temperature	Part Number	Package
16GB	Industrial (-40°C to 85°C)	GLS85VM1016B-M-I-LFWE-ND204	LFWE, 14x18x1.40mm
16GB	Industrial (-40°C to 85°C)	GLS85VM1016B-M-I-LFWE-ND208	LFWE, 14x18x1.40mm
16GB	Industrial (-40°C to 85°C)	GLS85VM1016B-M-I-LFWE-ND212	LFWE, 14x18x1.40mm
32GB	Industrial (-40°C to 85°C)	GLS85VM1032B-M-I-LFWE-ND204	LFWE, 14x18x1.40mm
32GB	Industrial (-40°C to 85°C)	GLS85VM1032B-M-I-LFWE-ND208	LFWE, 14x18x1.40mm
32GB	Industrial (-40°C to 85°C)	GLS85VM1032B-M-I-LFWE-ND212	LFWE, 14x18x1.40mm
64GB	Industrial (-40°C to 85°C)	GLS85VM1064B-M-I-LFWE-ND204	LFWE, 14x18x1.40mm
64GB	Industrial (-40°C to 85°C)	GLS85VM1064B-M-I-LFWE-ND208	LFWE, 14x18x1.40mm
64GB	Industrial (-40°C to 85°C)	GLS85VM1064B-M-I-LFWE-ND212	LFWE, 14x18x1.40mm

Table 3-2: eMMC Evaluation Board Valid Ordering Numbers

Capacity	Operating Temperature	Part Number	Form Factor
16GB	Industrial (-40°C to 85°C)	GLS85VM1016B-M-I-E2-ED212	JEDEC MO-277
32GB	Industrial (-40°C to 85°C)	GLS85VM1032B-M-I-E2-ED212	JEDEC MO-277
64GB	Industrial (-40°C to 85°C)	GLS85VM1064B-M-I-E2-ED212	JEDEC MO-277



Fact sheet 03.000 March 2017

3.1 Package Diagram

GLS85VM1016B/1032B-M-I-LFWE

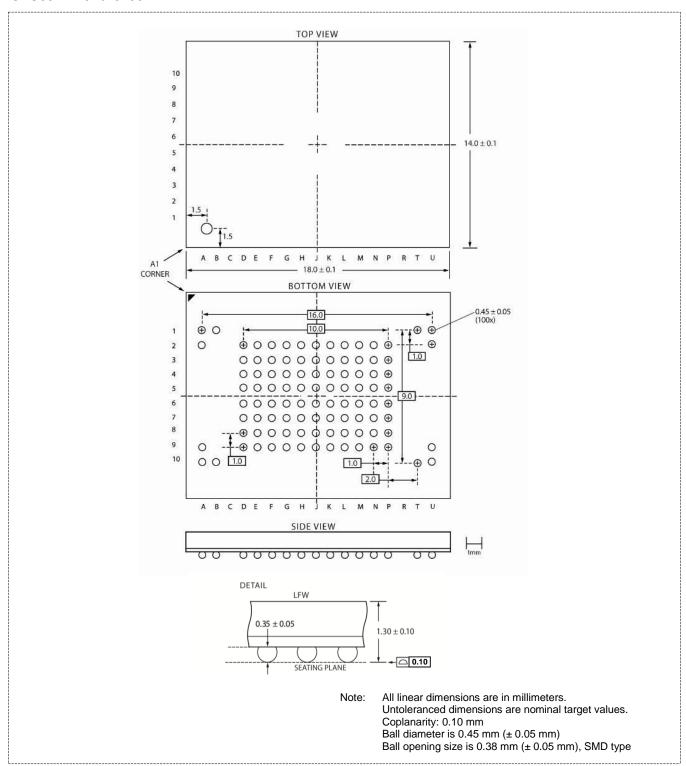


Figure 3-1: eMMC NANDrive 100-Ball, Ball Grid Array (BGA) Greenliant Package Code: LFWE



Fact sheet 03.000 March 2017

GLS85VM1064B-M-I-LFWE




Figure 3-2: eMMC NANDrive 100-Ball, Ball Grid Array (BGA) Greenliant Package Code: LFWE



Fact sheet 03.000 March 2017

Revision History

Number	Description	Date
01.000	Initial release as Fact Sheet for GLS85VM1016B / 1032B / 1064B	August 10, 2015
02.000	Added Ordering codes ND208/ED208	June 15, 2016
03.000	Added Ordering Codes ND212, ED212, Removed ED208	March 9, 2017

 $\hbox{@\,}2017$ Greenliant Systems. All rights reserved.

Greenliant and the Greenliant logo are registered trademarks, and NANDrive is a trademark of Greenliant Systems. All other trademarks and registered trademarks are the property of their respective owners.

Specifications are subject to change without notice. Memory sizes denote raw storage capacity; actual usable capacity may be less.

Greenliant makes no warranty for the use of its products other than those expressly contained in the Greenliant Terms and Conditions of Sale.

www.greenliant.com

X-ON Electronics

Largest Supplier of Electrical and Electronic Components

Click to view similar products for eMMC category:

Click to view products by Greenliant manufacturer:

Other Similar products are found below:

GLS85VM1004G-S-I-BZYE-ND233 GLS85VM1016C-M-I-BZYE-ND231 S40FC004C1B2I00300 SDINBDG4-8G SDINBDG4-8G-XI1
THGBMNG5D1LBAIL SDINBDG4-64G-XI1 SDINADF4-128G SDINBDG4-8G-XA SDINBDG4-32G-XI1 SDINBDG4-16G-XA
SDINBDA4-32G SDINBDG4-32G-I1 SDINBDG4-64G SDINBDG4-64G-ZA GLS85VM1032C-M-I-BZYE-ND231 GLS85VM1008E-S-IBZYE-ND237 GLS85VM1008C-M-I-LFWE-ND230 THGBMJG8C2LBAIL MTFC32GAZAQHD-WT TR MTFC32GAZAQHD-WT
MTFC32GAZAQHD-AAT MTFC64GAPALBH-AAT MTFC8GAKAJCN-1M WT SDINADF4-128G-H SDINBDA4-256G SDINBDA6256G-ZA SDINBDG4-16G-XI2 SDINBDG4-32G-XI2 SDINBDG4-16G-XI1 SDINBDG4-8G-I1T SDINBDA4-128G SDINBDG4-16G-ZA
S40FC004C1B2C00000 S40FC004C1B2I00000 SH9MCGP1ATI01 SH9MBGP1ATI01 SFEM128GB1ED1TO-I-7G-111-STD
SFEM080GB1ED1TO-I-8H-11P-STD SFEM064GB1ED1TO-I-6F-111-STD SFEM256GB1ED1TO-I-8H-111-STD SFEM005GB1ED1TO-I5E-11P-STD SFEM032GB1ED1TO-I-5E-111-STD SFEM010GB1ED1TO-I-5E-11P-STD SFEM040GB1ED1TO-I-7G-11P-STD
SDINBDG4-8G-I1 SDINADF4-16G-H SDINBDG4-32G SDINBDG4-8G-ZA SDINBDG4-64G-I1