
1.0mm Pitch, Board-to-Wire LCD Interface Connectors

MDF76 Series



Features

1. High-speed data transfer

Ground contacts opposite the signal contacts (Receptacle) provide superior impedance matching.

2. EMI protection

Metal shell provides shielding and ground connections.

3. Increased Plug / Receptacle retention force

Unique configuration of the receptacle ground contacts mating with the corresponding plug increases the retention force between them.

(MDF76-30P-1 Plug mated with MDF76KBW or MDF76LBRW Receptacles.)

4. Incorrect insertion prevention

Built-in polarizing features prevent reverse insertion of the plug in the receptacle.

5. High board retention force

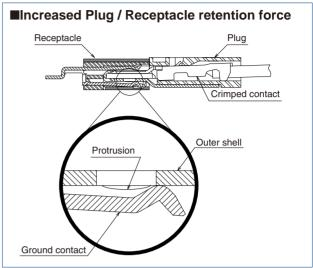
Metal shell is soldered directly to the PC board.

6. RoHS compliant

All components and materials comply with the requirements of EU Directive 2002/95/EC.

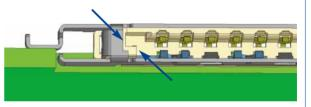
Applications

Notebook computers, desktop computers, Liquid Crystal Panels, LCD monitors and other devices requiring discrete wire connections with a lowprofile high performance connectors.

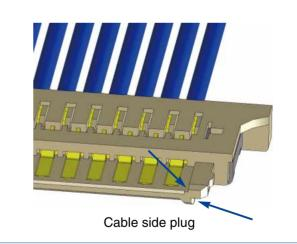


■Incorrect insertion prevention

A vertically asymmetrical key form prevents reverse insertion.



Board side receptacle



■Product Specifications

Ratings	Current rating (Note 1) Wire size	Wire size	28 to 30 AWG : 1.0A 32 AWG : 0.8A	Operating temperature range Operating humidity range	-40°C to +85°C (Note 2) RH 20% to 80%
realings		36 AWG : 0.5A	Storage temperature range	-10°C to +60°C (Note 3)	
	Voltage rating		200V AC	Storage humidity range	RH 40% to 70% (Note 3)

Item	Specification	Conditions	
1. Insulation resistance	100MΩ min.	100V DC	
2. Withstanding voltage	No flashover or insulation breakdown	500V AC / 1minute	
3. Contact resistance	40mΩ max.	20mV max., at 1 mA.	
4. Durability	Contact resistance : $80m\Omega$ max. No deformation of components affecting performance.	50 cycles	
5. Vibration	No electrical discontinuity of $1\mu s$ or longer No damage, cracks or parts dislocation.	Frequency: 10 to 55Hz, single amplitude of 0.75mm, 10 cycles in each of the 3 axial directions	
6. Shock	No electrical discontinuity of $1\mu s$ or longer No damage, cracks or parts dislocation.	Acceleration of 490m/s², 11ms duration, sine half-wave, 3 cycles in each of the 3 axis	
7. Humidity	Contact resistance : $80m\Omega$ max., Insulation resistance : $50M\Omega$ min.	96 hours at 60 ±2°C, and humidity of 90% to 95%	
8. Temperature cycle	Contact resistance : $80m\Omega$ max., Insulation resistance : $50M\Omega$ min. No damage, cracks or parts dislocation.	-55°C → 5 to 35 °C → 85 °C → 5 to 35 °C Times : 30 min. → 2 min. to 3 min. → 30 min. → 2min. to 3 min. 5 cycle	
Resistance to soldering heat	No deformation of components affecting performance.	Reflow : At the recommended temperature profile Manual soldering : 300°C for 3 seconds	

- Note 1: The current rating will differ depending on the wire size used.
- Note 2: Includes temperature rise caused by current flow.
- Note 3: The term "storage" refers to products stored for a long period prior to mounting and use.

The operating temperature and humidity range covers the non-conducting condition of connectors after board mounting and the temporary storage conditions of transportation, etc.

■Material / Finish

Plug

Part	Material	Finish	Remarks
Insulator	Polyamide	Color : Beige	UL94V-0
Ground plate	Stainless steel	Tin plated	
Crimp contact	Phosphor bronze	Gold plated	

Receptacle

Part	Material	Finish	Remarks
Insulator	Polyamide or LCP (Note 4)	Color : Beige or black (Note 5)	UL94V-0
Contacts	Phosphor bronze	Gold plated	
Ground contact	round contact Stainless steel Tin plated		
Shell	Stairliess steel	Tin plated or gold plated (Note 6)	UL94V-0

- Note 4: Low profile receptacles MDF76KBW and MDF76LBRW are polyamide.
 - High profile receptacles MDF76TW, and MDF76GW are LCP.
- Note 5: Low profile receptacles MDF76KBW, MDF76TW, and MDF76GW are beige. Reverse mounting MDF76LBRW is black.
- Note 6: Low profile receptacles MDF76KBW and MDF76LBRW have tin plating on the solder leads. High profile receptacles MDF76TW and MDF76GW have gold plating on the solder leads.

■Product Number Structure

Refer to the chart below when determining the product specifications from the product number. Please select from the product numbers listed in this catalog when placing orders.

Connector

$$\frac{\mathsf{MDF76}}{\bullet} \ \frac{\#}{\bullet} - \frac{*}{\bullet} \ \frac{\mathsf{P}}{\bullet} - \frac{1}{\bullet} \ \frac{\mathsf{C}}{\bullet}$$

Series Name : MDF76	Number of contacts : 30		
2 Form type	4 Connector type		
Plug Blank : Standard	P : Plug		
Receptacle (Low profile)	S : Receptalce		
KBW : Standard, mid-mount	6 Contact pitch : 1mm		
LBRW : Reverse, mid-mount	6 Housing type		
Receptacle (High profile)	C : Crimp		
TW : Standard, mid-mount	H : Right angle SMT		
GW : Standard, top board			

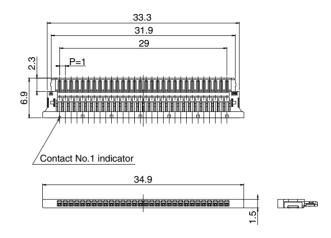
Contacts

MDF76 -
$$\frac{2836}{10}$$
 PCF $\frac{A}{10}$

Applicable conductor	8 Plating
2836 : 28 to 36 AWG	A : Gold plated
2 Packaging	
PCF : Male crimp contact / reel	

■Plug (Discrete cable)



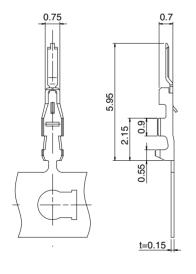


All dimensions: mm

- Shown terminated
- · Supplied in bag. (100 pieces/bag)
- · Contacts supplied separate

Part No.	HRS No.	No. of contacts	Insulator Color
MDF76-30P-1C	547-0918-1	30	Beige

■Crimp contact



Part No.	HRS No.	Packaging	Quantity	Finish
MDF76-2836PCFA(41)	547-0919-4 41	Reel	1 Reel / 30,000	Gold plated

Applicable wire (Tin plated annealed copper wire)

Wire size (Stranded wire conductor)	Jacket diameter	
28 AWG (7 / 0.127mm)		
30 AWG (7 / 0.10mm)	0.6mm max.	
32 AWG (7 / 0.08mm)		
36 AWG (7 / 0.05mm)	0.4mm max.	

Note: When using other than the recommended wire, contact nearest Hirose sales representative.

●Tools

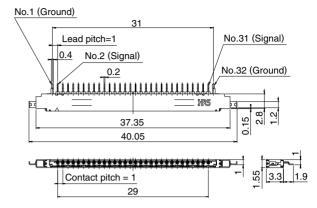
Туре	Part No.	HRS No.
Applicator	AP105-MDF76-2836P	901-4613-1
Press	CM-105C	901-0001-0
Extraction tool	DF-C-PO(B)	550-0179-2

All dimensions : mm

■Receptacles (Low profile)

●Right angle, Standard, mid-mount, SMT



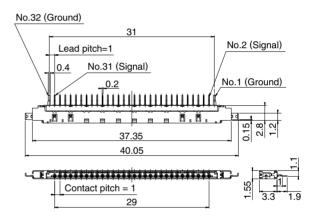


All dimensions : mm

Part No.	HRS No.	No. of contacts	Insulator Color	Packaging	Above the mounting surface
MDF76KBW-30S-1H(55)	547-0606-9 55	30	Beige	3,000 pcs. / reel	1.0mm

●Right angle, Reverse, mid-mount, SMT





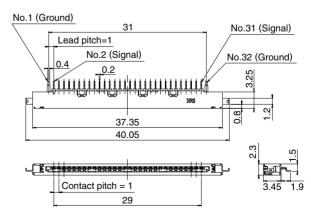
All dimensions : mm

Part No.	HRS No.	No. of contacts	Insulator Color	Packaging	Above the mounting surface
MDF76LBRW-30S-1H(55)	547-0607-1 55	30	Black	3,000 pcs. / reel	1.1mm

■Receptacles (High profile)

●Right angle, Standard, mid-mount, SMT






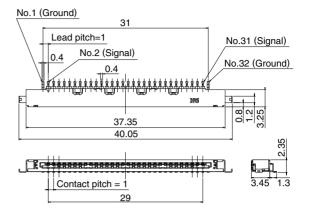
All dimensions: mm

Part No.	HRS No.	No. of contacts	Insulator Color	Packaging	Above the mounting surface
MDF76TW-30S-1H(55)	547-0912-5 55	30	Beige	2,500 pcs. / reel	1.5mm

■Receptacles (High profile)

•Right angle, Standard, top board, SMT






All dimensions: mm

Part No.	HRS No.	No. of contacts	Insulator Color	Packaging	Above the mounting surface
MDF76GW-30S-1H(55)	547-0916-6 55	30	Beige	2,500 pcs. / reel	2.35mm

■Recommended PCB mounting pattern

●Mid-mount

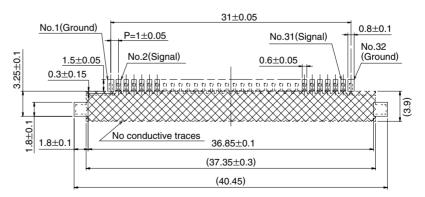
For receptacles : MDF76KBW-30S-1H(**) MDF76LBRW-30S-1H(**) MDF76TW-30S-1H(**)



Note: For MDF76LBRW, No.32 (Ground and No.31 (Signal) are on left side.

Top board

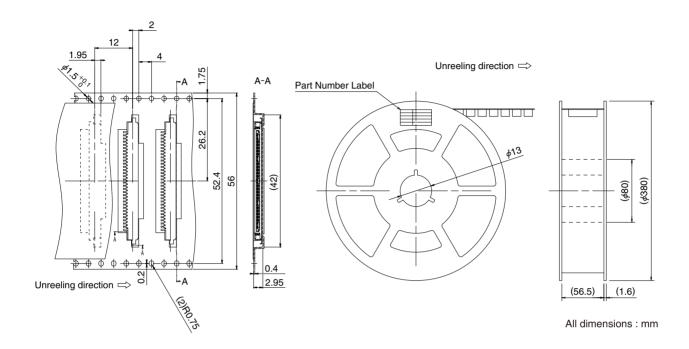
For receptacles : MDF76GW-30S-1H(**)



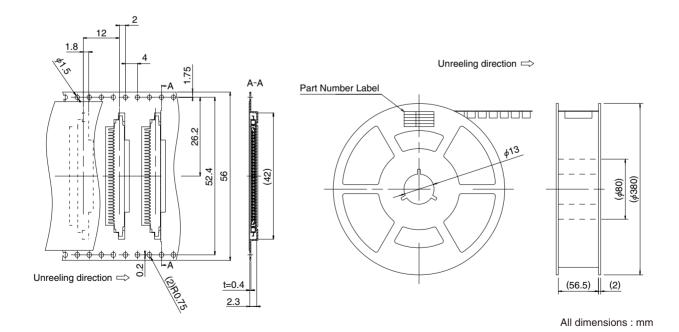
All dimensions : mm

▶ Packaging Specifications

◆MDF76TW-30S-1H(55) MDF76GW-30S-1H(55)



◆MDF76KBW-30S-1H(55) MDF76LBRW-30S-1H(55)



●Usage Recommendations

1.Recommended temperature profile	Temperature (°C) 10sMAX		
·	255°CMAX		
	250		
	220°C		
	180°C – 30 to 60sec		
	150		
	60 to 120sec		
	100 /		
	\bigvee		
	Time (Seconds)		
	Note 1 : Up to 2 cycles of Reflow soldering is possible under the same		
	conditions, provided that there is a return to normal temperature between the first and second cycle.		
	Note 2 : The temperature profile indicates the board surface		
	temperature at the point of contacts with the connector terminals.		
2.Recommended manual soldering	300±10℃ for 3 seconds		
3.Recommended screen thickness	Thickness: 0.15mm		
and open area ratio 4.Board warpage	Open area ratio: 100% Maximum of 0.03mm at the connector center, with both ends of the		
4.Dould Waipage	connector as reference points.		
5.Cleaning conditions	Refer to "Nylon Connector Use Handbook".		
6.Wire preparation and contact crimping	Refer to "Nylon Connector Use Handbook". The crimp contact termination must be performed using specified tools.		
	All dimensions and crimp conditions are listed in applicable Crimp		
	Condition Table and Crimping Quality Standards Manual.		
7.Crimped contact extraction	■ Insert the contact retention tool in the insulator body and carefully lift the molded-in retention tab while pulling on the wire at the same time (Fig. 1).		
	Do not deflect the molded-in retention tab more than is needed to release		
	the contact. The tab should return to its initial position after the contact is removed.		
	Note: If the tab is not returning to it's initial position carefully push I back		
	before inserting the crimped contact. Permanent breakage of the molded-in retention tab will require		
	replacement of the entire plug.		
	Contact extraction tool		
	Plug Molded-in contact retention tab Pull-out		
	The same of the sa		
	<u> </u>		

8.Crimped contact insertion	Contact must be inserted horizontally oriented as shown on Fig. 2 Do NOT attempt to insert crimped contact in any other direction. Horizontal insertion! MDF76-30P-1C Plug Insert Plug Figure 2. Crimped Contact Insertion
9.Connector mating / unmating	Mating / unmating of the connectors should be done in the direction parallel to the receptacle's mounting surface. Do not attempt to mate/unmate in any other direction. Note: The connectors will self-guide themselves within the 20° angle, as shown in Fig. 3. MDF76 # W-30S-1H(***) Receptacle PCB Figure 3. Angular mating / unmating
10.Precautions	Do not mate / unmate the connectors when the receptacle is NOT mounted on the PC board. Differences in color shade of molded components will not affect form, fit or function. Contact HRS if additional information is required.

MEMO:	

MEMO:

USA:

HIROSE ELECTRIC (U.S.A.), INC. HEADQUARTERS CHICAGO OFFICE

2300 Warrenville Road, Suite 150, Downers Grove, IL 60515 Phone: +1-630-282-6700 http://www.hirose.com/us/

USA:

HIROSE ELECTRIC (U.S.A.), INC. BOSTON OFFICE

300 Brickstone Square Suite 201,

Andover, MA 01810 Phone: +1-978-662-5255

GFRMANY.

HIROSE ELECTRIC EUROPE B.V. NUREMBERG OFFICE HIROSE ELECTRIC EUROPE B.V. HANOVER OFFICE

Neumeyerstrasse 22-26, 90411 Nurnberg

Phone: +49-911 32 68 89 63 Fax: +49-911 32 68 89 69 http://www.hirose.com/eu/

UNITED KINGDOM:

HIROSE ELECTRIC EUROPE BV (UK BRANCH)

4 Newton Court, Kelvin Drive, Knowlhill,

Milton Keynes, MK5 8NH Phone: +44-1908 202050 Fax: +44-1908 202058 http://www.hirose.com/eu/

HIROSE ELECTRIC (CHINA) CO., LTD. SHENZHEN BRANCH

Room 09-13, 19/F, Office Tower Shun Hing Square, Di Wang Commercial Centre, 5002 Shen Nan Dong Road, Shenzhen City, Guangdong Province, 518008

Phone: +86-755-8207-0851 Fax: +86-755-8207-0873 http://www.hirose.com/cn/

KOREA:

HIROSE KOREA CO.,LTD.

143, Gongdan 1-daero, Siheung-si, Gyeonggi-do, 15084, Korea Phone: +82-31-496-7000 Fax: +82-31-496-7100 http://www.hirose.co.kr/

HIROSE ELECTRIC SINGAPORE PTE. LTD. BANGALORE LIAISON OFFICE

Unit No-403, 4th Floor, No-84, Barton Centre, Mahatma Gandhi (MG) Road, Bangalore 560 001, Karnataka, India

Phone: +91-80-4120 1907 Fax: +91-80-4120 9908 http://www.hirose.com/sg/

USA:

HIROSE ELECTRIC (U.S.A.), INC. SAN JOSE OFFICE

2841 Junction Ave. Suite 200 San Jose, CA, 95134 Phone: +1-408-253-9640 Fax: +1-408-253-9641 http://www.hirose.com/us/

THE NETHERLANDS: HIROSE ELECTRIC EUROPE B.V.

Hogehillweg #8 1101 CC Amsterdam Z-0

Phone: +31-20-6557460 Fax: +31-20-6557469 http://www.hirose.com/eu/

GFRMANY:

Bayernstr. 3, Haus C 30855 Langenhagen, Germany

Phone: +49-511 97 82 61 30 Fax: +49-511 97 82 61 35 http://www.hirose.com/eu/

CHINA:

HIROSE ELECTRIC (CHINA) CO., LTD. (SHANGHAI, HEADQUARTERS)

18, Enterprise Center Tower 2, 209# Gong He Road, Jing'an District, Shanghai, CHINA 200070

Phone: +86-21-6391-3355 Fax: +86-21-6391-3335 http://www.hirose.com/cn/

HONG KONG:

HIROSE ELECTRIC HONGKONG TRADING CO., LTD.

Room 1001, West Wing, Tsim Sha Tsui Centre, 66 Mody Road, Tsim Sha Tsui East, Kowloon, Hong Kong

Phone: +852-2803-5338 Fax: +852-2591-6560 http://www.hirose.com/hk/

SINGAPORE:

HIROSE ELECTRIC SINGAPORE PTE. LTD.

03, Anson Road, #20-01, Springleaf Tower, Singapore 079909

Phone: +65-6324-6113 Fax: +65-6324-6123 http://www.hirose.com/sg/

MALAYSIA:

PENANG REPRESENTATIVE OFFICE

73-3-1, Ideal@The One, Jalan Mahsuri, Bayan Lepas Penang, 11950, Malaysia Phone: +604-648-5536 http://www.hirose.com/sg/

USA:

HIROSE ELECTRIC (U.S.A.), INC. DETROIT OFFICE (AUTOMOTIVE)

17197 N. Laurel Park Drive. Suite 253.

Livonia, MI 48152 Phone: +1-734-542-9963 Fax: +1-734-542-9964 http://www.hirose.com/us/

GFRMANY:

HIROSE ELECTRIC EUROPE B.V. GERMAN BRANCH

Schoenbergstr. 20, 73760 ostfildern Phone: +49-711-456002-1 Fax: +49-711-456002-299 http://www.hirose.com/eu/

FRANCE:

HIROSE ELECTRIC EUROPE B.V. PARIS OFFICE

130 Avenue Joseph Kessel, Bat E, 78960

Voisins le Bretonneux, France Phone: +33-1-85764886 Fax: +33-1-85764823 http://www.hirose.com/eu/

HIROSE ELECTRIC (CHINA) CO.,LTD. BEIJING BRANCH

A1001, Ocean International Center, Building 56# East 4th Ring Middle Road, ChaoYang District, Beijing, 100025

Phone: +86-10-5165-9332 Fax: +86-10-5908-1381 http://www.hirose.com/cn/

TAIWAN:

HIROSE ELECTRIC TAIWAN CO., LTD.

103 8F, No.87, Zhengzhou Rd., Taipei

Phone: +886-2-2555-7377 Fax: +886-2-2555-7355 http://www.hirose.com/tw/

INDIA:

HIROSE ELECTRIC SINGAPORE PTE, LTD, DELHI LIAISON OFFICE

Office NO.552, Regus-Green Boulevard, Level5, Tower C. Sec62, Plot B-9A, Block B, Noida, 201301, Uttar Pradesh, India

Phone: +91-12-660-8018 Fax: +91-120-4804949 http://www.hirose.com/sg/

BANGKOK OFFICE (REPRESENTATIVE OFFICE)

Unit 4703, 47th FL., 1 Empire Tower, South Sathorn Road, Yannawa, Sathorn, Bangkok 10120 Thailand

Phone: +66-2-686-1255 Fax: +66-2-686-3433 http://www.hirose.com/sg/



HIROSE ELECTRIC CO.,LTD.

2-6-3, Nakagawa Chuoh, Tsuzuki-Ku, Yokohama-Shi 224-8540, JAPAN TEL: +81-45-620-3526 Fax: +81-45-591-3726

http://www.hirose.com

http://www.hirose-connectors.com

X-ON Electronics

Largest Supplier of Electrical and Electronic Components

Click to view similar products for Power to the Board category:

Click to view products by Hirose manufacturer:

Other Similar products are found below:

```
6450171-4 6450552-7 6600323-8 6643429-1 6646040-2 6651939-1 6766604-1 120959-1 1393557-2 1393532-2 1393532-3 1393532-4 1393557-1 1600812-5 1-6450861-2 1744132-7 1761122-1 1766250-1 1892109-1 2-6450860-5 2-6450870-0 1-6450161-4 1-6450850-6 1-6450869-6 1645526-2 1-6600130-0 2005243-2 TE34-12-16P-F0 5-6450830-6 5646956-4 4-6450830-9 4-6600333-3 10125416-4050LF 6600320-3 3-6450860-5 1888123-2 6450166-1 6643978-1 6766605-1 N11444 6651938-1 6450810-7 46437-1112 1-1589677-8 5646956-5 6450813-2 6450129-4 1645523-1 PSS-06-01-T-S 0465621864
```