

CONTINUOUS HINGE WITH CLAMPS, TYPE 12



INDUSTRY STANDARDS

UL 50, 50E Listed; Type 12, 13; File No. E27567 cUL Listed per CSA C22.2 No 94; Type 12, 13; File No. E27567

NEMA/EEMAC Type 12, 13 CSA File No. 42184: Type 12 IEC 60529, IP65 Meets NEMA Type 3RX requirements

APPLICATION

Lightweight enclosures protect components and controls in indoor applications.

SPECIFICATIONS

- Type 5052 H-32 aluminum .080-in. (2-mm) thick
- Seams continuously welded and ground smooth Stainless steel screws and clamps secure cover .
- ٠
 - Cover removed by pulling stainless steel continuous hinge pin Oil-resistant gasket .
 - Weldnuts furnished for mounting optional panels and terminal block kits

FINISH

Enclosures are unpainted. Cover and sides of body have smooth brushed finish.

ACCESSORIES

See also Accessories. Industrial Corrosion Inhibitors Fast-Operating Clamp-Cover Junction Box Clamp Lock Kit for Clamp Cover Junction Boxes Panels for Junction Boxes Junction Box and Wall-Mount Enclosure Swing-Out Panel Kit

MODIFICATION AND CUSTOMIZATION

Hoffman excels at modifying and customizing products to your specifications. Contact your local Hoffman sales office or distributor for complete information.

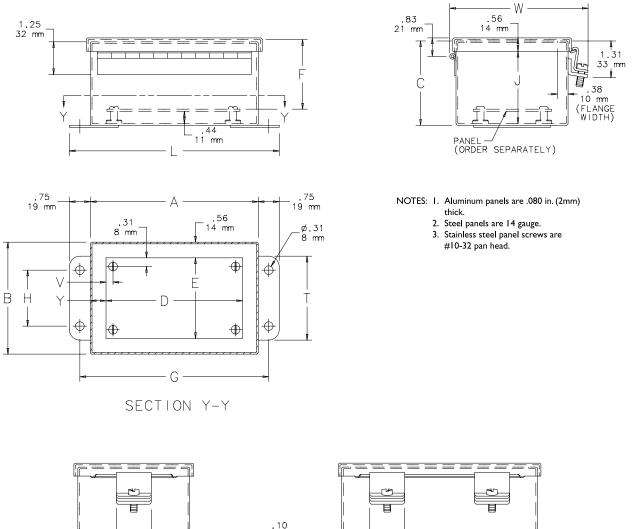
BULLETIN: A51A

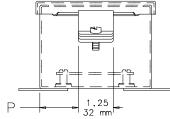
Standard Product

		Aluminum	Steel	Conductive	Panel Size D x E	Mounting G x H	Overall L x W	F	J	Р	т	V	Ŷ
Catalog Number	AxBxC in./mm	Panel	Panel	Panel	in./mm	in./mm	in./mm	in./mm	in./mm	in./mm	in./mm	in./mm	in./mm
A606CHAL	6.00 x 6.00 x 4.00	A6P6AL	A6P6	A6P6G	4.88 x 4.88	6.75 x 4.00	7.50 x 6.94	3.50	3.56	2.38	5.00	0.31	0.56
	152 x 152 x 102				124 x 124	171 x 102	191 x 176	89	90	60	127	8	14
A8064CHAL	8.00 x 6.00 x 4.00	A8P6AL	A8P6	A8P6G	6.75 x 4.88	8.75 x 4.00	9.50 x 6.94	3.50	3.56	3.38	5.00	0.25	0.62
	203 x 152 x 102				171 x 124	222 x 102	241 x 176	89	90	86	127	6	16
A1008CHAL	10.00 x 8.00 x 4.00	A10P8AL	A10P8	A10P8G	8.75 x 6.88	10.75 x 6.00	11.50 x 8.94	3.50	3.56	1.50	7.00	0.25	0.62
	254 x 203 x 102				222 x 175	273 x 152	292 x 227	89	90	38	178	6	16
A12106CHAL	12.00 x 10.00 x 6.00	A12P10AL	A12P10	A12P10G	10.75 x 8.88	12.75 x 8.00	13.50 x 10.94	5.50	5.56	2.00	9.00	0.25	0.62
	305 x 254 x 152				273 x 225	324 x 203	343 x 278	140	141	51	229	6	16
A1412CHAL	14.00 x 12.00 x 6.00	A14P12AL	A14P12	A14P12G	12.75 x 10.88	14.75 x 10.00	15.50 x 12.94	5.50	5.56	3.00	11.00	0.25	0.62
	356 x 305 x 152				324 x 276	375 x 254	394 x 329	140	141	76	279	6	16
A1614CHAL	16.00 x 14.00 x 6.00	A16P14AL	A16P14	A16P14G	14.75 x 12.88	16.75 x 12.00	17.50 x 14.94	5.50	5.56	1.50	13.00	0.25	0.62
	406 x 356 x 152				375 x 327	425 x 305	445 x 379	140	141	38	330	6	16

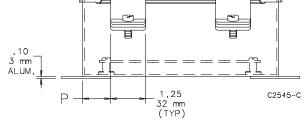
Purchase panels separately. Optional stainless steel, composite and aluminum panels are also available for most sizes.

Hoffman





View showing clamp end of box when one clamp is used.



View showing clamp end of box when two clamps are used. When A > 8.00 (203 mm), use two clamps.

X-ON Electronics

Largest Supplier of Electrical and Electronic Components

Click to view similar products for hoffman manufacturer:

Other Similar products are found below :

A-1412CHQR CSD201610 CSD20168SS CSD20206 CSD20208SS CSD24168 CSD36248 PCU7 PDS76R PRA197TP PT126 A1008CHNFSS A10106CH A10106CHFL A10106PHCW A1066JFGQRR A1210CHNF A1212SC A1412CHNFSS A161208LP A161410CH A16H12ALP A16P14 A16P16G A18P16AL A20H16BLP A20P16 A24H2408SSLP Q13138PCE A404CH A606CHNF A606NF A806SC A845JFGR A864CHQRFGW A90P36F1 HJ1412HWPL2LG HJ1816HWPL2LG RHJ1210HWPL2LG AS125SS ASE10X10X4 ASE12X12X4 E1PBG E2PBG E3PB LED24V15 LF230VD A10106PHC A10P8SS A1210CHEMC