# Honeywell



# 91MCE Series

# Mini Compact Limit Switch

#### **DESCRIPTION**

The 91MCE series limit switch is a compliment to Honeywell's existing product line of smaller, lower cost limit switches. Designed for modern industrial OEMs, the miniature package size fits in applications where space is limited. The small package size can be gang mounted for applications requiring more than two switch circuits. The 20mm mounting pattern meets most globally accepted mounting standards.

This product family offers the user many options including a variety of different actuator styles. Connection options include

pre-leaded cable in various lengths or M12 connectors, both with side or bottom exits. Design flexibility is further enhanced with the availability of both slow action and snap action circuitry. Direct acting contacts are designed to open the NC contact when actuated. The epoxy-sealed rugged die-cast housing provides enhanced environmental durability.

Priced competitively, the 91MCE is a drop-in replacement to many products, and provides enhanced quality that customers expect from Honeywell.

### **FEATURES**

- Direct acting contacts are designed to open NC contacts when actuated →
- Sealed to IP67; NEMA 1, 4, 12, 13 suitable for outdoor applications
- · CE, cULus, CCC approvals meet most global approvals
- Nine actuator styles offer design flexibility
- Slow-action and snap-action circuitry options
- Pre-leaded cable and M12 connector options
- · Expected mechanical life: 5 million operations
- · Side exit (standard) and bottom exit connection options

### **POTENTIAL APPLICATIONS**

- Machine equipment
- Material handling
- Aerial lifts
- Forklifts
- Off road and outdoor equipment

## 91MCE Series

### **TECHNICAL SPECIFICATIONS**

Parameter	Measure			
Operating speed	0,05 mm to 1 m per second			
Operating frequency – mechanical	120 ops per minute			
Operating frequency – electrical	30 ops per minute			
Insulation resistance	> 100 Mohm @ 500 Vdc			
Rated voltage	300 Vac (EN60947-5-1)			
Rated thermal current	10A pre-leaded versions; 3A connector versions			
Electrical rating	ac 15 A 300; dc 13 Q300			
Dielectric strength	1000 Vac for one minute between current carrying parts			
	2500 Vac for one minute between non-current carrying parts			
Expected mechanical life	5 million operations			
Expected electrical life	5 x 10 <sup>5</sup> operations			
Operating temperature	-25 °C to 85 °C [ -13 °F to 185 °F] without the formation of ice			
Humidity	< 95 % RH			
Cable	5 core, 0.75 mm <sup>2</sup>			
Degree of protection	IP67			


### **ELECTRICAL RATINGS**

IEC 947-5-1 / EN 90947-5-1									
Designation &		Rated operational current le (A) at rated operational voltage Ue						VA rating	
Utilizati	on Category	120 V	240 V	380 V	480 V	500 V	600 V	Make	Break
AC15	A300	6	3	_	_	_	_	7200	720
		125 Vdc		250 Vdc					
DC13	Q300	0.55	0.27					69	69

### **BAR CHARTS**

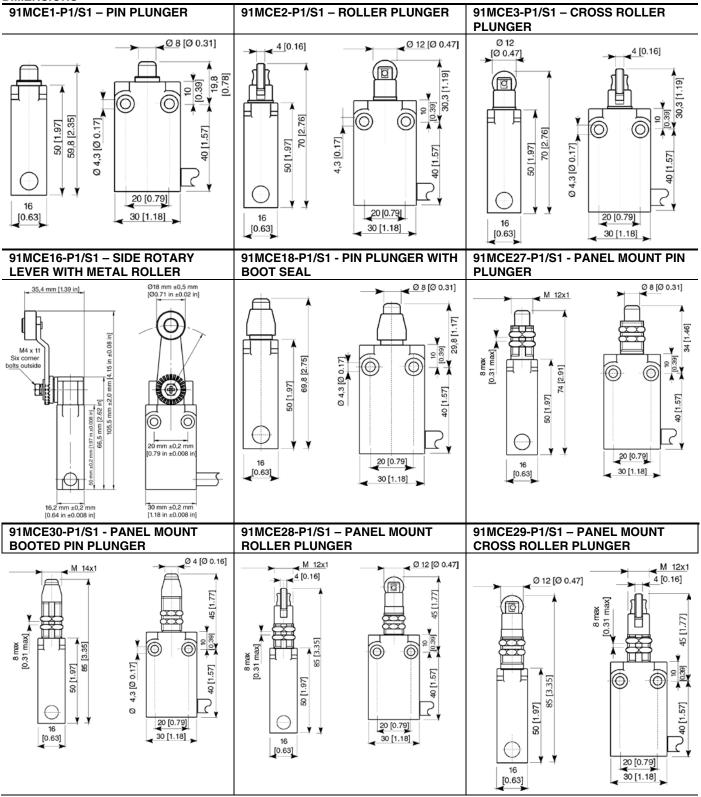
Snap-action for plunger actuators	Slow-action for plunger actuators	Snap-action for side rotary	Slow-action for side rotary	
Snap Action 1NO/1NC BROWN O BLUE 13 O 14  21 O 22 BLACK WHITE WHITE  Omm  1.8  OF 11N  OF 5N		Snap Action 1NO/1NC 13	Slow Action (Changeover) 1NO/1NC 11 0 12 23 24 25 24 25 24 25 26 25 26 26 26 26 26 26 26 26 26 26 26 26 26	

### PIN OUT - "Q" OPTION

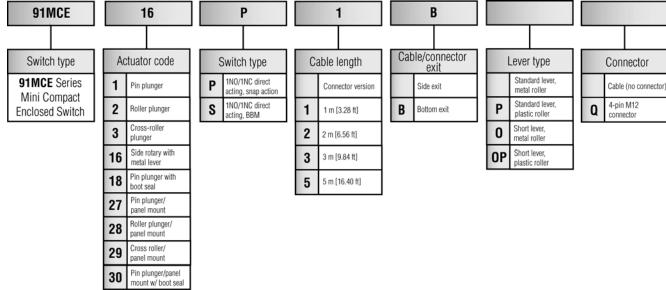


## Mini Compact Limit Switch

### **DIMENSIONS**



## 91MCE SWITCH PART NUMBER TREE





### WARNING

### IF USED IN APPLICATIONS CONCERNING HUMAN SAFETY

- Only use NC direct opening ("positive opening"/"positive break") contacts, identified by the symbol
- Do NOT use flexible/adjustable actuators. Only use actuators designed for safety applications.
- Do NOT defeat, tamper, remove, or bypass this switch.
- Hazardous voltage, disconnect power before servicing.
- Strictly adhere to all installation and maintenance instructions
- Consult with local safety agencies and their requirements when designing a machine-control link, interface, and all control elements that affect safety.

Failure to comply with these instructions could result in death or serious injury.



### **A** WARNING

#### **MISUSE OF DOCUMENTATION**

- The information presented in this product sheet is for reference only. Do not use this document as a product installation guide.
- Complete installation, operation, and maintenance information is provided in the instructions supplied with each product.

Failure to comply with these instructions could result in death or serious injury.

#### WARRANTY/REMEDY

Honeywell warrants goods of its manufacture as being free of defective materials and faulty workmanship. Honeywell's standard product warranty applies unless agreed to otherwise by Honeywell in writing; please refer to your order acknowledgement or consult your local sales office for specific warranty details. If warranted goods are returned to Honeywell during the period of coverage, Honeywell will repair or replace, at its option, without charge those items it finds defective. The foregoing is buyer's sole remedy and is in lieu of all other warranties, expressed or implied, including those of merchantability and fitness for a particular purpose. In no event shall Honeywell be liable for consequential, special, or indirect

While we provide application assistance personally, through our literature and the Honeywell web site, it is up to the customer to determine the suitability of the product in the application.

Specifications may change without notice. The information we supply is believed to be accurate and reliable as of this printing. However, we assume no responsibility for its use.

### SALES AND SERVICE

Honeywell serves its customers through a worldwide network of sales offices, representatives and distributors. For application assistance, current specifications, pricing or name of the nearest Authorized Distributor, contact your local sales office or:

E-mail: info.sc@honeywell.com

Internet: www.honeywell.com/sensing

Phone and Fax:

Asia Pacific +65 6355-2828; +65 6445-3033 Fax

+44 (0) 1698 481481; +44 (0) 1698 481676 Fax Europe Latin America +1-305-805-8188; +1-305-883-8257 Fax USA/Canada +1-800-537-6945; +1-815-235-6847

+1-815-235-6545 Fax

Sensing and Control Honeywell 1985 Douglas Drive North Golden Valley, MN 55422

Honeywell

### **X-ON Electronics**

Largest Supplier of Electrical and Electronic Components

Click to view similar products for Limit Switches category:

Click to view products by Honeywell manufacturer:

Other Similar products are found below:

6LS2-4PG 5ML1-E1 5ML31 LZG1 LZL1-6C 622EN114-R 622EN18-6 622EN224-6B 622EN230 622EN237-R 622EN69-3 622EN85-RB

MA-10019 6PA109 7LS51 83547001 83725002 83830001 83840001 83840701 83841001 83870104 83881140 8AS42 8LS10 8LS125
4PG 8LS152-4PGN20 914CE16-3A 914CE16-AQ 914CE3-3L1 915PA10 91MCE16-P2O 924CE16-Y3 924CE1-S6 924CE1-T25A

924CE1-T3 924CE1-T9A 924CE2-T9 924CE31-Y20-X5 924CE31-Y3L1 GL-10054 GL-85710 GL-85714 GLAB26J2B GLDB03C-6

GLZ324 PS21R-NT11N7-YK0 D4A-1106N D4A1201N D4A-3E02N