

#### **Features**

Power Dissipation

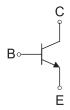


2. COLLECTOR



3 .EMITTER

TO-252-2L



## **Package Marking and Ordering Information**

Product	ID Pack	( Markin	g Qty(PCS)
D882M	TO-25	2-2L D882	2500

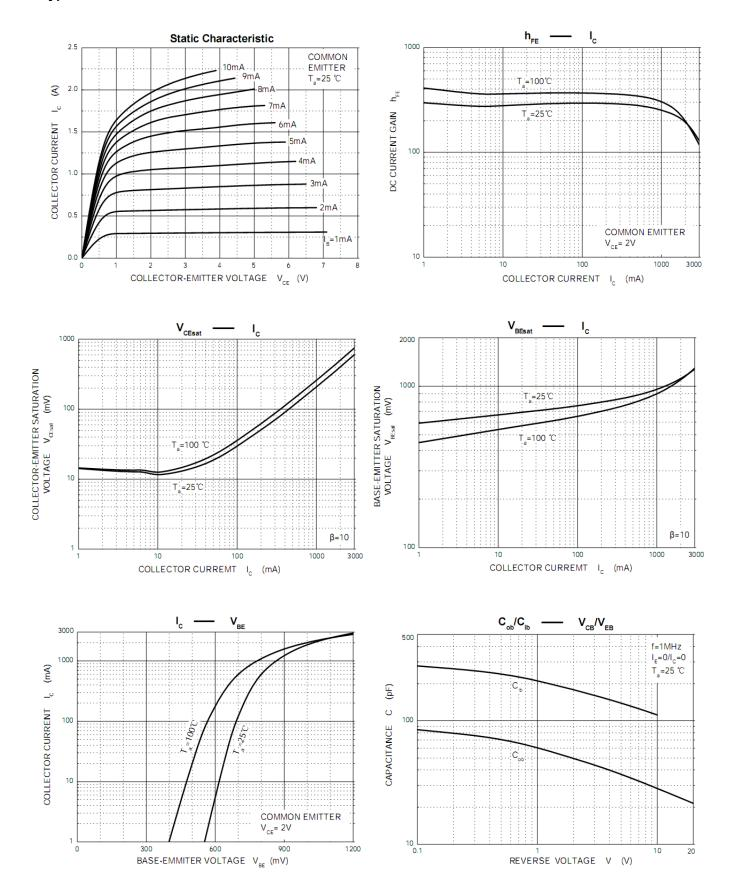
Maxmim Ratings (Ta=25 unless otherwise noted)

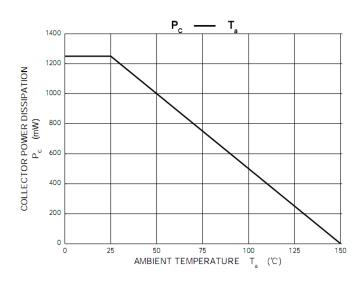
	<b>0</b> (		,
Symbol	Parameter	Value	Unit
V <sub>CBO</sub>	Collector-Base Voltage	40	V
V <sub>CEO</sub>	Collector-Emitter Voltage	30	V
V <sub>EBO</sub>	Emitter-Base Voltage	6	V
Ic	Collector Current -Continuous	3	Α
Pc	Collector Power Dissipation	1.25	W
T <sub>J</sub> ,T <sub>stg</sub>	Operation Junction and Storage Temperature Range	-55-150	°C

Electrcal Charcteristics (Ta=25 unless otherwise specified)

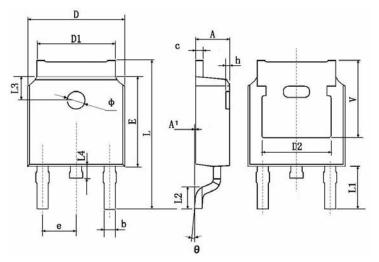
				<i></i>		1
Parameter	Symbol	Test conditions	Min	Тур	Max	Unit
Collector-base breakdown voltage	V(BR) <sub>CBO</sub>	$I_C = 100 \mu A, I_E = 0$	40			V
Collector-emitter breakdown voltage	V(BR) <sub>CEO</sub>	I <sub>C</sub> = 10mA, I <sub>B</sub> =0	30			V
Emitter-base breakdown voltage	V(BR) <sub>EBO</sub>	I <sub>E</sub> = 100μA, I <sub>C</sub> =0	6			V
Collector cut-off current	I <sub>CBO</sub>	V <sub>CB</sub> = 40 V, I <sub>E</sub> =0			1	μΑ
Collector cut-off current	I <sub>CEO</sub>	V <sub>CE</sub> = 30 V, I <sub>B</sub> =0			10	μΑ
Emitter cut-off current	I <sub>EBO</sub>	V <sub>EB</sub> = 6 V, I <sub>C</sub> =0			1	μΑ
DC current gain	h <sub>FE</sub>	V <sub>CE</sub> = 2 V, I <sub>C</sub> = 1A	60		400	
Collector-emitter saturation voltage	V <sub>CE (sat)</sub>	I <sub>C</sub> = 2A, I <sub>B</sub> = 0.2 A			0.5	V
Base-emitter saturation voltage	V <sub>BE (sat)</sub>	I <sub>C</sub> = 2A, I <sub>B</sub> = 0.2 A			1.5	V
Transition frequency	f⊤	V <sub>CE</sub> = 5V, I <sub>C</sub> =0.1A f =10MHz		90		MHz

### **Typical Characteristics**





## **TO-252-2L Package Information**



0	Dimensions In Millimeters		Dimensions In Inches		
Symbol	Min.	Max.	Min.	Max.	
Α	2.200	2.400	0.087	0.094	
A1	0.000	0.127	0.000	0.005	
b	0.660	0.860	0.026	0.034	
С	0.460	0.580	0.018	0.023	
D	6.500	6.700	0.256	0.264	
D1	5.100	5.460	0.201	0.215	
D2	0.483 TYP.		0.190 TYP.		
E	6.000	6.200	0.236	0.244	
е	2.186	2.386	0.086	0.094	
L	9.800	10.400	0.386	0.409	
L1	2.900 TYP.		0.114 TYP.		
L2	1.400	1.700	0.055	0.067	
L3	1.600 TYP.		0.063 TYP.		
L4	0.600	1.000	0.024	0.039	
Ф	1.100	1.300	0.043	0.051	
θ	0°	8°	0°	8°	
h	0.000	0.300	0.000	0.012	
V	5.350 TYP.		0.211 TYP.		

#### **Attention**

- Any and all HUA XUAN YANG ELECTRONICS products described or contained herein do not have specifications that can handle applications that require extremely high levels of reliability, such as life-support systems, aircraft's control systems, or other applications whose failure can be reasonably expected to result in serious physical and/or material damage. Consult with your HUA XUAN YANG ELECTRONICS representative nearest you before using any HUA XUAN YANG ELECTRONICS products described or contained herein in such applications.
- HUA XUAN YANG ELECTRONICS assumes no responsibility for equipment failures that result from using products at values that exceed, even momentarily, rated values (such as maximum ratings, operating condition ranges, or other parameters) listed in products specifications of any and all HUA XUAN YANG ELECTRONICS products described or contained herein.
- Specifications of any and all HUA XUAN YANG ELECTRONICS products described or contained herein stipulate the performance, characteristics, and functions of the described products in the independent state, and are not guarantees of the performance, characteristics, and functions of the described products as mounted in the customer's products or equipment. To verify symptoms and states that cannot be evaluated in an independent device, the customer should always evaluate and test devices mounted in the customer's products or equipment.
- HUA XUAN YANG ELECTRONICS CO.,LTD. strives to supply high-quality high-reliability products. However, any and all semiconductor products fail with some probability. It is possible that these probabilistic failures could give rise to accidents or events that could endanger human lives, that could give rise to smoke or fire, or that could cause damage to other property. When designing equipment, adopt safety measures so that these kinds of accidents or events cannot occur. Such measures include but are not limited to protective circuits and error prevention circuits for safe design, redundant design, and structural design.
- In the event that any or all HUA XUAN YANG ELECTRONICS products(including technical data, services) described or contained herein are controlled under any of applicable local export control laws and regulations, such products must not be exported without obtaining the export license from the authorities concerned in accordance with the above law.
- No part of this publication may be reproduced or transmitted in any form or by any means, electronic or mechanical, including photocopying and recording, or any information storage or retrieval system, or otherwise, without the prior written permission of HUA XUAN YANG ELECTRONICS CO.,LTD.
- Information (including circuit diagrams and circuit parameters) herein is for example only; it is not guaranteed for volume production.

  HUA XUAN YANG ELECTRONICS believes information herein is accurate and reliable, but no guarantees are made or implied regarding its use or any infringements of intellectual property rights or other rights of third parties.
- Any and all information described or contained herein are subject to change without notice due to product/technology improvement, etc. When designing equipment, refer to the "Delivery Specification" for the HUA XUAN YANG ELECTRONICS product that you intend to use.

# **X-ON Electronics**

Largest Supplier of Electrical and Electronic Components

Click to view similar products for Bipolar Transistors - BJT category:

Click to view products by HXY MOS manufacturer:

Other Similar products are found below:

BC559C MCH4017-TL-H MMBT-2369-TR BC546/116 NJVMJD148T4G NTE16 NTE195A IMX9T110 2N4401-A 2N4403 2N6728

2SA1419T-TD-H 2SA2126-E 2SB1204S-TL-E FMC5AT148 2N2369ADCSM 2N2907A 2N3904-NS 2N5769 2SC4618TLN CPH6501
TL-E MCH4021-TL-E Jantx2N5416 US6T6TR BAX18/A52R BC556/112 IMZ2AT108 MMST8098T146 UMX21NTR MCH6102-TL-E

TTA1452B,S4X(S 2N3879 NTE13 NTE282 NTE323 NTE350 NTE81 JANTX2N2920L JANTX2N3735 JANSR2N2222AUB

CMLT3946EG TR SNSS40600CF8T1G CMLT3906EG TR GRP-DATA-JANS2N2907AUB GRP-DATA-JANS2N2222AUA

MMDT3946FL3-7 2N4240 MSB30KH-13 2N2221AUB 2SD1815T-TL-E