

#### **FEATURES**

- Ideal for P.C. Board mounting
- High surge current capability
- High temperature soldering guaranteed 265°C /10
- seconds at 5 lbs (2.3kg) tension



**GBU** 

## **Package Marking and Ordering Information**

Product ID	Pack	Marking	Qty(PCS)
GBU25005-GBU2510	GBU		500



### MAXIMUM RATINGS (Ta=25 unless otherwise noted)

Parameter	Symbol	GBU 25005	GBU 2501	GBU 2502	GBU 2504	GBU 2506	GBU 2508	GBU 2510	unit
Maximum repetitive peak reverse voltage	VRRM	50	100	200	400	600	800	1000	V
Maximum RMS bridge input voltage	VRMS	35	70	140	280	420	560	700	V
Maximum DC blocking voltage	VDC	50	100	200	400	600	800	1000	V
Maximum average forward rectified output current at TA=100°C	IF(AV)	25 220 200							А
Peak forward surge current single sine-wave superimposed on rated load (JEDEC Method)	IFSM								А
Rating for fusing ( t<8.3ms)	I <sup>2</sup> t							A <sup>2</sup> sec	
Typical thermal resistance per element (1)	ReJA	2.2						°C/W	
Operating junction and storage temperature range	TJ, TSTG	-55 to + 150						c	

**Electrical Characteristics**Rating at 25°C ambient temperature unless otherwise specified. Resistive or Inductive load, 60Hz. For Capacitive load derate by 20 %.

Parameter	Symbol	GBU 25005	GBU 2501	GBU 2502	GBU 2504	GBU 2506	GBU 2508	GBU 2510	Unit
Maximum instantaneous forward voltage drop per leg at 10.0A	VF	1.05							V
Maximum DC reverse current at rated TA =25°C DC blocking voltage per element TA =125°C	IR	5.0 500						μΑ	

Notes: (1)Thermal resistance from Junction to Ambemt on P.C.board mounting.



# Rating and Characteristic Curves (TA=25°C Unless otherwise noted)

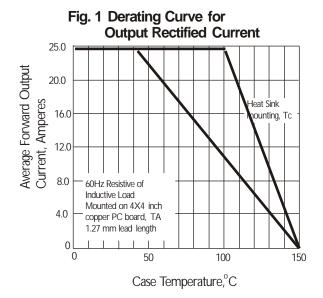


Fig. 3 Typical Instantaneous Forward Characteristics

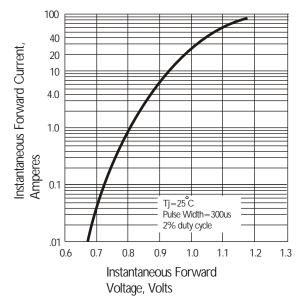


Fig. 2 Maximum Non-repetitive Peak Forward Surge Current

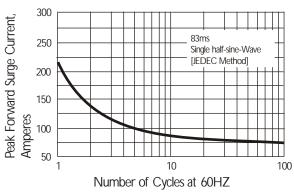


Fig. 4 Typical Reverse Characteristics

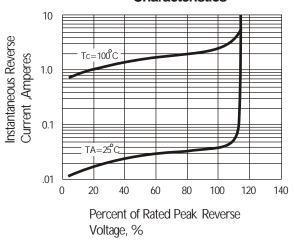
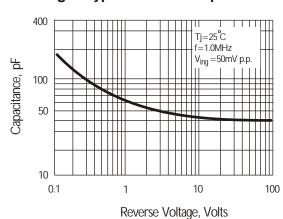
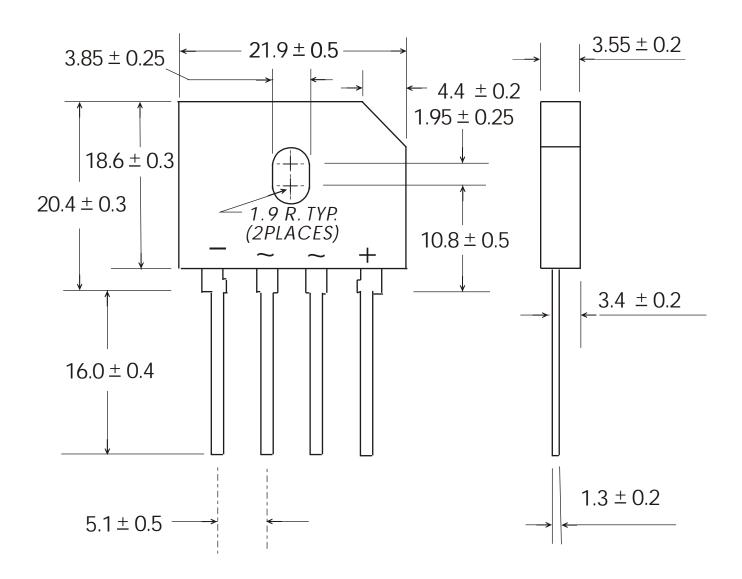


Fig. 5 Typical Junction Capacitance





## **GBU Package Outline Dimensions**



#### **Attention**

- Any and all HUA XUAN YANG ELECTRONICS products described or contained herein do not have specifications that can handle applications that require extremely high levels of reliability, such as life-support systems, aircraft's control systems, or other applications whose failure can be reasonably expected to result in serious physical and/or material damage. Consult with your HUA XUAN YANG ELECTRONICS representative nearest you before using any HUA XUAN YANG ELECTRONICS products described or contained herein in such applications.
- HUA XUAN YANG ELECTRONICS assumes no responsibility for equipment failures that result from using products at values that exceed, even momentarily, rated values (such as maximum ratings, operating condition ranges, or other parameters) listed in products specifications of any and all HUA XUAN YANG ELECTRONICS products described or contained herein.
- Specifications of any and all HUA XUAN YANG ELECTRONICS products described or contained herein stipulate the performance, characteristics, and functions of the described products in the independent state, and are not guarantees of the performance, characteristics, and functions of the described products as mounted in the customer's products or equipment. To verify symptoms and states that cannot be evaluated in an independent device, the customer should always evaluate and test devices mounted in the customer's products or equipment.
- HUA XUAN YANG ELECTRONICS CO.,LTD. strives to supply high-quality high-reliability products. However, any and all semiconductor products fail with some probability. It is possible that these probabilistic failures could give rise to accidents or events that could endanger human lives, that could give rise to smoke or fire, or that could cause damage to other property. When designing equipment, adopt safety measures so that these kinds of accidents or events cannot occur. Such measures include but are not limited to protective circuits and error prevention circuits for safe design, redundant design, and structural design.
- In the event that any or all HUA XUAN YANG ELECTRONICS products(including technical data, services) described or contained herein are controlled under any of applicable local export control laws and regulations, such products must not be exported without obtaining the export license from the authorities concerned in accordance with the above law.
- No part of this publication may be reproduced or transmitted in any form or by any means, electronic or mechanical, including photocopying and recording, or any information storage or retrieval system, or otherwise, without the prior written permission of HUA XUAN YANG ELECTRONICS CO.,LTD.
- Information (including circuit diagrams and circuit parameters) herein is for example only; it is not guaranteed for volume production.

  HUA XUAN YANG ELECTRONICS believes information herein is accurate and reliable, but no guarantees are made or implied regarding its use or any infringements of intellectual property rights or other rights of third parties.
- Any and all information described or contained herein are subject to change without notice due to product/technology improvement, etc. When designing equipment, refer to the "Delivery Specification" for the HUA XUAN YANG ELECTRONICS product that you intend to use.

# **X-ON Electronics**

Largest Supplier of Electrical and Electronic Components

Click to view similar products for Bridge Rectifiers category:

Click to view products by HXY MOS manufacturer:

Other Similar products are found below:

MB2510 MB252 MB356G MB358G GBJ1504-BP GBU10B-BP GBU15K-BP GBU4A-BP GBU4D-BP GBU6B-E3/45 DB101-BP DF01
DF10SA-E345 BU1508-E3/45 BU1510-E3/45 KBPC50-10S RS405GL-BP GBJ1502-BP GBU6M GSIB1520-E3/45 36MB140A TB102M
MB1510 MB86 TL401G MDA920A2 TU602 TU810 MP5010W-BP MP501W-BP MP502-BP BR84DTP204 BU1508-E3/51 KBPC25-02
VS-110MT120KPBF VS-2KBB60 VS-60MT120KPBF VS-60MT80KPBF DB105-BP DF1510S VS-40MT160PAPBF VISKBU8K-E4/51
36MT100 GBU4G-BP GBU6B-E3/51 DF15005S-E3/77 GSIB15A80-E3/45 DB104-BP D3SB60 TB354