

FEATURES

- Average Forward Current:I_{F(AV)}=1A
- Polarity: Color band denotes cathode

Package Marking and Ordering Information

Product ID	Pack	Marking	Qty(PCS)			
M1-M7	SMA	M *	2000			





MAXIMUM RATINGS (Ta=25 unless otherwise noted)

	Symbol	Unit	Test Conditions	M							
ltem				1	2	3	4	5	6	7	
Repetitive Peak Reverse Voltage	V_{RRM}	V		50	100	200	400	600	800	1000	
Maximum RMS Voltage	V _{RMS}	٧		35	70	140	280	420	560	700	
Average Forward Current	I _{F(AV)}	Α	60Hz Half-sine wave , Resistance load , T _L =75 ℃	1.0							
Surge(Non-repetitive)Forward Current	I _{FSM}	Α	60Hz Half-sine wave , 1 cycle,Ta=25℃	30							
Operation Junction and Storage Temperature Range	T _J ,T _{STG}	°C		-55 ~ +150							

ELECTRICAL CHARACTERISTICS (T =25 unless otherwise specified)

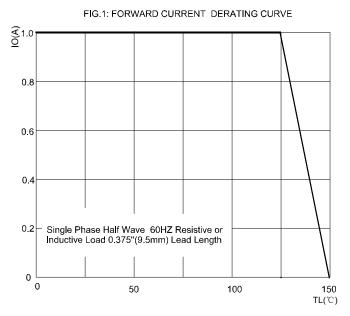
_	Symbol Unit					M						
Item			Test Condition		1	2	3	4	5	6	7	
Peak Forward Voltage	V_{F}	V	I _F =1.0A			1.0						
Peak Reverse Current	I _{RRM1}		\/ - \/	T _a =25℃				5				
	I _{RRM2}	μA	$V_{RM}=V_{RRM}$	T _a =125℃				50				
Thermal	$R_{\theta_{J-A}}$	· °C/W	Between juncti	on and ambient	55							
Resistance(Typical)	$R_{\theta J-L}$	C7 VV	Between junction and terminal					25				

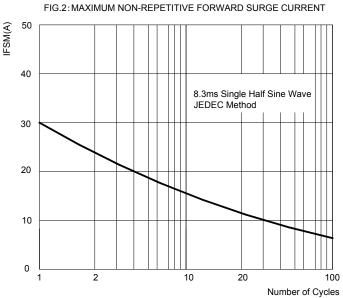
Notes:

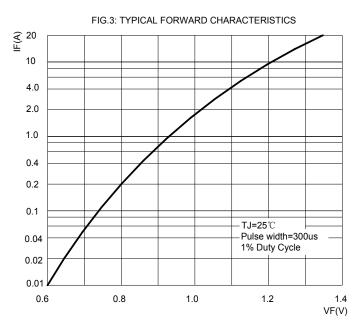
Thermal resistance from junction to ambient and from junction to lead mounted on P.C.B. with 0.2" \times 0.2" (5.0 mm \times 5.0 mm) copper pad areas

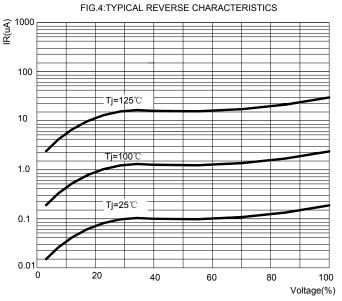


Typical Characteristics



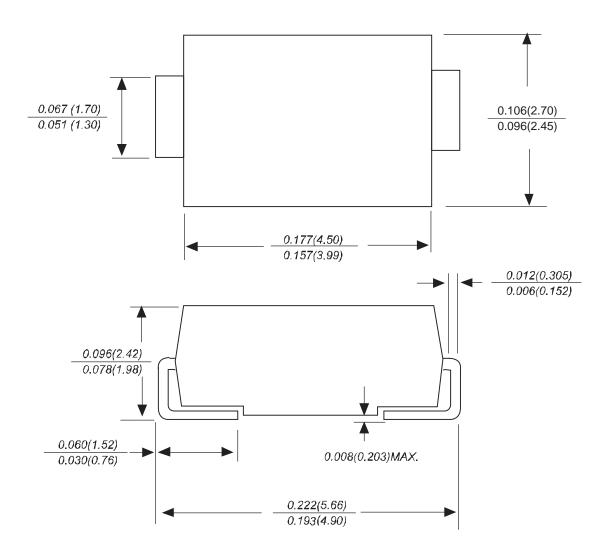








SMA Package Outline Dimensions



Dimensions in inches and (millimeters)



Attention

- Any and all HUA XUAN YANG ELECTRONICS products described or contained herein do not have specifications that can handle applications that require extremely high levels of reliability, such as life-support systems, aircraft's control systems, or other applications whose failure can be reasonably expected to result in serious physical and/or material damage. Consult with your HUA XUAN YANG ELECTRONICS representative nearest you before using any HUA XUAN YANG ELECTRONICS products described or contained herein in such applications.
- HUA XUAN YANG ELECTRONICS assumes no responsibility for equipment failures that result from using products at values that exceed, even momentarily, rated values (such as maximum ratings, operating condition ranges, or other parameters) listed in products specifications of any and all HUA XUAN YANG ELECTRONICS products described or contained herein.
- Specifications of any and all HUA XUAN YANG ELECTRONICS products described or contained herein stipulate the performance, characteristics, and functions of the described products in the independent state, and are not guarantees of the performance, characteristics, and functions of the described products as mounted in the customer's products or equipment. To verify symptoms and states that cannot be evaluated in an independent device, the customer should always evaluate and test devices mounted in the customer's products or equipment.
- HUA XUAN YANG ELECTRONICS CO.,LTD. strives to supply high-quality high-reliability products. However, any and all semiconductor products fail with some probability. It is possible that these probabilistic failures could give rise to accidents or events that could endanger human lives, that could give rise to smoke or fire, or that could cause damage to other property. When designing equipment, adopt safety measures so that these kinds of accidents or events cannot occur. Such measures include but are not limited to protective circuits and error prevention circuits for safe design, redundant design, and structural design.
- In the event that any or all HUA XUAN YANG ELECTRONICS products(including technical data, services) described or contained herein are controlled under any of applicable local export control laws and regulations, such products must not be exported without obtaining the export license from the authorities concerned in accordance with the above law.
- No part of this publication may be reproduced or transmitted in any form or by any means, electronic or mechanical, including photocopying and recording, or any information storage or retrieval system, or otherwise, without the prior written permission of HUA XUAN YANG ELECTRONICS CO.,LTD.
- Information (including circuit diagrams and circuit parameters) herein is for example only; it is not guaranteed for volume production.

 HUA XUAN YANG ELECTRONICS believes information herein is accurate and reliable, but no guarantees are made or implied regarding its use or any infringements of intellectual property rights or other rights of third parties.
- Any and all information described or contained herein are subject to change without notice due to product/technology improvement, etc. When designing equipment, refer to the "Delivery Specification" for the HUA XUAN YANG ELECTRONICS product that you intend to use.

X-ON Electronics

Largest Supplier of Electrical and Electronic Components

Click to view similar products for Diodes - General Purpose, Power, Switching category:

Click to view products by HXY MOS manufacturer:

Other Similar products are found below:

MCL4151-TR3 MMBD3004S-13-F RD0306T-H 1N3611 NTE156A NTE574 NTE6244 1SS193,LF 1SS400CST2RA SDAA13

SHN2D02FUTW1T1G LS4151GS08 1N4449 1N456A 1N4934-E3/73 1N914BTR RFUH20TB3S D291S45T BAV300-TR BAW56DWQ
7-F BAW75-TAP MM230L-CAA IDW40E65D1 JAN1N3600 JAN1N4454UR-1 LL4151-GS18 SMMSD4148T3G BYW95B/A52A

NSVDAN222T1G CDSZC01100-HF LL4150-M-08 1N4454-TR BAV70HDW-7 BAS28-7 JANTX1N6640 BAW56HDW-13 BAS28 TR

VS-HFA04SD60STR-M3 NSVM1MA152WKT1G 1SS388-TP RGP30D-E3/73 VS-8EWF02S-M3 BAV99TQ-13-F BAV99HDW-13

MMDB30-E28X IDP20C65D2XKSA1 LS4148 IDV15E65D2 NSVM1MA152WAT1G HN4D02JU(TE85L,F)