

#### **FEATURES**

- Average Forward Current:I<sub>F(AV)</sub>=3A
- Polarity: Color band denotes cathode



**SMC** 

### **Package Marking and Ordering Information**

Product ID	Pack	Marking	Qty(PCS)			
SS32-SS310	SMC	SS3*	2000			



★:From 2-10

### MAXIMUM RATINGS (Ta=25 unless otherwise noted)

14	Symbol	Unit	Test Conditions	SS3								
Item				2	3	4	5	6	8	9	10	
Repetitive Peak Reverse Voltage	$V_{RRM}$	V		20	30	40	50	60	80	90	100	
Maximum RMS Voltage	V <sub>RMS</sub>	V		14	21	28	35	42	56	63	70	
Average Forward Current	I <sub>F(AV)</sub>	А	60Hz Half-sine wave, Resistance load, FIG.1	3.0								
Surge(Non-repetitive)Forward Current	I <sub>FSM</sub>	А	60Hz Half-sine wave, 1 cycle, Ta=25°C	80								
Junction Temperature	TJ	$^{\circ}$		-5	-55~+125 -55~+150							
Storage Temperature	T <sub>STG</sub>	$^{\circ}\!\mathbb{C}$		-55 ~ <b>+</b> 150								

# ELECTRICAL CHARACTERISTICS (Ta=25 unless otherwise specified)

Item	Symbol	Unit	Test Condition		SS3								
					2	3	4	5	6	8	9	10	
Peak Forward Voltage	V <sub>F</sub>	٧	I <sub>F</sub> =		0.55 0.70			0.85					
Peak Reverse Current	I <sub>RRM1</sub>	mA	V <sub>RM</sub> =V <sub>RRM</sub>	T <sub>a</sub> =25°C		0.1					0.02		
	I <sub>RRM2</sub>	IIIA		T <sub>a</sub> =100°C			5			2			
Thermal	$R_{\theta J-A}$	R <sub>0,J-A</sub> Between junction and ambient 60											
Resistance(Typical)	R <sub>θJ-L</sub>	W	Between junct	20									

#### Notes:

Thermal resistance from junction to ambient and from junction to lead mounted on P.C.B. with 0.27" x 0.27" (7.0 mm x 7.0 mm) copper pad areas



#### **Typical Characteristics**

FIG.1-TYPICAL FORWARD CURRENT DERATING CURVE

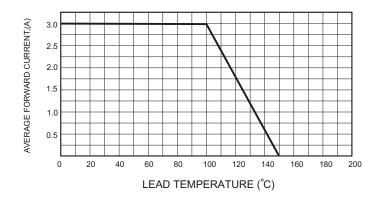


FIG.3-MAXIMUM NON-REPETITIVE FORWARD SURGE CURRENT

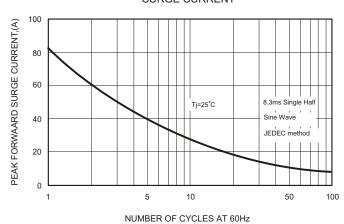


FIG.4-TYPICAL JUNCTION CAPACITANCE

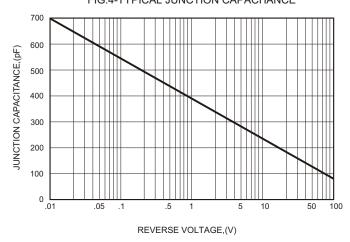


FIG.2-TYPICAL FORWARD

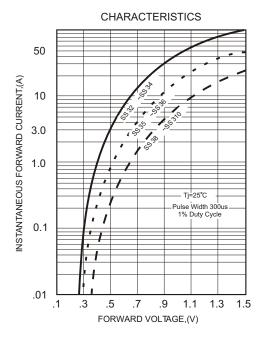
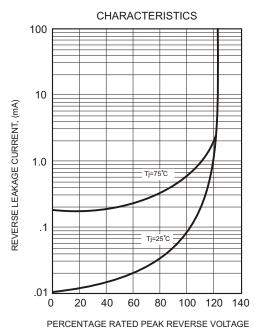
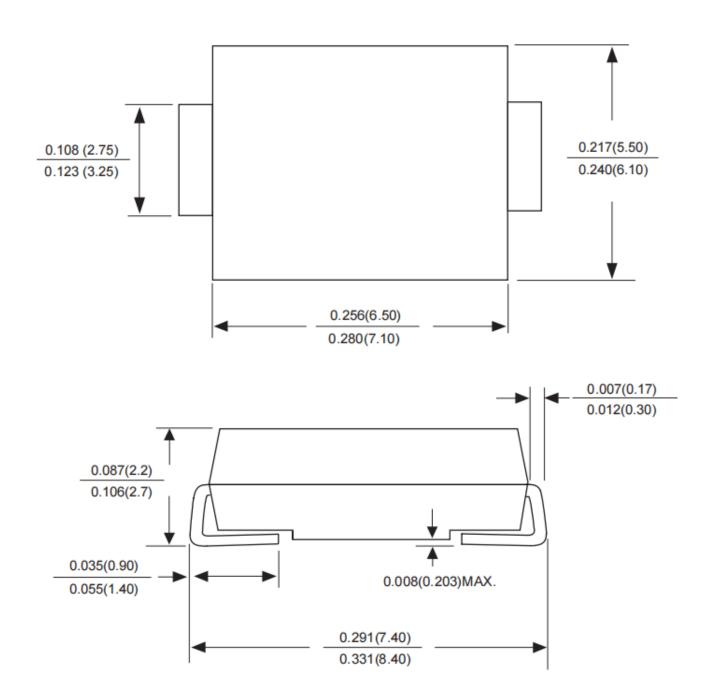


FIG.5 - TYPICAL REVERSE





## **SMC Package Outline Dimensions**



Dimensions in inches and (millimeters)



#### **Attention**

- Any and all HUA XUAN YANG ELECTRONICS products described or contained herein do not have specifications that can handle applications that require extremely high levels of reliability, such as life-support systems, aircraft's control systems, or other applications whose failure can be reasonably expected to result in serious physical and/or material damage. Consult with your HUA XUAN YANG ELECTRONICS representative nearest you before using any HUA XUAN YANG ELECTRONICS products described or contained herein in such applications.
- HUA XUAN YANG ELECTRONICS assumes no responsibility for equipment failures that result from using products at values that exceed, even momentarily, rated values (such as maximum ratings, operating condition ranges, or other parameters) listed in products specifications of any and all HUA XUAN YANG ELECTRONICS products described or contained herein.
- Specifications of any and all HUA XUAN YANG ELECTRONICS products described or contained herein stipulate the performance, characteristics, and functions of the described products in the independent state, and are not guarantees of the performance, characteristics, and functions of the described products as mounted in the customer's products or equipment. To verify symptoms and states that cannot be evaluated in an independent device, the customer should always evaluate and test devices mounted in the customer's products or equipment.
- HUA XUAN YANG ELECTRONICS CO.,LTD. strives to supply high-quality high-reliability products. However, any and all semiconductor products fail with some probability. It is possible that these probabilistic failures could give rise to accidents or events that could endanger human lives, that could give rise to smoke or fire, or that could cause damage to other property. When designing equipment, adopt safety measures so that these kinds of accidents or events cannot occur. Such measures include but are not limited to protective circuits and error prevention circuits for safe design, redundant design, and structural design.
- In the event that any or all HUA XUAN YANG ELECTRONICS products(including technical data, services) described or contained herein are controlled under any of applicable local export control laws and regulations, such products must not be exported without obtaining the export license from the authorities concerned in accordance with the above law.
- No part of this publication may be reproduced or transmitted in any form or by any means, electronic or mechanical, including photocopying and recording, or any information storage or retrieval system, or otherwise, without the prior written permission of HUA XUAN YANG ELECTRONICS CO.,LTD.
- Information (including circuit diagrams and circuit parameters) herein is for example only; it is not guaranteed for volume production.

  HUA XUAN YANG ELECTRONICS believes information herein is accurate and reliable, but no guarantees are made or implied regarding its use or any infringements of intellectual property rights or other rights of third parties.
- Any and all information described or contained herein are subject to change without notice due to product/technology improvement, etc. When designing equipment, refer to the "Delivery Specification" for the HUA XUAN YANG ELECTRONICS product that you intend to use.

# **X-ON Electronics**

Largest Supplier of Electrical and Electronic Components

Click to view similar products for Schottky Diodes & Rectifiers category:

Click to view products by HXY MOS manufacturer:

Other Similar products are found below:

MA4E2039 MA4E2508M-1112 MBR0530L-TP MBR10100CT-BP MBR1545CT MMBD301M3T5G RB160M-50TR

BAS16E6433HTMA1 BAS 3010S-02LRH E6327 BAT 54-02LRH E6327 IDL02G65C5XUMA1 NSR05F40QNXT5G NSVR05F40NXT5G

NTE555 JANS1N6640 SB07-03C-TB-H SK310-T SK33A-TP SK34B-TP SS3003CH-TL-E PDS3100Q-7 GA01SHT18

CRS10I30A(TE85L,QM MA4E2501L-1290 MBRB30H30CT-1G JANTX1N5712-1 SB007-03C-TB-E SK33B-TP SK35A-TP SK38B-LTP

NTE505 NTSB30U100CT-1G VS-6CWQ10FNHM3 CRG04(T5L,TEMQ) ACDBA1100LR-HF ACDBA1200-HF ACDBA240-HF

ACDBA3100-HF CDBQC0530L-HF ACDBA260LR-HF ACDBA1100-HF MA4E2502L-1246 10BQ015-M3/5BT 10BQ060-M3/5BT

NRVB130LSFT1G CRS08TE85LQM PMAD1108-LF B120Q-13-F 1N5819T-G B0530WSQ-7-F