LF2B Series

Key features:

Wide range of input voltages (100 - 240V AC) and DC-battery compatible 12/24V DC are available. Slim units can be used in many applications and installations where space is limited. Rated IP65 (protection from water and dust) LF2B is great for environments where water is sprayed.

- Slim units: 40mm (w) x 29mm (h). Using mounting brackets, one-step installation in a narrow space is possible.
- Five Lengths (210/330/580/830/1,080mm) are offered to meet space requirements and illumination coverages.
- Bright and clear white LED illuminates the shapes and colors of target objects. (LF2B illuminance is approximately 25% higher than the LF1B.)
- Two covers: clear or white



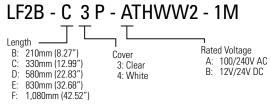


*UL applies for DC units only.

Part Numbers

Illumination Color	White							
	Clear	Cover	White Cover					
External appearance								
Rated Voltage	100 - 240V AC 12V/24V DC		100-240V AC	12V/24V DC				
LF2B-B (210mm)	LF2B-B3P-ATHWW2-1M	LF2B-B3P-BTHWW2-1M	LF2B-B4P-ATHWW2-1M	LF2B-B4P-BTHWW2-1M				
LF2B-C (330mm)	LF2B-C3P-ATHWW2-1M	LF2B-C3P-BTHWW2-1M	LF2B-C4P-ATHWW2-1M	LF2B-C4P-BTHWW2-1M				
LF2B-D (580mm)	LF2B-D3P-ATHWW2-1M	LF2B-D3P-BTHWW2-1M	LF2B-D4P-ATHWW2-1M	LF2B-D4P-BTHWW2-1M				
LF2B-E (830mm)	LF2B-E3P-ATHWW2-1M		LF2B-E4P-ATHWW2-1M					
LF2B-F (1,080mm)	LF2B-F3P-ATHWW2-1M		LF2B-F4P-ATHWW2-1M					

Part Number Structure





DC12V/24V Length: B (210mm), C (330mm), D (580mm) only



Accessories

Item	Part Number	Remarks
Mounting Bracket (U-shape)	LF9Z-1SB21	Comes with the product (see Note below)
Mounting Bracket (L-shape)	LF9Z-1SB22	Order separately



LF2B-B and -C includes 2 pieces of brackets each; LF2B-E 3 pieces, and LF2B-F 4 pieces each.

General Specifications

Model		LF2B-B (210mm)	LF2B-C (330mm)	LF2B-D (580mm)	LF2B-E (830mm)	LF2B-F (1,080mm)			
Rated Voltage		100-240V AC 50/60Hz (Voltage range: 90-264V AC)							
		12V/24V DC (Voltage range: 10.8-30V DC)							
Input Current (typical)	AC100~240V	33mA	67mA	96mA	149mA	226mA			
(at the rated voltage) 1	DC12V/24V	215mA	409mA	880mA		_			
Rated Power	AC100~240V	3.8W	7.5W	9.2W	14.3W	21.8W			
(at the rated voltage)	DC12V/24V	2.6W	4.9W	10.6W		_			
Insulation Resistance		100M Ω minimum (500V DC megger)							
Dialogaria Caronath	AC100~240V	AC2,000V							
Dielectric Strength	DC12V/24V	AC1,000V –							
Vibration Resistance		Frequency 5 - 55 Hz, Amplitude 0.17mm, speed acceleration 20m/s², 3 directions, 2 hours each							
Shock Resistance		300m/s², 6 directions, 5 times each							
Operating Temperature		−30 to +55°C (no freezing)							
Operating Humidity		45 to 85% RH (no condensation)							
Storage Temperature		−35 to +70°C (no freezing)							
Operating Atmosphere		No corrosive gases							
Life ²		40,000 hours (Ta = 25°C) (The total illumination life in which the brightness maintains a minimum of 70% of the initial value.)							
Degree of Protection		IP65 (IEC 60529)							
Material		Front Cover: Polycarbonate Resin; End Cover/Cable Gland: Polyamide Resin; Cable: PVC sheathing (24AWG)							
Woight (approx.)	AC100~240V	200g	255g	400g	520g	645g			
Weight (approx.)	DC12V/24V	175g	235g	370g		-			



LED Optical Specifications

· · · · · · · · · ·										
Illumination Color	White									
Color Temperature/ Dominant Wavelength (typ.)		5,500K								
Part Number	LF2B-B (210mm)		LF2B-C (330mm)		LF2B-D (580mm)		LF2B-E (830mm)		LF2B-F (1,080mm)	
Luminus Flux	180 lm		360 lm		720 lm		1,080 lm		1,440 lm	
Illumination Surface	Clear	Diffused	Clear	Diffused	Clear	Diffused	Clear	Diffused	Clear	Diffused
Reference Brightness (typ.) at 0.5m	230 lx	215 lx	425 lx	390 lx	710 lx	645 lx	930 lx	835 lx	1,160 lx	1,040 lx



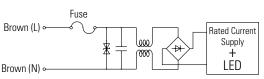
Note: Due to the variability of LED modules, products with same model number may vary slightly in illumination color and luminance.

AC100V input for AC100 - 240V; DC12V input for DC12V/24V
 LED life is dependent on the operating environment and conditions.

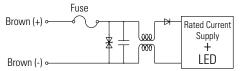
Illuminance Charts (Clear light at 0.5m)



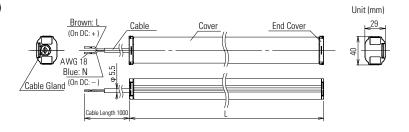
AC100~240V





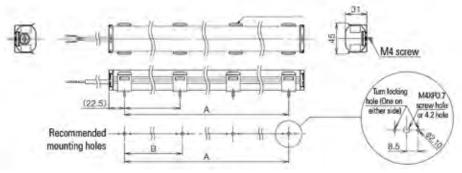


Dimensions (mm)

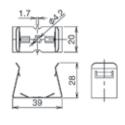


Part Number	L (mm)	Inch	
LF2B-B□P-◇THWW2-1M	210	8.27	
LF2B-C□P-◇THWW2-1M	330	12.99	
LF2B-D□P-◇THWW2-1M	580	22.83	
LF2B-E□P-◇THWW2-1M	830	32.68	
LF2B-F□P-◇THWW2-1M	1,080	42.52	

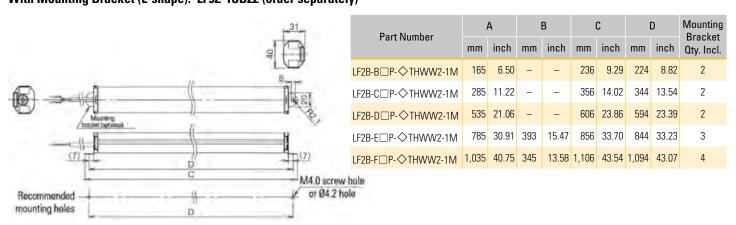
With Mounting Bracket (U-shape): LF9Z-1SB21 (Included in each unit)



Mounting Bracket LF9Z-1SB21



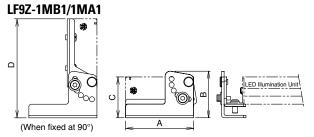
With Mounting Bracket (L-shape): LF9Z-1SB22 (order separately)



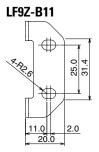
Accessories

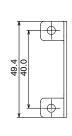


Dimensions (mm)

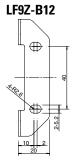


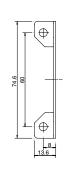
Part No.	Α		В		С		D	
Part No.	mm	inch	mm	inch	mm	inch	mm	inch
LF9Z-1MB1	27.5	1.08	35.2	1.39	27	1.06	50.5	1.99
LF9Z-1MA1	55	2.17	37.9	1.49	33	1.30	80	3.15





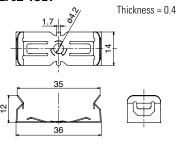




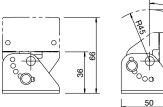


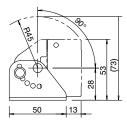


LF9Z-1SE1

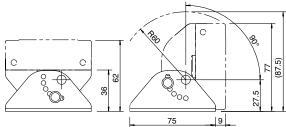


LF9Z-1MDE1





LF9Z-1MDF1



Safety Precautions

- To avoid electric shock, fire, or malfunction do not disassemble, repair, or modify the unit.
- Turn power off before wiring. To prevent electric shock or damage, ensure wiring is correct.
- Do not stare directly into the LF1B-N unit while it is lit, and do not project the light towards other people, as their eyes may be injured.
- The LF1B-N is a general-purpose industrial electric device. Do not use with electronic equipment which may cause harm or injury to anyone in case a malfunction or failure occurs.
- Please adhere to the operating temperature specification. A rise in internal temperature may damage the product.

Instructions

- LED modules may vary slightly in color and brightness.
- Before designing equipment and powering up units, confirm the specifications described in the instruction sheet.
- Apply voltage within the rated values, otherwise the LED elements may be damaged.
- The unit is vulnerable to static electricity. Take sufficient measures for protection against static electricity and voltage surges.
- · Make sure that the unit is not dropped during transportation, installation, and operation, otherwise damage may result.
- Do not pull or push the cable, otherwise damage may result. Allow sufficient slack to the cable while wiring.
- Do not apply excessive force. Do not leave a damaged unit unattended or use a damaged unit.
- Ensure the correct operating temperature, as rise in internal temperature may result in damage to the unit.
- Do not use or store in a location subject to vibration and shock.
- Do not use in the following locations:
 - Exposure to direct sunlight, near heaters, high temperatures
 - Subject to chemicals, and corrosive gases
 - Cold storage warehouses (make sure that no freezing occurs)
 - Places with high humidity such as basements and greenhouses
- Do not loosen screws, otherwise, the protection characteristics will be impaired.
- To clean the cover use a soft cloth with water or neutral detergent. Do not use solvents such as thinners, benzene, or alkaline, otherwise discoloration, deterioration, or decrease in strength may occur.
- The edge of the cable sheath is not waterproof. Moisture may be drawn in to the unit if water splashes directly onto the cable sheath.



X-ON Electronics

Largest Supplier of Electrical and Electronic Components

Click to view similar products for LED Bars and Arrays category:

Click to view products by Idec manufacturer:

Other Similar products are found below:

SSA-LXB10GW-18751 SSA-LXB10YW SSA-LXH1025IIG7XXD LTL-2450Y CSS-414G-11 SSA-LXB10IW SSB-LX2301SIW TOS4102BR-N SSA-LXB10-IYG8W-1 ADI-AL4554-470 LPB-R0112051S SSA-LXB525-IIG3I1D DI-5GWB LTA-1000E LTL-57173HR

HLMP-2655-EF000 HLMP-2820-FG000 KB-2600ID L-875/4IDT L-875/4SRDT DC10EGWA LF1B-NC3P-2THWW2-3M LTL-2500G

LTL-2685HR SSA-LXB10GW LTA-1000HR HLMP-2685 HLMP-2400 HLMP-2300 L-875/4YDT SSB-LXH100SRW SSB-LX2620IW

SSB-LX2400YW LPB-S01110101S DC10SURKWA DF3CGKD LF1B-NA4P-2THWW2-3M LF1B-NB3P-2THWW2-3M KB2450SYKW

KB2550CGKD KB2835CGKD L-1043IDT L-1043YDT L-835/2GDT HLCP-B100 HLMP-2450 HLCP-H100 HLMP-2300-EF000 HLMP-2400-EF000 HLMP-2500