

Series PVT322APbF

Microelectronic Power IC

HEXFET[®] Power MOSFET Photovoltaic Relay Dual Pole, Normally Open, 0-250V, 170mA AC/DC


General Description

The PVT322A Series Photovoltaic Relay is a dualpole, normally open solid-state relay that can replace electromechanical relays in many applications. It utilizes International Rectifier's HEXFET power MOSFET as the output switch, driven by an integrated circuit photovoltaic generator of novel construction. The output switch is controlled by radiation from a GaAlAs light emitting diode (LED) which is optically isolated from the photovoltaic generator.

Series PVT322A Relays are packaged in an 8-pin, molded DIP package with either thru-hole or surface mount (gull-wing) terminals. It is available in standard plastic shipping tubes or on tape-and-reel. Please refer to Part Identification information opposite.

Features

- HEXFET Power MOSFET output
- Bounce-free operation
- 4,000 VRMs I/O isolation
- Linear AC/DC operation
- Solid-State Reliability
- UL Recognized



Applications

- On/Off Hook switch
- Tip and Ring Line switching
- General switching

Part Identification

PVT322APbF	thru-hole
PVT322ASPbF	Surface-mount
PVT322AS-TPbF	Surface-mount,
	Tape and Reel

(HEXFET is the registered trademark for International Rectifier Power MOSFETs)

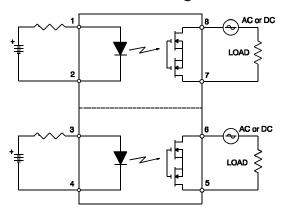


Electrical Specifications (-40°C \leq T_A \leq +85°C unless otherwise specified)

INPUT CHARACTERISTICS	Limits	Units
Minimum Control Current (See figure1)	2.0	mA
Maximum Control Current for Off-State Resistance @TA=+25°C	0.4	mA
Control Current Range (Caution: current limit input LED, see figure 5)	2.0 to 25	mA
Maximum Reverse Voltage	6.0	V
OUTPUT CHARACTERISTICS	Limits	Units
Operating Voltage Range	0 to ±250	V(DC or AC peak)
Maximum Load Current @ T _A =+40°C		
5mA Control (See figure 1) (single and dual channel operation)	170	mA
Maximum Peak Load Current (10ms maximum duration)		
(single and dual channel operation)	500	mA
Maximum On-State Resistance @T _A =+25°C		
For 50mA Pulsed load, 5mA Control (see figure 3)	8	Ω
Maximum Off-State Leakage @T _A =+25°C, ±250V (see figure 4)	1.0	μA
Maximum Turn-On Time @T _A =+25°C (see figure 6)	3.0	ms
For 50mA, 100 V _{DC} load, 5mA Control		
Maximum Turn-Off Time @T _A =+25°C (see figure 6)	0.5	ms
For 50mA, 100 V _{DC} load, 5mA Control		
Maximum Output Capacitance @ 50V _{DC}	50	pF
GENERAL CHARACTERISTICS	Limits	Units
Minimum Dielectric Strength, Input-Output	4000	V _{RMS}
Minimum Dielectric Strength, Pole-to-Pole	1000	V _{DC}
Minimum Insulation Resistance, Input-Output, @T _A =+25°C, 50%RH, 100V _{DC}	1012	Ω
Maximum Capacitance, Input-Output	1.0	pF
Maximum Pin Soldering Temperature (10 seconds maximum)	+260	
Ambient Temperature Range: Operating	-40 to +85	°C
Storage	-40 to +100	

International Rectifier does not recommend the use of this product in aerospace, avionics, military or life support applications. Users of this International Rectifier product in such applications assume all risks of such use and indemnify International Rectifier against all damages resulting from such use.

Connection Diagram





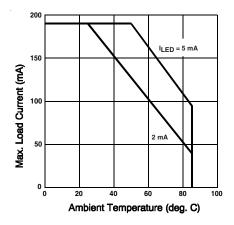


Figure 1. Typical Current Derating Curve

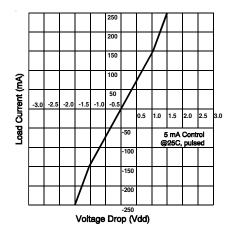


Figure 2. Linearity Characteristics

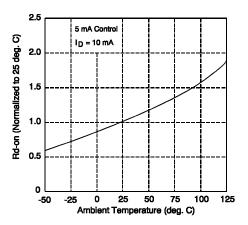


Figure 3. Typical Normalized On-Resistance

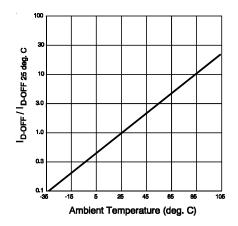


Figure 4. Typical Normalized Off-State Leakage

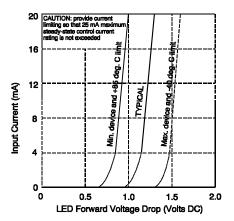


Figure 5. Input Characteristics (Current Controlled)

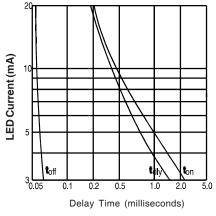


Figure 6. Typical Delay Times

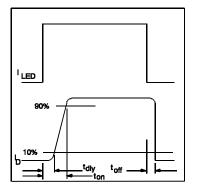


Figure 7. Delay Time Definitions

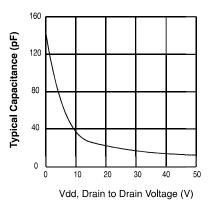
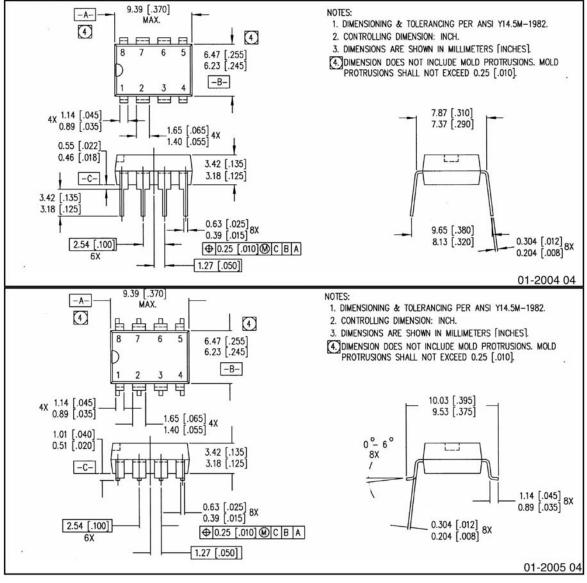


Figure 8. Typical Output Capacitance



Case Outlines



Note: For the most current drawing please refer to IR website at: http://www.irf.com/package/

$\textbf{Qualification information}^{\dagger}$

Qualification laval	Industrial		
Qualification level	(per JEDEC JESD47I ⁺⁺ guidelines)		
Maiatura Sanaitivity	PVT322APbF	N/A	
Moisture Sensitivity	PVT322ASPbF	MSL4	
Level	PVT322AS-TPbF	(per JEDEC J-STD-020E & JEDEC J-STD-033C ^{††})	
RoHS compliant	Yes		

† Qualification standards can be found at International Rectifier's web site: http://www.irf.com/product-info/reliability

tt Applicable version of JEDEC standard at the time of product release

Revision History

Date	Comments
6/2/2015	 Added Qualification Information Table on page 6
0/2/2015	 Updated data sheet with new IR corporate template



IR WORLD HEADQUARTERS: 101 N. Sepulveda Blvd., El Segundo, California 90245, USA Data and specifications subject to change without notice To contact International Rectifier, please visit <u>http://www.irf.com/whoto-call/</u>

X-ON Electronics

Largest Supplier of Electrical and Electronic Components

Click to view similar products for Solid State Relays - PCB Mount category:

Click to view products by Infineon manufacturer:

Other Similar products are found below :

M86F-2W M90F-2Y G2-1A07-ST G2-1A07-TT G2-1B02-TT G2-DA06-ST 923812OCAS PLA134S DS11-1005 AQH3213J AQV212J AQY412EHAJ EFR1200480A150 901-7 LCA220 LCB110S 1618400-5 SR75-1ST AQH2213AJ AQV112KLJ AQV212AJ AQV212SXJ AQV238AD01 AQW414TS AQY221N2SYD01 AQY221R2VJ AQY275AXJ AQY414SXE01 G2-1A02-ST G2-1A03-ST G2-1A03-TT G2-1A05-ST G2-1A06-TT G2-1A23-TT G2-1B01-ST G2-1B01-TT G2-1B02-ST G2-DA03-ST G2-DA03-TT G2-DA06-TT CPC1333GR 3-1617776-2 CTA2425 TLP3131(F) LBA110S LBB110S LCA110LSTR LCB126S WPPM-0626D WPPM-3526D