
Resistors TaNFilm[®] Precision SIP Network Commercial and MIL Qualified

4700 Series

- Inherent reliability
- MIL-PRF-83401 qualified
- Custom configuration available
- Bonded leads not susceptible to solder reflow problems
- Absolute tolerance to ±0.1% ratio accuracy to ±0.01%
- Absolute TCR to ±15ppm/°C TC tracking to ±5ppm/°C





All Pb-free parts comply with EU Directive 2011/65/EU amended by (EU) 2015/863 (RoHS3)

The IRC 4700 Series is the ultimate combination of precision performance, reliability, and long term stability in a low profile, TaNFilm[®] SIP package. Rugged welded lead construction combined with the inherent passivation characteristics of tantalum nitride ensure superior ongoing performance over the installed life of the part.

Visit our website to view a graphical demonstration of IRC's TaNFilm reliability and performance features.

Commercial Product Capability Data

Schematic	Resistance Range (Ω)	Absolute Tolerance	Ratio Tolerance	Absolute TCR (ppm/°C)	Tracking TCR (ppm/°C)	Element Power (mW)	
	49.9 - 99.9	F, G, J	F, G	±50; ±100; ±300	±20		
	100 - 200	B, D, F, G, J	D, F, G	±25; ±50; ±100; ±300	±15		
С	201 - 1.9K	B, D, F, G, J	B, D, F, G	±25; ±50; ±100; ±300	±10	120	
	2.0K - 200K	B, D, F, G, J	A, B, D, F, G	±15; ±25; ±50; ±100; ±300	±5	1	
	20 - 49.9	F, G, J	F, G	±50; ±100; ±300	±20		
	50.0 - 199	D, F, G, J	B, D, F, G	±25; ±50; ±100; ±300	±5]	
G	200 - 999	B, D, F, G, J	A, B, D, F, G	±25; ±50; ±100; ±300	±5	200	
	1.0K - 100K	B, D, F, G, J	T, Q, A, B, D, F, G	±15; ±25; ±50; ±100; ±300	±5		
	101K - 400K	B, D, F, G, J	A, B, D, F, G	±15; ±25; ±50; ±100; ±300	±5	1	
F	49.9 - 99.9	F, G, J	F, G	±50; ±100; ±300	±20		
	100 - 199	F, G, J	D, F, G	±25; ±50; ±100; ±300	±10		
	200 - 999	B, D, F, G, J	B, D, F, G	±25; ±50; ±100; ±300	±5	120	
	1.0K - 200K	B, D, F, G, J	A, B, D, F, G	±15; ±25; ±50; ±100; ±300	±5	1	

Consult factory for tighter tolerances and TCR. Custom circuits and special testing available.

General Note

TT Electronics reserves the right to make changes in product specification without notice or liability. All information is subject to TT Electronics' own data and is considered accurate at time of going to print.

www.ttelectronics.com/resistors



4700 Series

MIL-PRF-83401 QPL Capability Data

Schematic	Resistance Range	Absolute Tolerance	Element Power (mW)	Size	Characteristic	
C,G	100 - 100K	B, F, G, J	120	6, 8, 10	М, Н, К	

Package Specification Data

Schematic	Package Power (mW)			Voltage Rating	Temperature Range	Substrate	Lead Finish	Noise
	6-pin	8-pin	10-pin				Gold Plate (60/40 Sn/Pb available)	
C, F (MIL and Commercial)	600	840	1080	√PxR not to	-65°C to +125°C	99.6% Alumina		<-30dB
G (MIL)	360	480	600	exceed 100V				
G (Commercial)	600	800	1000					

Environmental Data

	MIL-P	RF-83401 ∆R L	TaNFilm® Test Data ∆R		
Test Per MIL-PRF-83401	М	к	н	Мах	Typical
Thermal Shock And Power Conditioning	±0.7%	±0.7%	±0.5%	±0.10%	±0.02%
Low Temperature Operation	±0.5%	±0.25%	±0.1%	±0.05%	±0.02%
Short-term Overload	±0.5%	±0.25%	±0.1%	±0.1%	±0.02%
Terminal Strength	±0.25%	±0.25%	±0.1%	±0.1%	±0.02%
Resistance To Solder Heat	±0.25%	±0.25%	±0.1%	±0.1%	±0.02%
Moisture Resistance	±0.5%	±0.5%	±0.4%	±0.1%	±0.02%
Shock	±0.25%	±0.25%	±0.25%	±0.1%	±0.02%
Vibration	±0.25%	±0.25%	±0.25%	±0.1%	±0.02%
Life	±2.0%	±0.5%	±0.5%	±0.1%	±0.02%
High Temperature Exposure	±1.0%	±0.5%	±0.2%	±0.1%	±0.02%
Low Temperature Storage	±0.5%	±0.25%	±0.1%	±0.1%	±0.02%
25°C Double Load	±2.0%	±0.5%	±0.5%	±0.05%	±0.02%

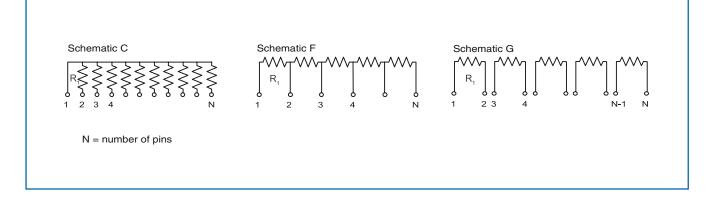
General Note

TT Electronics reserves the right to make changes in product specification without notice or liability. All information is subject to TT Electronics' own data and is considered accurate at time of going to print.

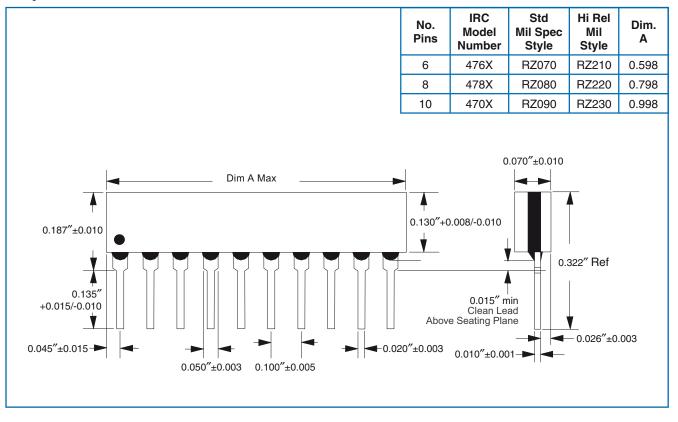


4700 Series

Schematic Data



Physical Data



General Note

TT Electronics reserves the right to make changes in product specification without notice or liability. All information is subject to TT Electronics' own data and is considered accurate at time of going to print.

BI Technologies IRC Welwyn



4700 Series

Commercial and MIL-Screened (Non-QPL) Ordering Data

Sample Part No	3 - 1001	F	В
Model 4761 = 6-pin SIP, schematic C, gold terminations 4761SD = 6-pin SIP, schematic C, 60/40 Sn/Pb terminations 4768 = 6-pin SIP, schematic F, gold terminations 4768SD = 6-pin SIP, schematic G, gold terminations 4769SD = 6-pin SIP, schematic G, 60/40 Sn/Pb terminations 4769SD = 6-pin SIP, schematic G, 60/40 Sn/Pb terminations		• • • • • • • • • • • • • • • • • • • •	• • • • • • • • • • • • • • • • • • • •
4781 = 8-pin SIP, schematic C, gold terminations 4781SD = 8-pin SIP, schematic C, 60/40 Sn/Pb terminations 4788 = 8-pin SIP, schematic F, gold terminations 4788SD = 8-pin SIP, schematic F, 60/40 Sn/Pb terminations 4789 = 8-pin SIP, schematic G, 60/40 Sn/Pb terminations 4789SD = 8-pin SIP, schematic G, 60/40 Sn/Pb terminations			
4701 = 10-pin SIP, schematic C, gold terminations 4701SD = 10-pin SIP, schematic C, 60/40 Sn/Pb terminations 4708 = 10-pin SIP, schematic F, gold terminations 4708SD = 10-pin SIP, schematic G, 60/40 Sn/Pb terminations 4709 = 10-pin SIP, schematic G, 60/40 Sn/Pb terminations		•	
Absolute TCR . 01 = ±100ppm/°C; 02 = ±50ppm/°C; 03 = ±25ppm/°C; 11 = ±15ppm/°C MIL-PRF-83401 Group A Screening 04 = ±300ppm/°C Characteristic M; 05 = ±100ppm/°C Characteristic K 06 = ±50ppm/°C Characteristic H; 07 = ±25ppm/°C Characteristic H		• • • • • • • • • • • • • • • • • • • •	
Resistance · Standard 4-digit MIL resistance code Example: 1001 = 1000Ω; 50R0=50Ω	••••••		•
Absolute Tolerance	•••••		
Optional Ratio Tolerance to R ₁ •••••• F = ±1.0%; D = ±0.5%; C = ±0.25%; B = ±0.1%; A = ±0.05%; Q = ±0.02%, T = ±0.01%	•••••	•••••	:

Custom schematics and screening available.

Ordering Data - Military (MIL-PRF-83401)

Sample Part No. · · · 08	в - Н	- 1002	- F	- G
Model - M83401 = Military qualified resistor network				
Size 07 = RZ060 6-pin SIP 08 = RZ080 8-pin SIP 09 = RZ090 10-pin SIP 21 = RZ210 Hi-Rel 6-pin SIP 22 = RZ220 Hi-Rel 8-pin SIP 23 = RZ230 Hi-Rel 10-pin SIP				
Characteristic per MIL-PRF-83401 · · · · · · · · · · · · · · · · · · ·				
Resistance Standard 4-digit MIL resistance code Example: 1000 = 100Ω; 1001=1000Ω	••••	•••••		
Absolute Tolerance Code	• • • • • • •	•••••		
Schematic				

C; G

Standard termination is gold plate. Contact factory for optional 60/40 Sn/Pb hot solder dip finish.

General Note

TT Electronics reserves the right to make changes in product specification without notice or liability. All information is subject to TT Electronics' own data and is considered accurate at time of going to print.

www.ttelectronics.com/resistors

BI Technologies IRC Welwyn

X-ON Electronics

Largest Supplier of Electrical and Electronic Components

Click to view similar products for Resistor Networks & Arrays category:

Click to view products by IRC manufacturer:

Other Similar products are found below :

CS6600552K000B8768 CSC06A0122K0GEJ CSC08A01470KGEK M8340105K1002FGD03 M8340106MA010FHD03 M8340107K1471FGD03 M8340108K1001FCD03 M8340108K2402GGD03 M8340108K3240FGD03 M8340108K3242FGD03 M8340108K3322FCD03 M8340108K4991FGD03 M8340108K6202GGD03 M8340109K2002FCD03 M8340109M4701GCD03 EXB-24N121JX EXB-24N330JX EXB-24N470JX EXB-A10E102J EXB-A10E104J 744C083101JTR EXB-U14360JX EXB-U18240JX EXB-U18390JX 745X101103JP MDP1603100KGE04 PRA100I2-1KBWNW GUS-SS4-BLF-01-1002-G ACAS06S0830339P100 ACAS06S0830343P100 ACAS06S0830344P100 RM2012A-102/104-PBVW10 RM2012A-102503-PBVW10 RM2012A-502104-PBVW10 RM3216B-102302-PBVW10 L091S102LF ACAS06S0830341P100 ACAS06S0830342P100 ACAS06S0830345P100 EXB-14V300JX EXB-U14220JX EXB-U14470JX EXB-U18330JX EXB-V4N100JV EXB-V8V220GV PRA100I2-10KBWN PRA100I4-10KBWN CSC09A014K70JEK M8340102M4701JAD04 M8340105K1002GGD03