

PREL	IMIN	ARY

V _{(BR)DSX} / V _{(BR)DGX}	R _{DS(on)} (max)	I _{DSS} (min)	Package
350V _P	22Ω	130mA	SOT-89

Features

- Offers Low $R_{DS(on)}$ at Cold Temperatures
- R_{DS(on)} 22Ω max. at 25°C
- High Input Impedance
- High Breakdown Voltage: 350V_P
- Low $V_{GS(off)}$ Voltage: -1.6 to -3.9V
- Small Package Size SOT-89

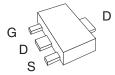
Applications

- · Ignition Modules
- · Normally-On Switches
- Solid State Relays
- Converters
- **Telecommunications**
- Power Supply

Ordering Information

Part #	Description
CPC3720CTR	N-Channel Depletion Mode FET, SOT-89 Pkg. Tape and Reel (1000/Reel)

Package Pinout



(SOT-89)

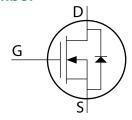
Description

The CPC3720 is an N-channel, depletion mode, field effect transistor (FET) that utilizes IXYS Integrated Circuits Division's proprietary third-generation vertical DMOS process. The third-generation process realizes world class, high voltage MOSFET performance in an economical silicon gate process. Our vertical DMOS process yields a robust device, with high input impedance, for use in high power applications. The CPC3720 is a highly reliable FET device that has been used extensively in our solid state relays for industrial and telecommunications applications.

This device excels in power applications requiring low drain-source resistance, particularly in cold environments such as automotive ignition modules. The CPC3720 offers a low, 22Ω maximum, on-state resistance at 25°C.

The CPC3720 has a minimum breakdown voltage of 350V_P, and is available in an SOT-89 package. As with all MOS devices, the FET structure prevents thermal runaway and thermal-induced secondary breakdown.

Circuit Symbol











Absolute Maximum Ratings @ 25°C

Parameter	Ratings	Units
Drain-to-Source Voltage	350	V_{P}
Gate-to-Source Voltage	±15	V _P
Pulsed Drain Current	600	mA
Total Package Dissipation	1.4 ¹	W
Junction Temperature	150	°C
Operational Temperature	-55 to +125	°C
Storage Temperature	-55 to +125	°C

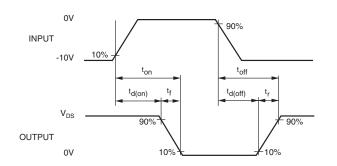
¹ Mounted on FR4 board 1"x1"x0.062"

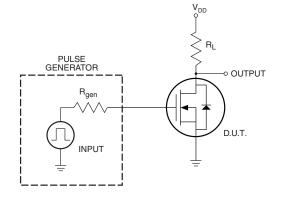
Absolute Maximum Ratings are stress ratings. Stresses in excess of these ratings can cause permanent damage to the device. Functional operation of the device at conditions beyond those indicated in the operational sections of this data sheet is not implied.

Electrical Characteristics @ 25°C (Unless Otherwise Noted)

Parameter	Symbol	Conditions	Min	Тур	Max	Units
Drain-to-Source Breakdown Voltage	V _{(BR)DSX}	$V_{GS} = -5V, I_D = 100 \mu A$	350	-	-	V_P
Gate-to-Source Off Voltage	V _{GS(off)}	$V_{DS} = 5V, I_{D} = 1mA$	-1.6	-	-3.9	V
Change in V _{GS(off)} with Temperatures	dV _{GS(off)} /dT	$V_{DS} = 5V$, $I_D = 1\mu A$	-	-	4.5	mV/°C
Gate Body Leakage Current	I _{GSS}	$V_{GS}=\pm 15V$, $V_{DS}=0V$	-	-	100	nA
Drain-to-Source Leakage Current	1	$V_{GS} = -5V, V_{DS} = 350V$	-	-	1	μΑ
Diam-to-Source Leakage Guitem	D(off)	V _{GS} = -5V, V _{DS} =280V, T _A =125°C	-	-	1	mA
Saturated Drain-to-Source Current	I _{DSS}	V _{GS} = 0V, V _{DS} =15V	130	-	-	mA
Static Drain-to-Source ON-State Resistance	R _{DS(on)}	$V_{GS} = 0V, I_D = 130 \text{mA}$	-	-	22	Ω
Change in R _{DS(on)} with Temperatures	dR _{DS(on)} /dT	$V_{GS} = 0V, I_D = 130 \text{mA}$	-	-	1.1	%/°C
Forward Transconductance	G _{FS}	$I_{D} = 100 \text{mA}, V_{DS} = 10 \text{V}$	225	-	-	mΩ
Input Capacitance	C _{ISS}	V _{GS} = -5V		70	350	
Common Source Output Capacitance	C _{oss}	V _{DS} = 25V	-	20	60	pF
Reverse Transfer Capacitance	C _{RSS}	f= 1MHz		10	60	
Turn-On Delay Time	t _{d(on)}	V _{DD} = 25V		20		
Rise Time	t _r	$I_{D} = 150 \text{mA}$ $V_{GS} = 0 \text{V to -10V}$ $R_{gen} = 50 \Omega$		10		ns
Turn-Off Delay Time	t _{d(off)}		_	20	_	
Fall time	t _f			50		
Source-Drain Diode Voltage Drop	V _{SD}	V _{GS} = -5V, I _{SD} = 150mA	-	0.6	1.8	V
Thermal Resistance (Junction to Ambient)	$R_{\theta JA}$	-	-	90	-	°C/W

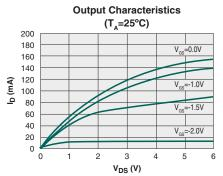
Switching Waveform & Test Circuit

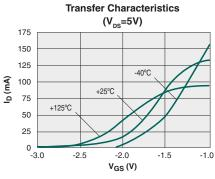


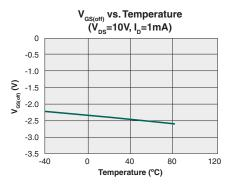


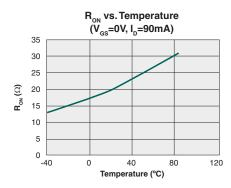


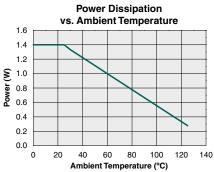
PERFORMANCE DATA*

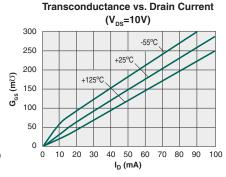


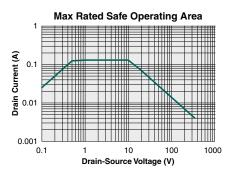


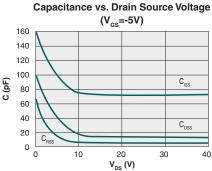


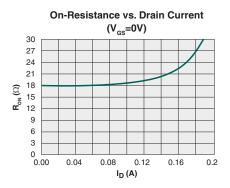












^{*}The Performance data shown in the graphs above is typical of device performance. For guaranteed parameters not indicated in the written specifications, please contact our application department.



Manufacturing Information

Moisture Sensitivity

All plastic encapsulated semiconductor packages are susceptible to moisture ingression. IXYS Integrated Circuits Division classified all of its plastic encapsulated devices for moisture sensitivity according to the latest version of the joint industry standard, IPC/JEDEC J-STD-020, in force at the time of product evaluation. We test all of our products to the maximum conditions set forth in the standard, and guarantee proper operation of our devices when handled according to the limitations and information in that standard as well as to any limitations set forth in the information or standards referenced below.

Failure to adhere to the warnings or limitations as established by the listed specifications could result in reduced product performance, reduction of operable life, and/or reduction of overall reliability.

This product carries a **Moisture Sensitivity Level (MSL) rating** as shown below, and should be handled according to the requirements of the latest version of the joint industry standard **IPC/JEDEC J-STD-033**.

Device	Moisture Sensitivity Level (MSL) Rating
CPC3720C	MSL 1

ESD Sensitivity



This product is ESD Sensitive, and should be handled according to the industry standard JESD-625.

Reflow Profile

This product has a maximum body temperature and time rating as shown below. All other guidelines of **J-STD-020** must be observed.

Device	Maximum Temperature x Time
CPC3720C	260°C for 30 seconds

Board Wash

IXYS Integrated Circuits Division recommends the use of no-clean flux formulations. However, board washing to remove flux residue is acceptable, and the use of a short drying bake may be necessary. Chlorine-based or Fluorine-based solvents or fluxes should not be used. Cleaning methods that employ ultrasonic energy should not be used.



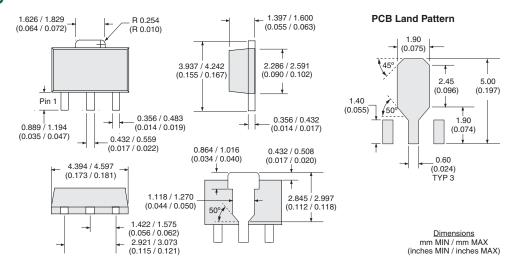




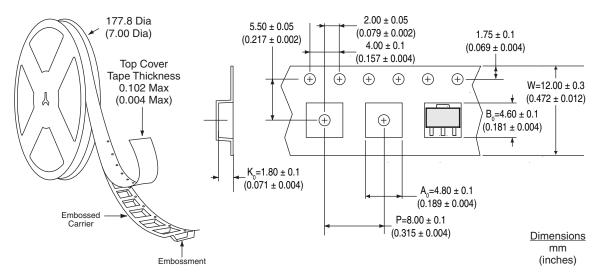


MECHANICAL DIMENSIONS

CPC3720C



CPC3720CTR Tape & Reel



For additional information please visit our website at: www.ixysic.com

IXYS Integrated Circuits Division makes no representations or warranties with respect to the accuracy or completeness of the contents of this publication and reserves the right to make changes to specifications and product descriptions at any time without notice. Neither circuit patent licenses nor indemnity are expressed or implied. Except as set forth in IXYS Integrated Circuits Division's Standard Terms and Conditions of Sale, IXYS Integrated Circuits Division assumes no liability whatsoever, and disclaims any express or implied warranty, relating to its products including, but not limited to, the implied warranty of merchantability, fitness for a particular purpose, or infringement of any intellectual property right.

The products described in this document are not designed, intended, authorized or warranted for use as components in systems intended for surgical implant into the body, or in other applications intended to support or sustain life, or where malfunction of IXYS Integrated Circuits Division's product may result in direct physical harm, injury, or death to a person or severe property or environmental damage. IXYS Integrated Circuits Division reserves the right to discontinue or make changes to its products at any time without notice.

X-ON Electronics

Largest Supplier of Electrical and Electronic Components

Click to view similar products for MOSFET category:

Click to view products by IXYS manufacturer:

Other Similar products are found below:

614233C 648584F MCH3443-TL-E MCH6422-TL-E FDPF9N50NZ FW216A-TL-2W FW231A-TL-E APT5010JVR NTNS3A92PZT5G IRF100S201 JANTX2N5237 2SK2464-TL-E 2SK3818-DL-E FCA20N60_F109 FDZ595PZ STD6600NT4G FSS804-TL-E 2SJ277-DL-E 2SK1691-DL-E 2SK2545(Q,T) 405094E 423220D MCH6646-TL-E TPCC8103,L1Q(CM 367-8430-0972-503 VN1206L 424134F 026935X 051075F SBVS138LT1G 614234A 715780A NTNS3166NZT5G 751625C 873612G IRF7380TRHR IPS70R2K0CEAKMA1 RJK60S3DPP-E0#T2 RJK60S5DPK-M0#T0 APT5010JVFR APT12031JFLL APT12040JVR DMN3404LQ-7 NTE6400 JANTX2N6796U JANTX2N6784U JANTXV2N5416U4 SQM110N05-06L-GE3 SIHF35N60E-GE3 2SK2614(TE16L1,Q)