


USB Type-C™ Compatible DX07 Hybrid Contact Receptacle

CONNECTOR
MB-0335-2
October 2018

RoHS Compliant





On-board Type

Mid-mount Type

The DX07 Series are connectors compatible with the next-generation USB specification "USB Type-CTM" and they are expected to become popular as a standard interface for various devices, such as PCs, smartphones, hand-held devices, audio-visual equipment, and gaming devices.

Note) USB Type-C™ is a trademark of USB Implementers Forum, Inc.

Applicable Markets

Smartphones, tablets, PCs, digital still cameras, headphones, and others

Features

- Compliant with Universal Serial Bus Type-C[™] Specification Release 1.3.
- Compatible with 10Gbps x2 (20Gbps) Super Speed communication.
- Supports 5A max. power supply. (Compatible with USB Power Delivery)
- Reversible plug orientation makes possible to insert both ways up.
- Lock structure with superior durability.
- Large selection of connector variations (Please refer to the below chart below for Brochures)

Brochure Number	Brochure Name
MB-0297-6	DX07 SMT Contact Receptacle
MB-0336-2	DX07 Vertical Receptacle
MB-0333-1	DX07 Waterproof Receptacle
MB-0301-3	DX07 Plug Series
MB-0322-1	DX07 Vertical Plug
MB-0324-4	DX07 Harness

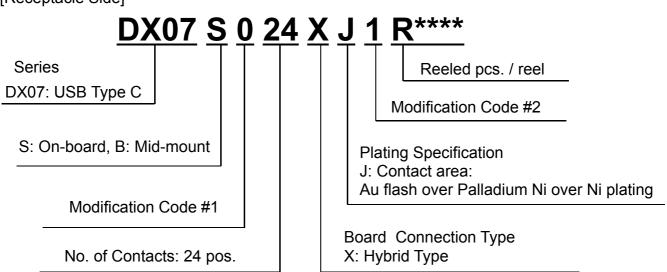
General Specifications

Number of Contacts	24 Position
Contact Resistance	40mΩ max. (initial)
Withstanding Dielectric Withstanding Voltage	100Vrms / 1minute
Insulation Resistance	100MΩ (initial)
Durability	10,000 times
Operating Temperature Range	-30°C ~ +80°C

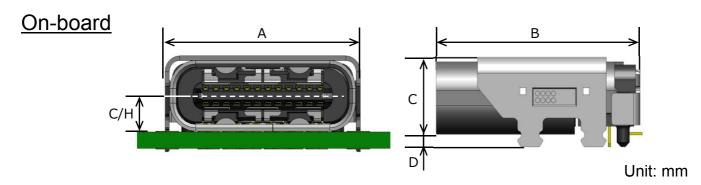
Rated Current	V _{BUS} (Terminal No. A4, A9, B4, B9) DC 5A (Total)			
	GND(Terminal No. A1, A12, B1, B12) DC 6.25A(Total)			
	V _{CONN} (Terminal No. B5) DC 1.25A			
	Others DC 0.25A / pin			
Rated Voltage	20Vrms			

Ordering Information

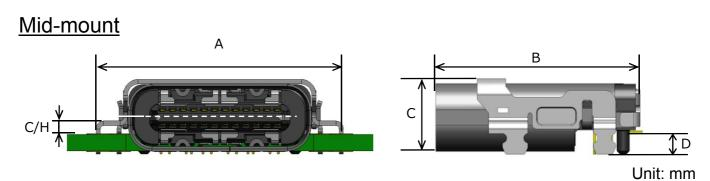
[Receptacle Side]



Outer Dimensions



Part No	umber	C/H	Dimension A	Dimension B	Dimension C	Dimension D	Mating Length	Shell Plating	Note
DX07S024XJ1						0.7		Black Nickel	
DX07S024XJ1A		1.57	9.39	9.65	3.34	Bracket 0.9 Contact 0.7	5.5		i-
DX07SA24XJ2		2.0	10.5	9.36	3.77	0.9	5.1	Nickel	1
DX07S024XJ4		3.4	10.0	10.44	10.17	Bracket 1.9 Contact 1.8	4.7		Screw- hole M2



Part N	umber	C/H	Dimension A	Dimension B	Dimension C	Dimension D	Mating Length	Shell Plating	Note
DX07B024XJ1		0.7	11.8	9.65	3.14	0.9	5.5	Black Nickel	

Technical Documents

Part Number	Drawing Number	Specifications	Handling Instructions	Package Quantity	
DX07B024XJ1 DX07B024XJ1R1500	SJ116121 SJ116122			1,300 pieces/reel	
DX07S024XJ1 DX07S024XJ1R1300	SJ116123 SJ116124			1,100 pieces/reel	
DX07S024XJ1A DX07S024XJ1AR1000	SJ117695 SJ117696	JACS-30361	JAHL-30361-1	1,000 pieces/reel	
DX07SA24XJ2 DX07SA24XJ2R1000	SJ116666 SJ116667			1,000 pieces/reei	
DX07S024XJ4 DX07S024XJ4R250	SJ119851 SJ119852			250 pieces/reel	

Note) Please order in reel units.

Notice:

- 1. The values specified in this brochure are only for reference. The products and their specifications are subject to change without notice. Contact our sales staff for further information before considering or ordering any of our products. For purchase, a product specification must be agreed upon.
- 2. Users are requested to provide protection circuits and redundancy circuits to ensure safety of the equipment, and sufficiently review the suitability of JAE's products to the equipment.
- 3. The products presented in this brochure are designed for the uses recommended below.

We strongly suggest you contact our sales staff when considering use of any of the products in any other way than the recommended applications or for a specific use that requires an extremely high reliability.

- (1) Applications that require consultation:(i) Please contact us if you are considering use involving a quality assurance program that you specify or that is peculiar to the industry,

Automotive electrical components, train control, telecommunications devices (mainline), traffic light control, electric power, combustion control, fire prevention or security systems, disaster prevention equipment, etc.

(ii) We may separately give you our support with a quality assurance program that

you specify, when you think of a use such as:

Aviation or space equipment, submarine repeaters, nuclear power control systems, medical equipment for life support, etc.

(2) Recommended applications include:

Computers, office appliances, telecommunications devices (terminals, mobile units), measuring equipment, audiovisual equipment, home electric appliances, factory automation equipment, etc.

Japan Aviation Electronics Industry, Limited

Product Marketing Division

Aobadai Building, 3-1-19, Aobadai, Meguro-ku, Tokyo 153-8539

Phone: +81-3-3780-2882 FAX: +81-3-3780-2946

^{*} The specifications in this brochure are subject to change without notice. Please contact JAE for information.

X-ON Electronics

Largest Supplier of Electrical and Electronic Components

Click to view similar products for USB Connectors category:

Click to view products by JAE manufacturer:

Other Similar products are found below:

950 A-USB A-LP-SMT-C A-USB B-TOP-C MUSBD11135 17-200721 217450-1 KMBVX-TH-5S-B30 KUSBX-AS2N-W KUSBX-SMT2AP1S-W30 935 957 30-498-6 SK-60A-2 1734082-1 30-470 30-489 30-541 MIKROE-1451 USBFTVSCCG 1-1734084-2 10135326-001LF USB3FTV7APEG 4198 1310-1023-02 690-024-633-031 UB-20PMFP-LC7001 17-200011 UB-20AFMM-LL7A01 1040870124 CAP-WCCMLPB1 2274475-3 UB-20BMFA-SL8001 UB-20BFM-SA7A02 UB-20BFM-SA7A05 914-614A2025S10200 MUSBR-AHD2-M41-SK ZX40-B-5S-1500-STDA(30) GSB3116344HR USB3FTV2SAZNF459 USBF21GSCC U221-041N-1WVS62-F5D HYCW153-USBD05-500B HYCW219-USBD05-075B HYCW148-USBD05-117B HYCW149-USBD05-740B HYCW204-USBD05-108B HYCW214-USBA04-113B HYCW213-USBA04-113B UB-20AMFM-SL7A01 KMMX-BSMT35S-1-B30TR