

The FI-J Series is a thin-wire coaxial connector compatible with 42 and 44 AWG wires, and it is ideally suited for compact devices. The FI-J achieves remarkable space saving on the board and is small enough to pass through a narrow hinge after the harness is assembled.

#### Features

- Plug side can pass through 3.6mm dia. hinge after harness assembly. (40 position, 42 AWG)
- ■2.5mm depth, 21.7mm width (for 40 position), with 1.58mm height when mated
- ■Stable connection ensured by 0.4mm effective contact length
- ■Highly reliable structure of supporting the contact points with each contact
- Enhanced connection stability with gold-plated ground contact points on plug and receptacle
- Mis-mating prevention structure
- Compatible with 42 and 44 AWG wires. (Proven harness assembly compliance)
- ■Receptacle side: Available on embossed tape for automatic mounting
- ■Receptacle side: Solder migration prevention structure with Ni barrier

## **General Specifications**

- ■Pitch: 0.4mm
- ■Operating Temperature:

-40 Deg. C to +85 Deg. C

Contact Resistance: 40m ohm max.

■Life Time: 30 times

■No. of contacts : 20, 25, 30, 35, 40 pos. ■Rated Current: AC, DC each 0.3A per pos.

■Rated Voltage: AC, DC each 50V per pos.

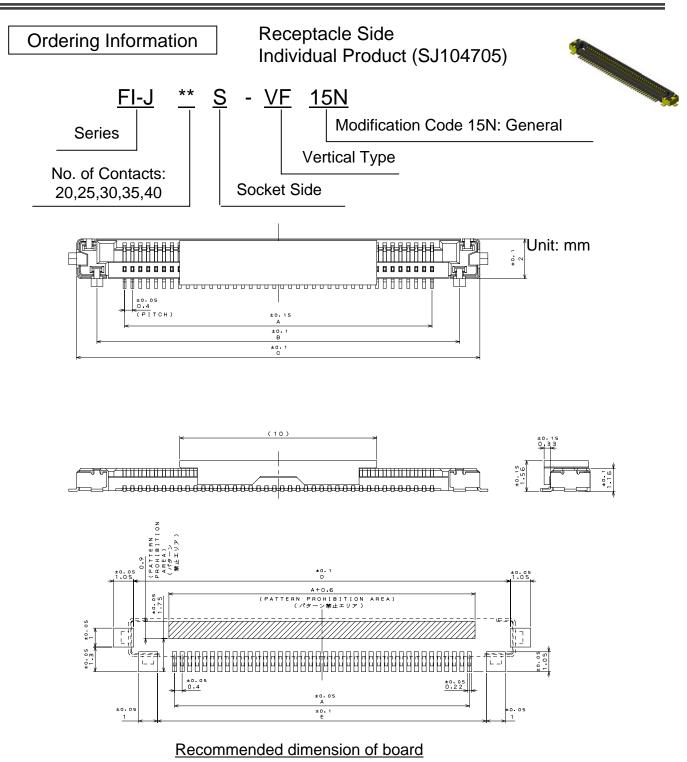
■Insulation Resistance: 100M ohm min.

Dielectric Withstanding Voltage :

AC 250Vr. m.s per minute ■Applicable Cable: 42 to 44 AWG

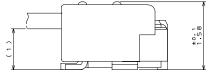
## Materials and Finishes

Component	Material / Finish			
Receptacle(FI-J**S-VF15N)				
Contact Copper alloy / Contact portion and terminal portic Au flash plating over Ni				
Hold down	Copper alloy / Contact portion and terminal portion: Au flash plating over Ni			
Insulator	Heat resistant plastic UL94V-0			
Adsorption Insulator	Heat resistant plastic UL94V-0			
Plug(FI-J**C5 / FI-J**C2-SH-D)				
Contact	Copper alloy / Contact portion and terminal portion: Au flash plating over Ni			
Insulator	Heat resistant plastic UL94V-0			
Shell	Stainless steel / Au plating over Ni			

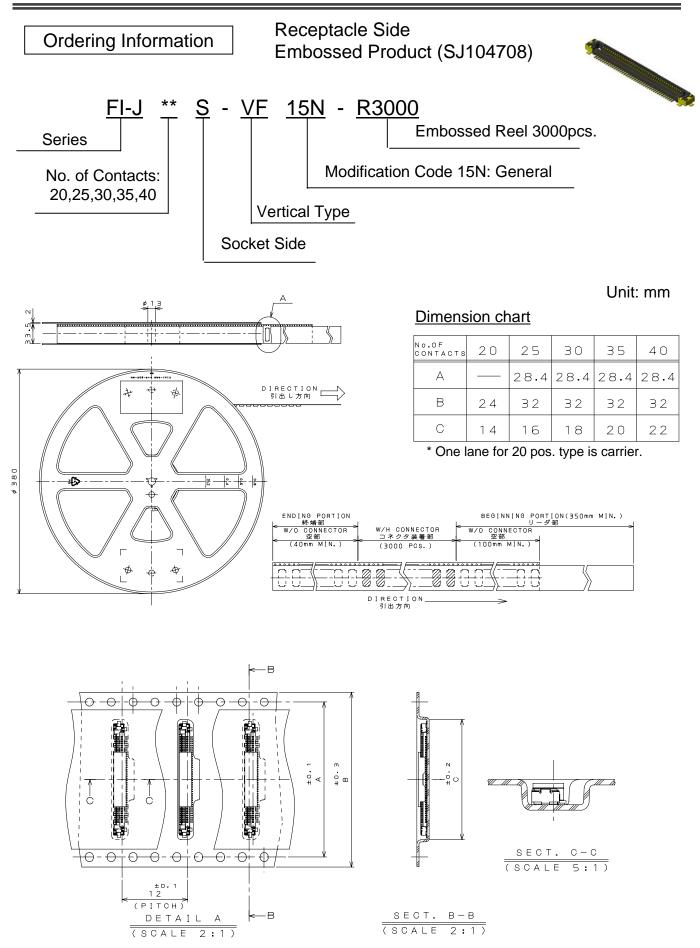


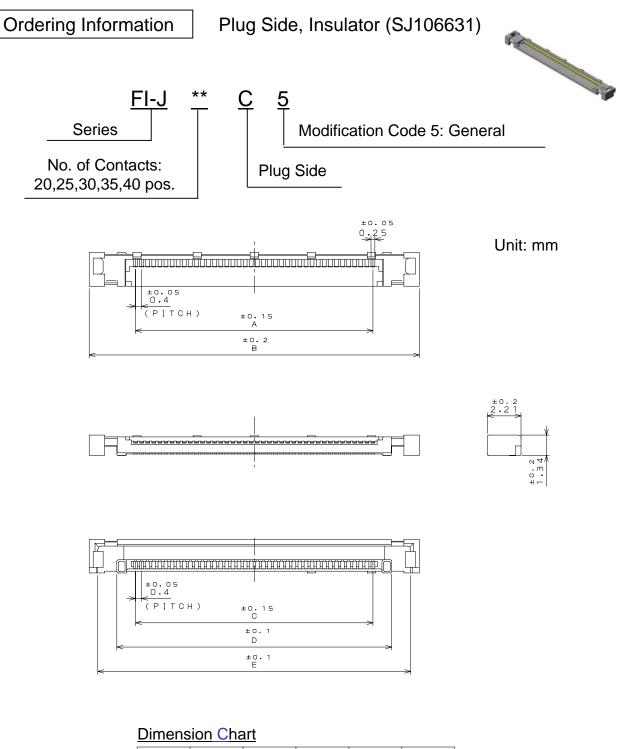
#### **Dimension** Chart

N 0 . O F C O N T A C T S	20	25	30	35	40
А	7.6	9.6	11.6	13.6	15.6
В	10.4	12.4	14.4	16.4	18.4
С	12.46	14.46	16.46	18.46	20.46
D	11.95	13.95	15.95	17.95	19.95
E	9.4	11.4	13.4	15.4	17.4

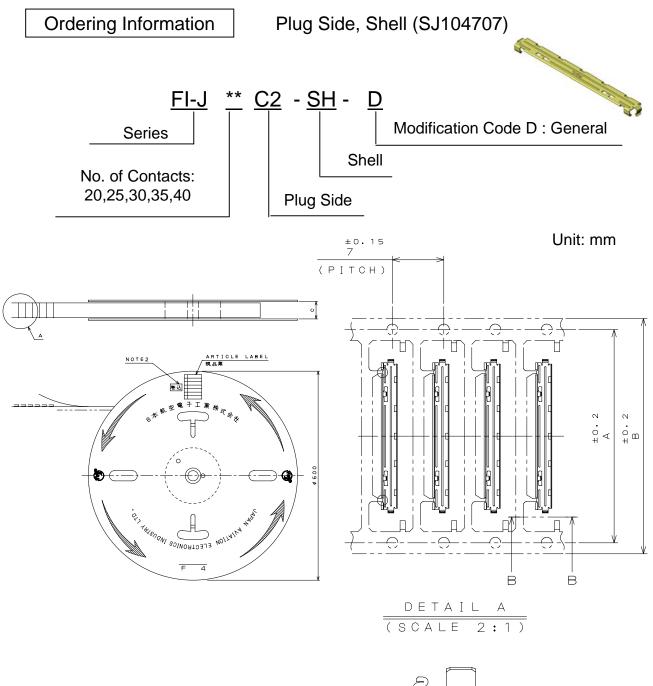


Drawing when mated (for reference)





N 0 . O F C O N T A C T S	20	25	30	35	40
А	7.6	9.6	11,6	13.6	15.6
В	13.7	15.7	17.7	19.7	21.7
С	7.6	9.6	11.6	13.6	15.6
D	10.06	12.06	14.06	16.06	18.06
E	12.56	14.56	16.56	18.56	20.56





VIEW B-B

## **Dimension Chart**

N 0 . O F C O N T A C T S	20	25	30	35	40
А	21	23	25	27	29
В	24	26	28	30	32
С	26	32	32	32	40

Related Documents

- Product Specification Chart (JACS): JACS-10217
- Harness Assembly Handling Instructions (JAHL):
   JAHL-10217-04
- Connector Handling Instructions (JAHL):
   JAHL-10217-20
- Connector Insertion /Extraction Tools: Drawing No. : SJ713182-00 Part Number: SC-FIJ-1 Handling Instructions: T713182

## Japan Aviation Electronics Industry, Limited

Product Marketing Division Aobadai Building, 3-1-19, Aobadai, Meguro-ku, Tokyo 153-8539 Phone: +81-3-3780-2787 FAX: +81-3-3780-2946 **Notice:** Products shown in this leaflet are made for the applications listed below. However, if the above-mentioned products are to be used in aerospace devices, marine cable-connection devices, atomic power control systems, medical equipment for life-support systems, or any other specific application requiring extremely high reliability, please contact JAE for further information.

Recommended applications: computers, office machines, measuring devices, telecommunication devices (terminals, mobile devices), AV devices, household applications, FA devices, etc.

7/7

\* The specifications in this brochure are subject to change without notice. Please contact JAE for information. JAE PMK Div. Proprietarv. Copyright © 2008. Japan Aviation Electronics Industry. Ltd.

# **X-ON Electronics**

Largest Supplier of Electrical and Electronic Components

Click to view similar products for Headers & Wire Housings category:

Click to view products by JAE manufacturer:

Other Similar products are found below :

 892-18-020-10-001101
 58102-G61-06LF
 582553-1
 0009485154
 009176003701906
 0050291907
 LY20-4P-DT1-P1E-BR
 02.125.8002.8

 609-3404
 61062-3
 622-0430
 622-3653LF
 63453-116
 636-1030
 636-1427
 636-3427
 636-4007
 641938-9
 641991-4
 644827-2
 65817-010LF

 65817-015LF
 65863-015LF
 66207-023LF
 67095-007LF
 67601157
 68648-049
 70.362.1628.0
 70-4210
 70-4226B
 70-4853B
 707-5020
 707 

 5028
 71.350.2428.0
 71918-208LF
 71961-016LF
 733-134
 733-162
 754199-000
 760-3052
 787-8014-00
 79531-3000
 FCN-360C032-B
 FCN 

 367T-T012/H
 FCN-723D010/2
 80.063.4001.1
 800-90-001-10-001000
 800-90-010-10-002000
 801-43-002-10-013000
 801-43-006-10-002000