

The WP3 Series is a low-profile board-to-board (FPC) connector with 0.4mm pitch spacing that is ideal for high-density mounting in slim information communication devices like mobile phones, smartphones, and notebook PC.

## Features

- 16 to 80 pos., 0.4mm pitch, 2 rows, 1.0mm stacking height.
- Independent 2-point contact design to resist twisting stress.
- Contact structure ensures high wear-resistance and high contact reliability.
- Secure hold-downs prevent insulator breakage and peeling from FPC (receptacle side).
- Ni barrier on contact of both plug and receptacle prevents solder wicking.
- Pb-free.
- \* Inspection jig connectors for both plug and receptacle are available. (Note 1)

### **General Specifications**

- ■No. of Contacts: 16, 20, 22, 24, 30, 36, 40, 42, 50, 64, 70, 80 pos.
- ■Pitch: 0.4mm, 2 rows
- ■Operating Temperature: -40 Deg. C to +85 Deg. C
- Contact Resistance: 70mΩ max (initial)
- ■Life Time: 50 mating cycles

Rated Current:

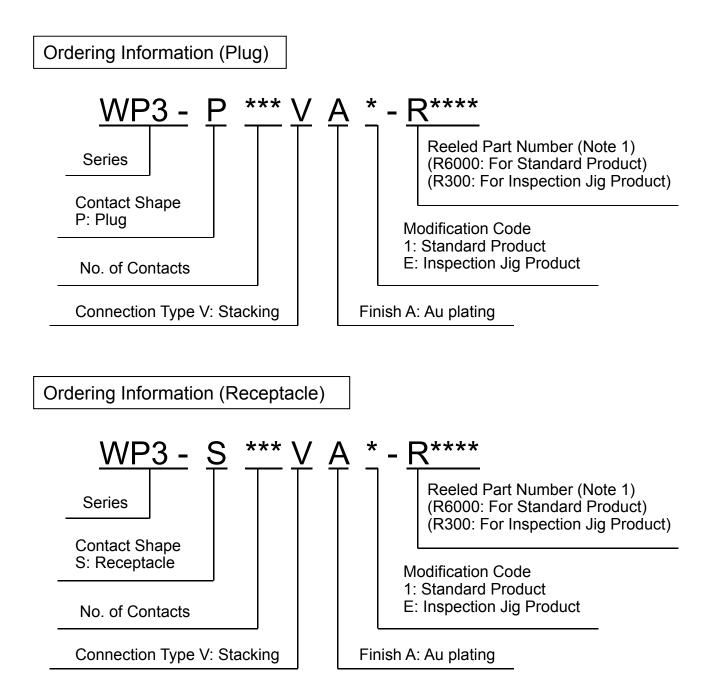
AC, DC 0.4A each per terminal

- ■Rated Voltage: AC, DC 50V
- ■Insulation Resistance: 100M Ω min. (initial)
- Dielectric Withstanding Voltage: AC250Vr.m.s for 1 minute
- ■Total Insertion Force: 1.5N x n max. (n: No. of pos.)
- ■Total Extraction Force: 0.2N x n min. (n: No. of pos.)

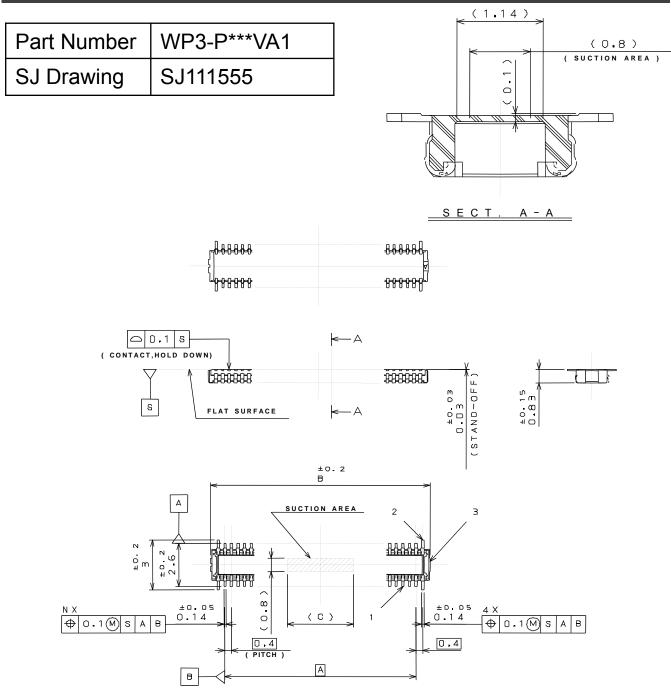
Note1) Please contact us for details on inspection jig connector specifications.

Materials	and	Finishes

Component	Material / Finish
Contact	(Contact area) Cu alloy / Au plating (0.1 μm min.) (Mounting area) Cu alloy / Au plating (0.05 μm min.)
Insulator	Heat-resistant plastic
Hold-Down	Plug: Cu alloy / Au plating (0.1µm min.) Receptacle: Cu alloy / Sn plating



Note 1) An embossed tape reel contains 6,000 pieces of standard product, or 300 pieces of inspection jig product. Please contact us for details on embossed tape specifications.



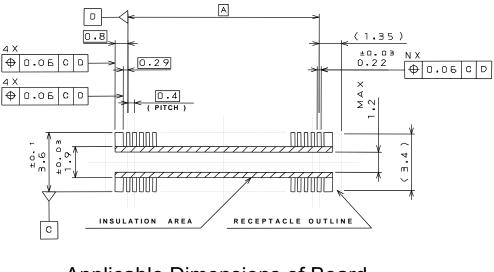
No. of Contacts	А	В	С
16	2.8	4.5	2.0
20	3.6	5.3	2.0
22	4.0	5.7	2.0
24	4.4	6.1	2.0
30	5.6	7.3	2.0
36	6.8	8.5	2.0
40	7.6	9.3	2.0
42	8.0	9.7	2.0
50	9.6	11.3	2.0
64	12.4	14.1	4.0
70	13.6	15.3	4.0
80	15.6	17.3	4.0

Note 1) Coplanarity: 0.1mm max.

Note 2) An embossed tape reel contains 6,000 pieces.

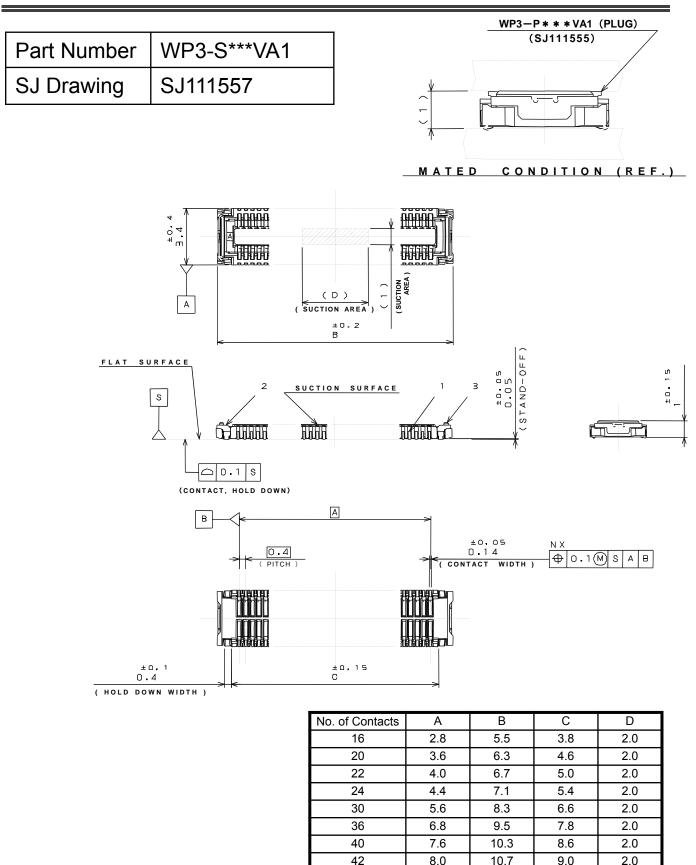
Please contact us for details on embossed tape specifications.

Part Number	WP3-P***VA1
SJ Drawing	SJ111555



Applicable Dimensions of Board (For reference)

Note 1) Dimension  $3.0 \pm 0.05$  is recommended in case repair is not needed.



Note 1) Coplanarity: 0.1mm max.

Note 2) An embossed tape reel contains 6,000 pieces.

Please contact us for details on embossed tape specifications.

50

64

70

80

9.6

12.4

13.6

15.6

12.3

15.1

16.3

18.3

10.6

13.4

14.6

16.6

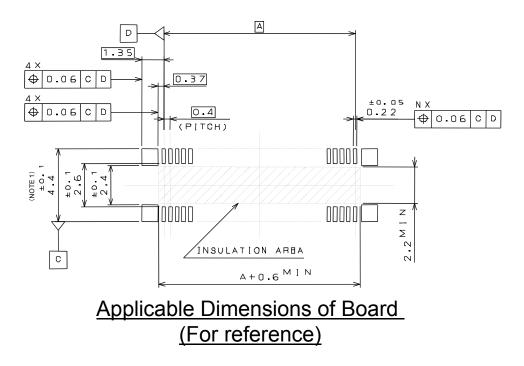
2.0

4.0

4.0

4.0

Part Number	WP3-S***VA1
SJ Drawing	SJ111557



Note 1) Dimension  $3.8 \pm 0.05$  is recommended in case repair is not needed.

## **Technical Documents**

Series	WP3
SJ Drawing No. (Plug)	Individual Product: SJ111555 Reeled Product: SJ111554
SJ Drawing No. (Receptacle)	Individual Product: SJ111557 Reeled Product: SJ111556
Specifications	JACS-10780
Handling Instructions	JAHL-10780
Summary Report	SR-C-1021

#### Notice:

1. The values specified in this brochure are only for reference. The products and their specifications are subject to change without notice. Contact our sales staff for further information before considering or ordering any of our products. For purchase, a product specification must be agreed upon.

2. Users are requested to provide protection circuits and redundancy circuits to ensure safety of the equipment, and sufficiently review the suitability of JAE's products to the equipment.

3. The products presented in this brochure are designed for the uses recommended below.

We strongly suggest you contact our sales staff when considering use of any of the products in any other way than the recommended applications or for a specific use that requires an extremely high reliability.

(1) Applications that require consultation:

(i) Please contact us if you are considering use involving a quality assurance program that you specify or that is peculiar to the industry, such as:

Automotive electrical components, train control, telecommunications devices (mainline), traffic light control, electric power, combustion control, fire prevention or security systems, disaster prevention equipment, etc.

(ii) We may separately give you our support with a quality assurance program that you specify, when you think of a use such as :

Aviation or space equipment, submarine repeaters, nuclear power control systems, medical equipment for life support, etc.

(2) Recommended applications include:

Computers, office appliances, telecommunications devices (terminals, mobile units), measuring equipment, audiovisual equipment, home electric appliances, factory automation equipment, etc

#### **Japan Aviation Electronics Industry, Limited**

Product Marketing Division Aobadai Building, 3-1-19, Aobadai, Meguro-ku, Tokyo 153-8539 Phone: +81-3-3780-2882 FAX: +81-3-3780-2946

\* The specifications in this brochure are subject to change without notice. Please contact JAE for information.

# **X-ON Electronics**

Largest Supplier of Electrical and Electronic Components

Click to view similar products for Board to Board & Mezzanine Connectors category:

Click to view products by JAE manufacturer:

Other Similar products are found below :

 589158040000018
 MDF7C-18P-2.54DSA(55)
 FCN-230C068-11
 FCN-268F012-G/BD
 FCN-268F036-G/BD
 FCN-268M012-G/OD
 FCN-234P048-G/O

 FCN-235D050-G/C
 210-93-314-41-105000
 2-22603-0
 MDF7-40DP-2.54DSA(55)
 AXG720047
 MIT-114-03-F-D-K
 55323-1519
 DF33-2P 

 3.3DSA(24)
 YFT-20-05-H-03-SB-K
 503308-3040
 026-6203-PDB
 027-6203-PDB
 069159702701000
 10123981-102LF
 101A10019X

 55650-0588-C
 68682-310LF
 68684-306
 75140-7012
 87471-650
 YTW-30-07-H-Q-410-140
 FCN-268F024-G0D
 10124054-515LF
 68685 

 603
 8-1616154-3
 MIS-019-01-F-D
 FCN-268M024-G/3D
 FCN-268M036-G/BD
 20021832-06016C1LF
 KX15-20KLDL-E1000E

 AXE810124
 FCN-214J100-G/0
 FCN-230C068-E/S
 AXE816124
 AXE720127
 354184