Ambient Light Sensor

GENERAL DESCRIPTION

The NJL7302L-F3/F5 is the phototransistor with spectral response similar to human eyes and wide directivity.

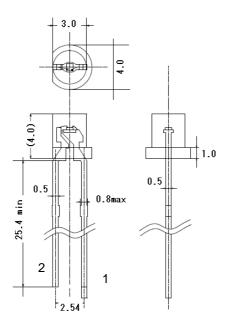
FEATURES

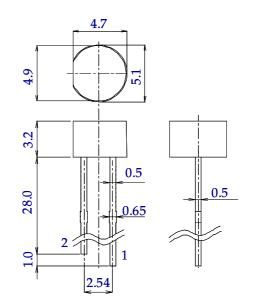
- 1. High IR reduction
 - IR reduction ratio 0.007 @850nm, λ p=100%
- 2. Lead pin package

APPLICATIONS

CCTV control etc.

■ OUTLINE (TYP.) UNIT:mm

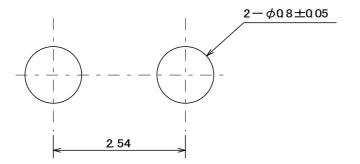




NJL7302L-F3

NJL7302L-F5

■ EXAMPLE OF SOLDER PADS DIMENSIONS UNIT:mm



1 : Collector

2 : Emitter

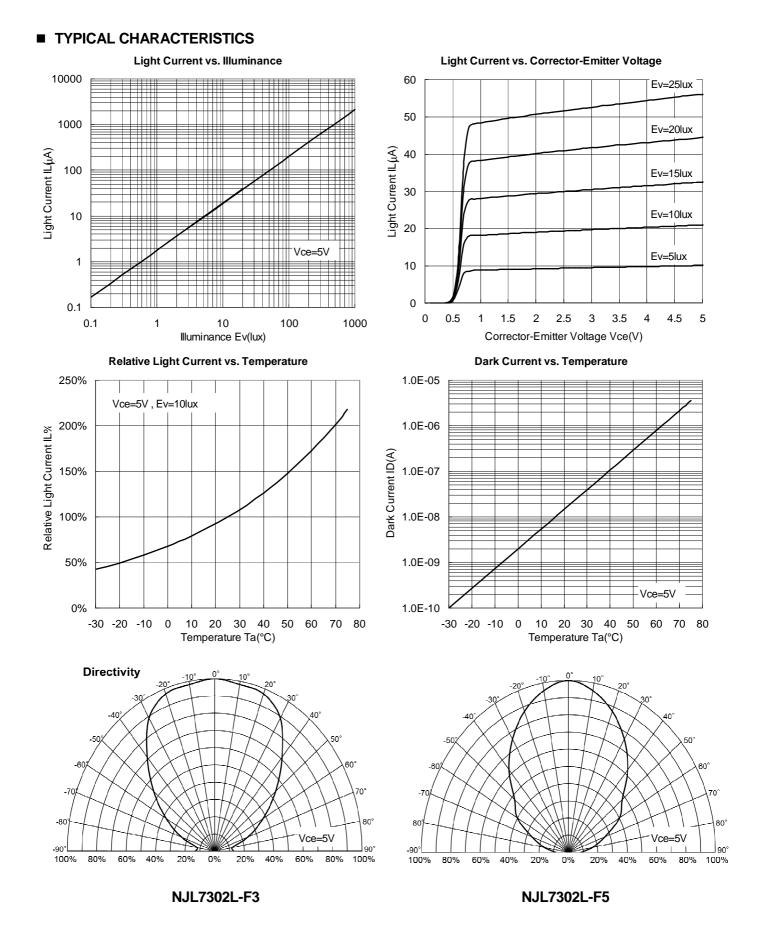
PARAMETER	SYMBOL	RATINGS	UNIT				
Collector - Emitter Voltage	V _{CEO}	15	V				
Emitter - Collector Voltage	V _{ECO}	3	V				
Power Dissipation	PD	150	mW				
Operating Temperature	Topr	-30 to +70	°C				
Storage Temperature	Tstg	-40 to +100	°C				
Soldering Temperature	Tsol	260	۵°				

■ ABSOLUTE MAXIMUM RATINGS (Ta=25°C)

■ ELECTRO-OPTICAL CHARACTERISTICS (Ta=25°C)

PARAMETER	SYMBOL	TEST CONDITION	MIN	TYP	MAX	UNIT			
Photocurrent	I _{L1}	V _{CE} =5V, Light source A, 10Lux		20		μA			
	I _{L2}	V_{CE} =5V, White LED, 10Lux	10	20	50	μA			
Comparison	I_{L2}/I_{L1}	—		1					
Dark Current	Ι _D	V _{CE} =5V		_	100	nA			
Collector-Emitter saturation voltage	Vce(sat)	IL=6uA Ev=10Lux			1.4	V			
Peak Wavelength	λ_{P}	_		550	_	nm			
Half Angle	Θ _{1/2}	NJL7302L-F3	_	±55	_	deg.			
		NJL7302L-F5		±45					
IR reduction ratio	IR_re	Relative sensitivity(%)@850nm λ p=100%		0.007		%			

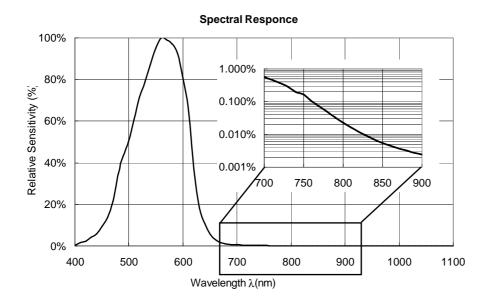
* Please be aware that TYP value in Electro-Optical Characteristics is just for reference and is not guarantee.



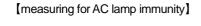
Ver.2014-12-22

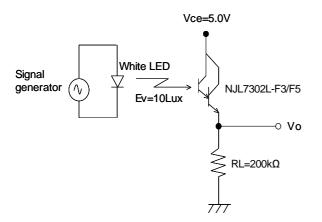
New Japan Radio Co., Ltd.

NJL7302L-F3/F5

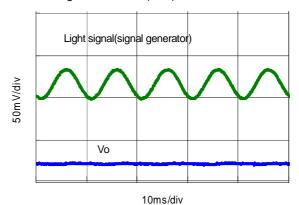


Resistance to optical noise of AC lamps

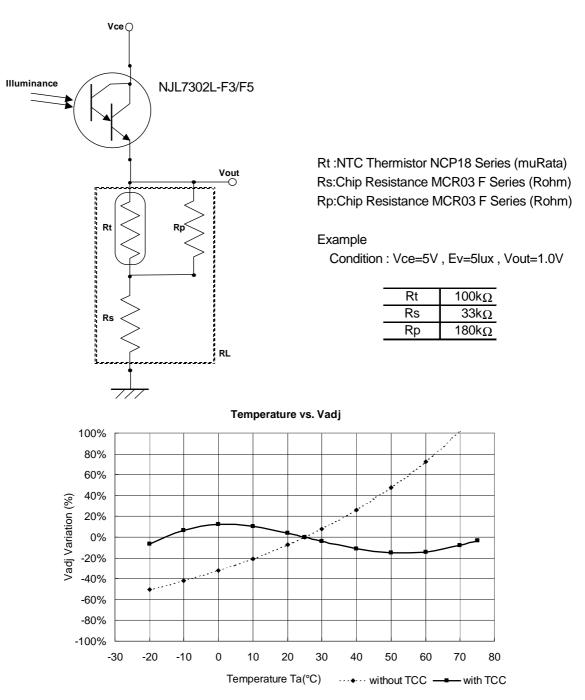




[light wave vs. Vo(mon)]

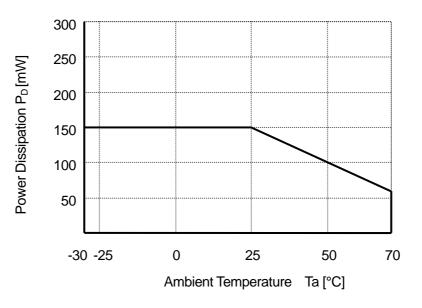


APPRICATION CIRCUIT (with Temperature Compensation Circuit (TCC))



POWER DISSIPATION VS. AMBIENT TEMPERATURE

Please, refer to the following Power Dissipation and Ambient Temperature. (Please note a special attention should be paid in designing of thermal radiation.)



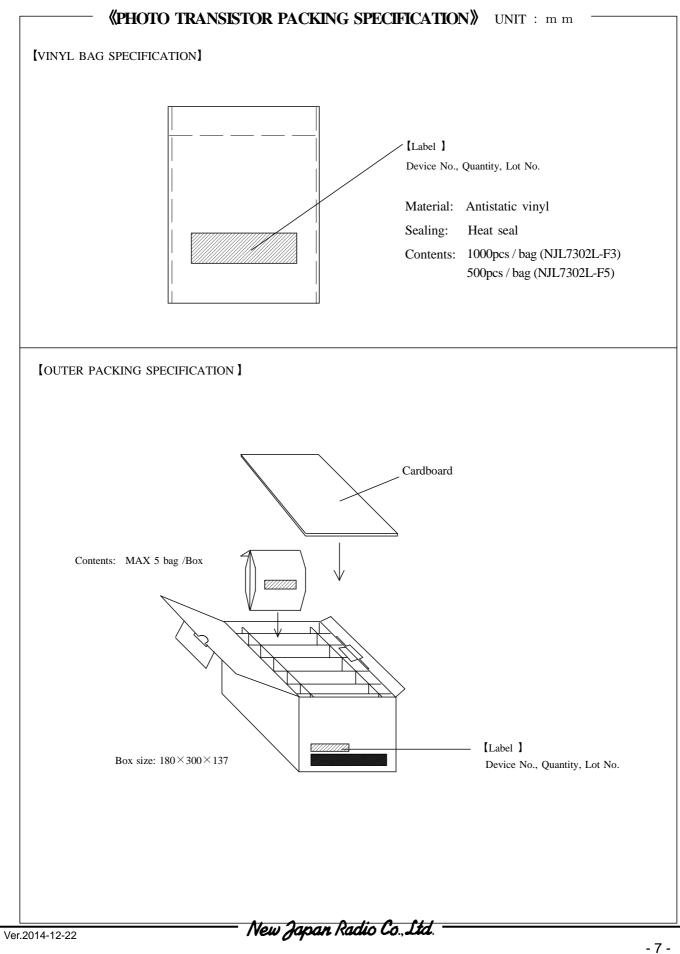
Power Dissipation - Ambient Temperature Characteristic

APPLICATION NOTES

Attention in handling

- (1) Treat not to touch the lens surface.
- (2) Avoid dust and any other foreign materials (flux, paints, bonding material, etc) on the lens surface.
- (3) Never to apply reverse voltage (V_{EC}) of more than 2V on the photo transistor when measuring the characteristics or adjusting the system. If applied, it causes to lower the sensitivity.
- (4) When mounting, special care has to be taken on the mounting position and tilting of the device because it is very important to place the device to the optimum position to the object.
- (5) Take care about rust of tiebar part. Because the tiebar is cut off that tiebar part of lead is not plated.

PACKING SPECIFICATION



MOUNTING METHOD

NOTE

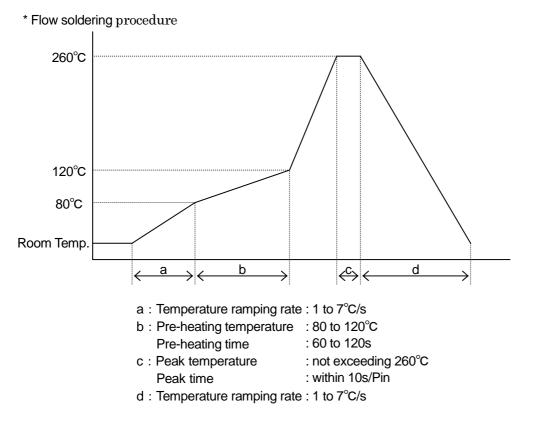
Mounting was evaluated with the following profiles in our company, so there was no problem. However, confirm mounting by the condition of your company beforehand.

Mounting: Twice soldering is allowed.

REFLOW SOLDERING METHOD

*Reflow soldering is not possible.

FLOW SOLDERING METHOD



The temperature indicates at the terminals.

* Soldering Position: At least 3mm from body. (Prevent the body temperature to rise as much as possible.)

- The resin gets softened right after soldered, so, the following care has to be taken.
 - Not to contact the lens surface to anything.
 - Not to dip the device into water or any solvents.
- It is recommended not to solder when the leads or between the lead get pulled, depressed or twisted.

IRON SOLDERING METHOD

* Recommended Iron Soldering conditions

Temperature of Iron	:	350°C or less	
Soldering time	:	within 3s (At a lead)	
Soldering Position	:	At least 4mm away from body.	(Prevent the temperature rise of the body.)

(Note1) Do not apply load to body and lead when soldering. (Note2) Do not heat the whole body when soldering.

IC STORAGE CONDITION AND ITS DURATION

(1) Temperature and humidity ranges.

Temperature:5 \sim 40 (°C)Humidity:30 \sim 75 (%)

Normally a package product does not have a quality problem such as package crack because of absorbing humidity. However, the above stated conditions are recommended for storage. Please note that an electrostatic discharge is apt to destroy the product under the dried environment below 30%.

It is also recommended to store the products avoiding the place where it creates dew with the products due to a sudden change in temperature.

(2) Please do not expose the products in the corrosive atmosphere.

- (3) Please store the products in dust free place.
- (4) Please do not expose the products to a direct sun light.
- (5) Please store the IC without adding a load.

(6) No need to worry about baking under above storage terms.

(7) The leads are silver plated and they are discolored if the device is left open to the air for long after taken out of the envelop. It causes deterioration of soldering characteristics. Mount the device as short as possible after opening the envelope.

■ STORAGE DURATION

Please store the products less than one year after opening the envelop is made.

For the products which storage duration are longer than one year, please check the solderability and if the leads are rusty before they are used.

[CAUTION]

The specifications on this databook are only given for information, without any guarantee as regards either mistakes or omissions. The application circuits in this databook are described only to show representative usages of the product and not intended for the guarantee or permission of any right including the industrial rights.

X-ON Electronics

Largest Supplier of Electrical and Electronic Components

Click to view similar products for Ambient Light Sensors category:

Click to view products by JRC manufacturer:

Other Similar products are found below :

ALS-PT243-3C/L177 IS31SE5000-UTLS2-TR EAALSDIC03RDLA0 SEN0390 0805-PTSM D021 TMD27721 VEML7700-TT ALS-PT19-315C/L177/TR8 BH1680FVC-TR AS7261-BLGT 180997-0006 OPT3001IDNPRQ1 OPT3007YMFT AS7262-BLGT AS7263-BLGT APS3227SP1C-P22 ALS-PDIC144-6C/L378 4681 NSL 19M51 NSL 4960 AS7211-BLGM AS7211-BLGT AS7220-BLGM AS7221-BLGM AS7261N-BLGM AS7263-BLGM AS72652-BLGM AS72652-BLGT AS7341-DLGM AS7341-DLGT TMD27253M TMD27553M TMD37024VCM TMD37193M TMD37253M TSL25403M TSL27403M AS72653-BLGT APDS-9007-020 APDS-9250 APDS-9306-065 LTR-507ALS-WA DY-FPD204-6B/L3 DY-FPD333-3B/L3 DY-FPD333B-A5 DY-FPD4134C-A3 DY-PD204-6B DY-PD234-6B DY-PD333B-A5 DY-PD673B-A2