

Serial No. : 2020-0736 DATE: 2020/11/6

SPECIFICATION

Product Name	CRYSTAL RESONATOR	
Туре	DST1610A	
Nominal Frequency	32.768kHz	
Spec No.	7BG03276A1W	

If there is a change in this specifications, the specification number may be changed.

	RECEIPT	
DATE		
RECEIVED		(signature) (name)

General Manufacturer of Quartz Devices

DAISHINKU CORP.

1389 Shinzaike, Hiraoka-cho, Kakogawa, Hyogo 675-0194 Japan

Phone: (81)79-425-3161 Fax.:(81)79-425-1134 http://www.kds.info/index_en.htm

C.ENG.

ENG.

K. Moriguchi

1. ELECTRICAL CHARACTERISTICS

(This test shall be performed under the conditions of temp.at +25±3°C,Relative humidity 60%max.)

1.1. NOMINAL FREQUENCY 32.768 kHz

1.2. OVERTONE ORDER Fundamental

1.3. LOADING CAPACITANCE(CL) 12.5 pF

1.4. FREQUENCY TOLERANCE $\pm 20 \times 10^{-6}$ max. (at $\pm 25 \pm 3^{\circ}$ C)

1.5. DRIVE LEVEL 0.1 μ W \pm 20% (0.5 μ W max.)

1.6. SERIES RESISTANCE 90 k Ω max. (at Series)

1.7. TURNOVER TEMPERATURE +25 ±5°C

1.8. PARABOLIC COEFFICIENT -0.04×10⁻⁶ / °C² max.

1.9. SHUNT CAPACITANCE 1.3 pF typ.

1.10. OPERATING TEMPERATURE RANGE -40 ~ +85 °C

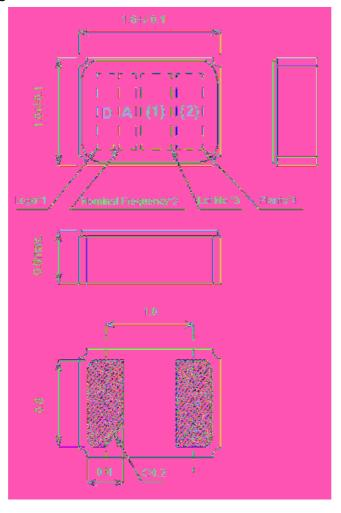
1.11. STORAGE TEMPERATURE RANGE -40 ~ +85 °C

1.12. INSULATION RESISTANCE 500 M Ω min. (at DC100±15V)

Title DST1610A TYPE QUARTZ CRYSTAL SPECIFICATION	Remark		
Date 2020/11/06	Spec No. 7BG03276A1W	Rev.	Page 1 / 12

2. DIMENSIONS AND MARKING

2.1. DIMENSIONS



unit : mm

Tolerance ± 0.1

Fig.-1

2.2. MARKING

Marking should be printed as follows:

Logo(*1), Nominal Frequency(*2), Lot No.(*3), Plants(*4)

*1 Manufacturer's trademark shall be marked 'D' as Logo.

*2 In case of 32.768kHz, nominal frequency shall be marked 'A'.

- *3 Lot No. shall be marked three figures.
- (1) Year:The last digit of the year.

Week: We gave the sequence of week numbers 01(first week) for production date.

There are starting from 1st of Jan.

However, add '0' figure to the first week during the 9th weeks.

The week means are from Sunday to Saturday.

ex. Manufactured day: 2020.01.01

0 01

Year Week

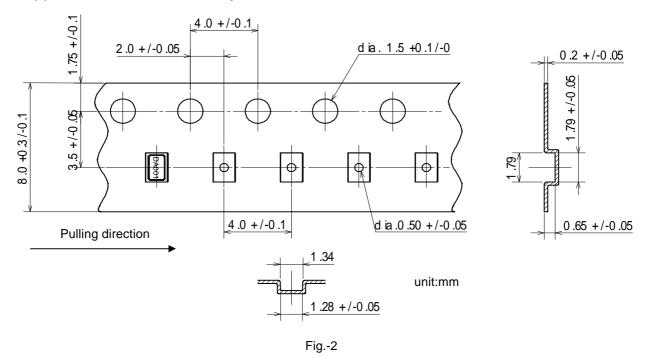
- *4 Plants puts "C" mark only for TIANJIN KDS CORP.
- (2) Tottori Production Div.:Nothing TIANJIN KDS CORP.:"C"

Title DST1610A TYPE QUARTZ CRYSTAL SPECIFICATION	Remark		
Date 2020/11/06	Spec No. 7BG03276A1W	Rev.	Page 2 / 12

3. PACKING

3.1. EMBOSS CARRIER TAPE AND REEL

(1)Dimensions of Emboss carrier tape



(2)Dimensions of tape reel

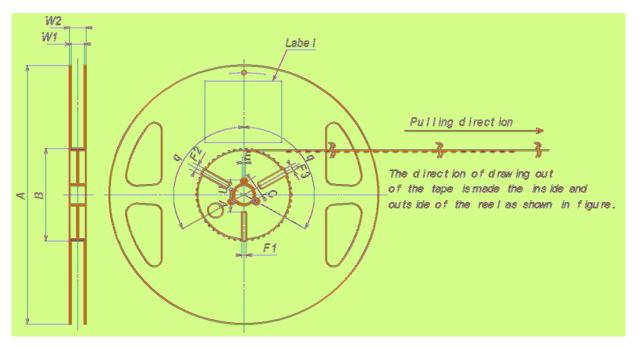


Fig.-3

Title DST1610A TYPE QUARTZ CRYSTAL SPECIFICATION	Remark		
Date 2020/11/06	Spec No. 7BG03276A1W	Rev.	Page 3 / 12

Table-1

|--|

Item		Mark Dimensions / Angle		
	Diameter		Α	Ф180 +0.0 / -3.0
Flange	Inside	Inside width		9.0 ± 0.3
	Outside	e width	W2	11.4 ± 1.0
	Inside d	liameter	В	Ф60 +1.0 / -0.0
			F1	3.0 ± 0.2
	Center	Width	F2	4.0 ± 0.2
	core slit	,	F3	5.0 ± 0.2
Center Core		Length	V	11.9
		Position	q	120 °
	Spindle diameter		С	Ф13 ± 0.2
	key Seats	Width	Е	2.0 ± 0.5
		Length	U	10.5 ± 0.4
		Position	q	120 °
	Indication of type		Sticker	label on one side of flange

(3)Storage Condition

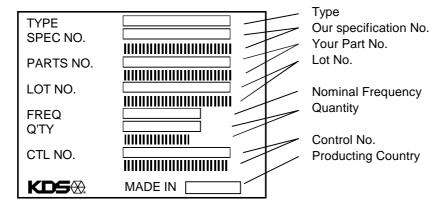
Temperature;+40°C max.,Relative Humidity;80% max. Storage Period:6months max.

(4)Standard packing quantity 3,000pcs./reel for Φ180

(5)Material of the tape

tape	Material
Carrier tape	Polystyrene,Carbon
Cover tape	Polyethylene

(6)Label Contents



Stick a label on the each reel.

Title DST1610A TYPE QUARTZ CRYSTAL SPECIFICATION	Remark		
Date 2020/11/06	Spec No. 7BG03276A1W	Rev.	Page 4 / 12

(7)Taping Dimension

Leader	Cover tape	The length of cover tape in the leader is more than 400mm		
		including empty embossed area.		
	Carrier tape	After all products were packaged, must remain more than		
		twenty pieces or 400mm empty embossed area, which should be sealed		
		by cover tape.		
Terminal	Cover tape			
		The empty embossed area which are sealed by cover tape		
	Carrier tape	must remain more than 40mm.		

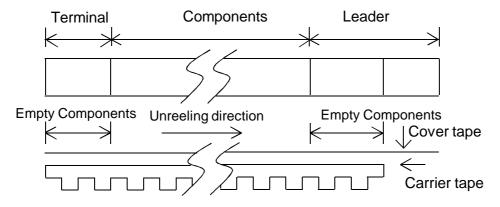


Fig.-4

(8) Joint of tape

The carrier tape and cover tape should not be jointed.

(9)Release strength cover tape

It has between 0.1~0.7N under following condition.

Pulling direction 165~180 °
Speed 300mm/min
Otherwise unless specified

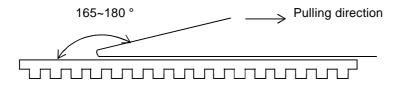


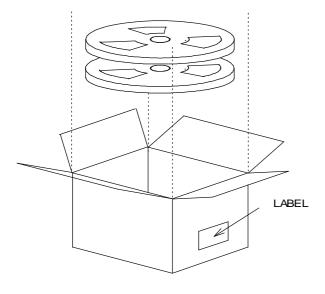
Fig.-5

The component must be free fall, when tear away the cover tape with upside-down the emboss carrier tape.

Title DST1610A TYPE QUARTZ CRYSTAL SPECIFICATION	Remark		
Date 2020/11/06	Spec No. 7BG03276A1W	Rev.	Page 5 / 12

3.2. PACKING

(1)The way of packing and label



Label contents
TYPE
SPEC NO.
LOT NO.
FREQ.
Q'TY
CTL NO.

Fig.-6

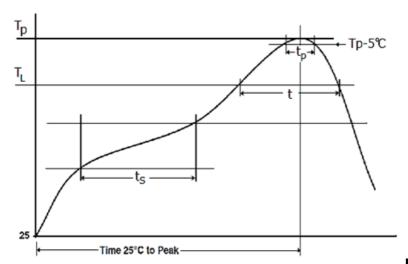
(2) The size of packing carton

There may be different size of packing carton used depending on the lot size. Also,the product packed inside shall be protected by air cushion.

Title DST1610A TYPE QUARTZ CRYSTAL SPECIFICATION	Remark		
DST1010A TTPE QUARTZ CRTSTAL SPECIFICATION			
Date	Spec No.	Rev.	Page
2020/11/06	7BG03276A1W		6 / 12

4. REFLOW CONDITIONS (REFERENCE)

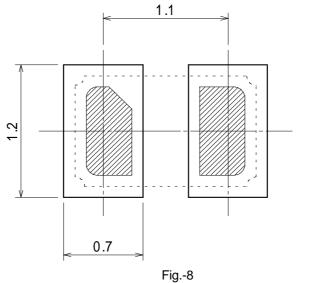
During the solder reflow process, please complete within following temperature period. Reflow soldering shall be allowed only 3times.



ts	(°C)	150~200
ts time	(s)	60~120
TL	(°C)	217
t time	(s)	60~90
Тр	(°C)	max. 260
tp	(s)	max. 30

Fig.-7

5. LAND PATTERN (REFERENCE)



unit:mm

Title		

DST1610A TYPE QUARTZ CRYSTAL SPECIFICATION

2020/11/06

Date

Remark

Spec No. 7BG03276A1W Rev.

Page

7 / 12

6. MECHANICAL ENDURANCE

6.1. SHOCK (MOUNTING DROP)

After the following test, parts shall conform specification table-2-A.

10cycles(60times) drop from 150cm heights to concrete.

Further, parts shall be solderd on substrate, fixed Aluminum materials(about 100g).

Substrate materials : FR-4, t=1.6mm

1cycle each 1times of 6directions

6.2. SHOCK (ACCELERATION)

After the following test, parts shall conform specification table-2-A. 1000m/s² by 6ms X,Y,Z each axis (6directions), 10cycles

6.3. VIBRATION

After the following test, parts shall conform specification table-2-A, and no abnormal appearance shall be observed.

(1)Frequency of Vibration: 10~2000Hz

(2)Amplitude total : Sine waves of 1.5mm (10~55Hz) and 200m/s² (55~2000Hz)

(3)Vibration axis : X,Y,Z

∴ X,Y,∠(4)Vibration period∴ X,Y,∠∴ 2h for each axis(5)Cvcle

(5)Cycle : 20min

6.4. SUBSTRATE BENDING

After the following test, parts shall conform specification table-2-A, and no abnormality shall be observed in external appearance and sealing tightnen and others shall be based on ET-7403 of EIAJ.

Mount the specimen on substrate. Apply the following pressure

Direction : see Fig.-9 : 1.0mm/s Speed Hours : 5±1s Amount of substrate: 3mm max. Substrate materials: FR-4, t=1.6mm

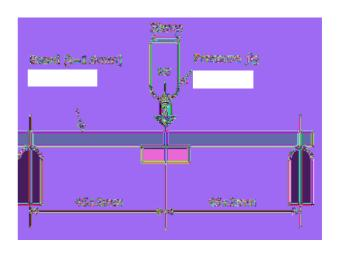


Fig.-9

Title	Remark		
DST1610A TYPE QUARTZ CRYSTAL SPECIFICATION			
Date	Spec No.	Rev.	Page
2020/11/06	7BG03276A1W		8 / 12

6.5. SHEAR

After the following test, parts shall conform specification table-2-A, and no abnormality shall be observed in external appearance and sealing tightness and others shall be based on ET-7403 of EIAJ.

Mount the specimen on substrate.

Apply the following pressure

Pressure jig: R0.5
Weight: 5N
Hours: 10±1s
Direction: see Fig.-10

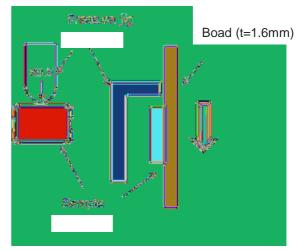


Fig.-10

6.6. BODY STRENGTH

After the following test, parts shall conform specification table-2-A, and no abnormality shall be observed in external appearance and sealing tightnen and others shall be based on ET-7403 of EIAJ.

Mount the specimen on substrate.

Apply the following pressure

Pressure jig: R0.5
Weight: 3N
Hours: 10±1s
Direction: see Fig.-11

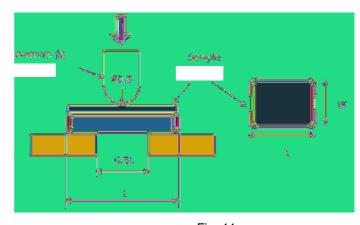


Fig.-11

6.7. SEAL

Less than 1.0×10⁻⁹ Pa·m³/s by Helium leak detector.

6.8. SOLDERABILITY

After the following test. More than 90% of terminal shall be covered by new solder.

3±0.5s dip in +245±5°C solder. (Solder composition : Sn-3Ag-0.5Cu) (Use rosin type flux for solder.)

6.9. RESISTANCE TO SOLDERING HEAT (REFLOW)

48h past at room temperature from following test,parts shall conform specification table-2-B. perform the attached reflow conditions to reference.

Title DST1610A TYPE QUARTZ CRYSTAL SPECIFICATION	Remark		
Date 2020/11/06	Spec No. 7BG03276A1W	Rev.	Page 9 / 12
2020/11/00	7BOOSETOATW		3 / 12

7. ENVIRONMENTAL ENDURANCE

7.1. HUMIDITY

2h past at room temperature after following test, parts shall conform specification table-2-C. 240h +85±2°C,relative humidity 85±5%.

7.2. LOW TEMPERATURE

2h past at room temperature after following test, parts shall conform specification table-2-B. 240h -40±2°C

7.3. HIGH TEMPERATURE

2h past at room temperature after following test, parts shall conform specification table-2-C. 240h +85±2°C

7.4. TEMPERATURE CYCLE

2h past at room temperature after 200cycles of following test,parts shall conform specification table-2-C.

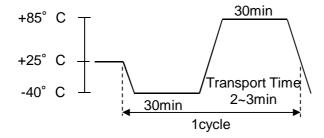


Fig.-12

8. SPECIFICATION

Table-2

	Frequency Variation Series Resistance Variation			
Α	\pm 5×10 ⁻⁶ \pm 10kΩ max.			
В	$\pm 10 \times 10^{-6}$ $\pm 10 k \Omega$ max.			
С	±15×10 ⁻⁶	±10kΩ max.		

Title	Remark		
DST1610A TYPE QUARTZ CRYSTAL SPECIFICATION			
Date	Spec No.	Rev.	Page
2020/11/06	7BG03276A1W		10 / 12

9. THE CAUTIONS ON USE FOR DST1610A

9.1. SOLDERING

Please perform reflow conditions within 3times.

9.2. MOUNT

Crystal products are designed to be compatible with automatic mounting. Be sure to have a mounting test in advance by using the actual mounting machine and check that the characteristics of the products are not damaged by the automatic mounting.

In the process where the boad is warped, such as board separation process, be careful that the warping does not influence the characteristics and soldering of crystal products.

Since mounting by Ultrasonic welding and processing have a possibility of an excessive vibration spreading inside a tuning fork crystal resonator and becoming the cause of characteristic deterioration and not oscillating, it does not recommend.

Please repair at +260°C in 10s within hot air.

9.3. WASHING

About use of the washing liquid of a basin system, an alcoholic system, and a chlorofluorocarbon-replacing material system, it is checking that it is satisfactory.

However please consult in advance about other washing liquid.

Tuning fork crystal resonators should not have ultrasonic washing because their frequency band is close to the washing frequency band of ultrasonic washing machines, very probably causing resonance destruction. To use ultrasonic washing to clean these resonators, tests must be performed in advance under actual application conditions.

9.4. DRIVE LEVEL

The piece of crystal it is processed very smaller than the conventional thing inside DST1610A series crystal unit may be damaged, if crystal resonators are exposed to an excessively high drive level. Please use the products within the limits specified in the catalogs and specifications.

9.5. HANDLING OF A PRODUCT

DST1610A series has sufficient intensity to fall and vibration.

However,if a crystal product is pressed hard,
be sure to check for any damages before using.

Crystal resonators should not have pattern
to avoid causing base crack.

Avoid heating this product at +280 deg.C or higher since its sealingmaterial may be melted.

9.6. STORAGE

Since the solderability of pins may deteriorate, please avoid storage in high-temperature, high-humidity place. Please store crystal products in a place free from direct sunlight and condensation.

Title DST1610A TYPE QUARTZ CRYSTAL SPECIFICATION	Remark			
Date 2020/11/06	Spec No. 7BG03276A1W	Rev.	Page 11 / 12	

2020-0736 REVISION RECORD

Rev.No	Date	Reason	Contents	Approved	Checked	Drawn
-	2020/11/06	-	The first edition.	Y.Miura	T.Koga	K.Moriguchi

X-ON Electronics

Largest Supplier of Electrical and Electronic Components

Click to view similar products for Crystals category:

Click to view products by KDS manufacturer:

Other Similar products are found below:

CX3225GB25000M0PPSZ1 718-13.2-1 7A-40.000MAAE-T FL2000085 99-BU 9B-15.360MBBK-B 9C-7.680MBBK-T H10S-12.000-18-EXT-TR ABC2-6.000MHZ-D4Z-T ABLS-20.000MHZ-D2-T ABS071-32.768KHZ-6-T R38-32.768-12.5-5PPM-NPB BTD1062E05A-513 21U15A-21.4MHZ RTX-781DF1-S-20.950 LFXTAL066198Cutt 9C-14.31818MBBK-T A-11.000MHZ-27 ABL-27.000MHZ-B4Y-T ABM11-132-24.000MHZ-T3 ABM3B1-25.000MHZ-D2Y-T SPT2A-.032768B SPT2A.032768G SSPT7F-9PF20-R LFXTAL065253Cutt LFXTAL066431Cutt XT9S20ANA14M7456 XT9SNLANA16M 7A-24.576MBBK-T 7B-30.000MBBK-T MMCC2R32.7680KHZ 7A-14.31818MBBK-T 6504-202-1501 6526-202-1501 ABLS-12.000MHZ-B2Y-T 7A-10.000MBBK-T SG636PCE-20.000MC 3404 E1SAA18-25.000M TR CM315D32768EZFT C1E-24.000-7-2020-R C1E-19.200-12-1530-X-R C1E-16.000-12-1530-X-R ABM11-16.000MHZ-9-B1U-T FL5000014 EUCA18-3.1872M FX0800015 425F35E027M0000 FP0800018 MS3V-T1R-32.768kHz-7pF-20PPM-TA-QC-Au