QGC Pyroelectric Infrared Gas Sensors, Analog



Overview

KEMET's QGC thin film pyroelectric gas sensors can be reduced in physical size and still provide high sensitivity with fast frequency operation, enabling this highly stable 1 to 4 element sensor in a TO39 package.

The sensor element is built into a low noise circuit that has an internal CMOS operational amplifier with a 10 G Ω feedback resistor outputting a voltage signal centred around half the supply rail.

For additional sources of information, please refer to https://ec.kemet.com/environmental-sensors/

Applications

- · Gas and gas flues
- HVAC (refrigerant or CO₂-driven ventilation system)
- · Industrial process and safety
- · Medical capnography and anesthesia
- · Handheld breath analysis and breath rate measurement
- · Breath actuated dispenser
- Automotive cabin air quality
- Exhaust (CO₂ content)
- · Home and building technology
- Environmental monitoring (ambient CO, level)
- Pollution air quality in home, office and car (excessive CO₂ level)

Benefits

- Fast, stable response over a wide operating frequency range
- 1, 2, or 4 sensor elements in one package
- · TO39 package
- Analog output
- · Various optical filter options
- Integrated operational ampflifier
- Evaluation kit 5 for Analog TO CO2 gas sensing evaluation









Ordering Information

USE	QGC	С	Α	REF1		0	0
Product Family	Series	Sensor Type	Mounting Type	Specification		Packaging	Version
Sensors	QGC = TO39 IR Gas Sensors	C = Circle D = Dual Q = Quad K = Evaluation kit	A = Sensor only 5 = Kit type 5	$0000 = Fixed$ $REF1 = Reference$ $C82L = CO_2$ $C82S = CO_2$ Special $C82N = CO_2$ Narrow $C82M = CO_2$ Medical $C821 = CO_2$ Medical $C8L1 = CO$ $C8N1 = CO$ Narrow $CH41 = CH_4$ $N8L1 = NO$	HC11 = H-C (1) HC21 = H-C (2) S821 = SO ₂ R121 = Refrigerant R12 (Freon) 50L1 = Broadband (5µm Long Pass) ANA1 = Anesthesia (Dual) N821 = NO ₂ SF61 = SF ₆ , Ethylene C82H = CO ₂ , CO, CH ₄ , NDIR AN11 = Anesthesia (Quad 1) AN21 = Anesthesia (Quad 2) EXH1 = Exhaust, Environmental	0 = Bulk	0

Environmental Compliance

All KEMET Gas Sensors are RoHS and REACH Compliant.



Article 33(1) of the REACH Regulation states that manufacturers and importers of articles (products) are required to notify their customers of the presence of any Substances of Very High Concern (SVHC) in their products exceeding 0.1% by weight and provide instructions on safe use of the product.

KEMET Corporation reports regarding the Article 33(1) of REACH Regulation as follows:

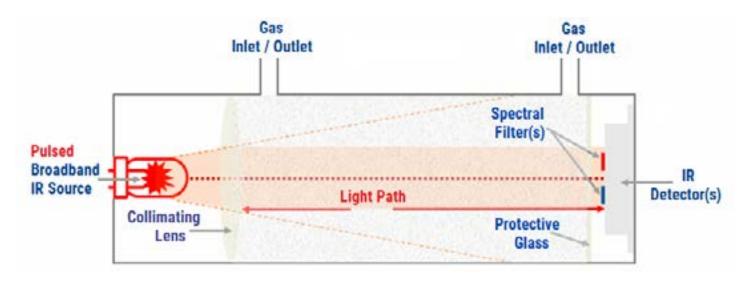
risks could occur in the case of inhalation or accidental oral uptake of powder ceramics.

- 1. Applicable Product: Gas Sensors (QGC, QGS & QGSM series)
- 2. Report for the content of REACH SVHC list:
 The product(s) above contains a substance by more than 0.1wt% per product weight that was published in the 8th update of the REACH SVHC substances (December 19, 2012).
- 3. Regarding the safety of the gas sensors (Piezoceramic products):
 The Piezoceramic that is used in this product becomes ceramic by sintering powder containing PZT as the main ingredient. It is chemically stable, with minimum risks toward the human body or environment within the intended use of the product. Please note that
- 4. Technical product information on the gas sensors (Piezoceramic products):
 The manufacturing technique of the "piezoceramic products" whose main ingredient is Lead Titanium Zirconium Oxide (PZT) has been established, and there is no alternative material that can exhibit superior performance than PZT at this moment. Please note that the piezoceramic is listed as an exempt on RoHS (2011/65/EU) AnnexIII (7c.1).
- 5. The responsibility of piezoceramic manufacturers:
 Piezoceramic manufacturers report information regarding PZT containment in their products to the customers to obey the article 33 of the REACH regulation

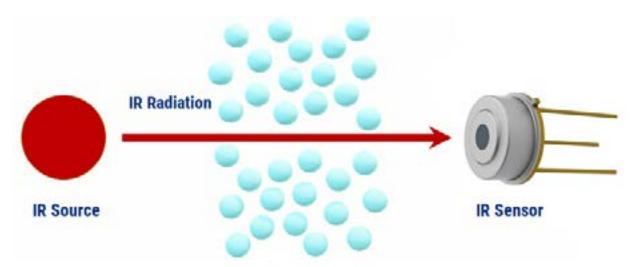


Infrared Spectroscopy

KEMET Infrared Sensors work in the MID Infrared Spectrum. They are a critical component -- but not the only component -- in a gas analysis system. An IR heat source and a suitable gas path "mechanical enclosure" are also required in order to complete the gas analysis system.



IR Absorption - Active IR Sensing



The IR source is directed as energy towards the sensor like an IR spotlight. Depending on the specific gas of interest or gas concentration levels between the IR source and the pyroelectric sensor, the IR transmitted is absorbed by the presence of the gas by a small amount. Understanding how much IR is being optically transmitted versus how much is received can indicate gas concentration levels.

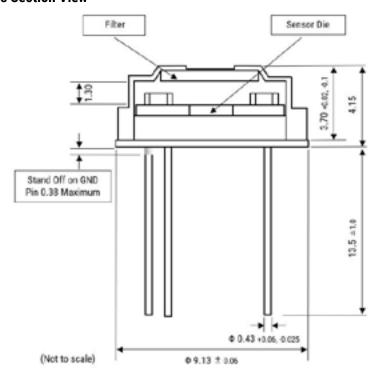
Filters are used to shorten the optical spectrum of the sensor to specifically match the gas of interest. These filters are usually included within the sensor, but for special cases KEMET can make optimised filters to suit customers specific gas requirements.



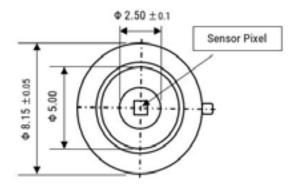
Dimensions - Millimeters

Single Sensor

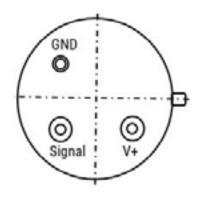
Cross Section View



Top View



Bottom View

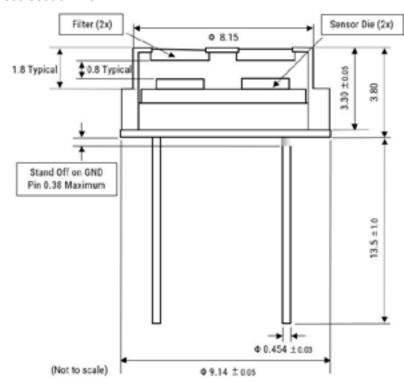




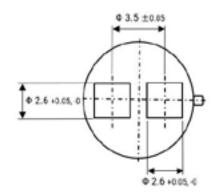
Dimensions - Millimeters cont.

Dual Sensor

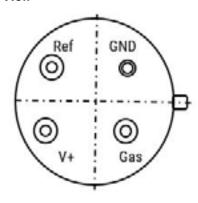
Cross Section View



Top View



Bottom View

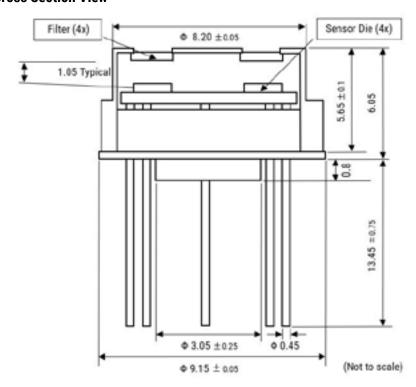




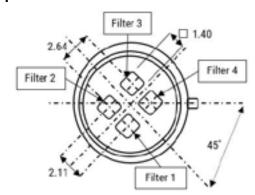
Dimensions - Millimeters cont.

Quad Sensor

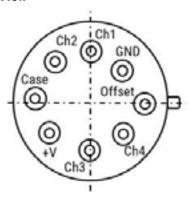
Cross Section View



Top View



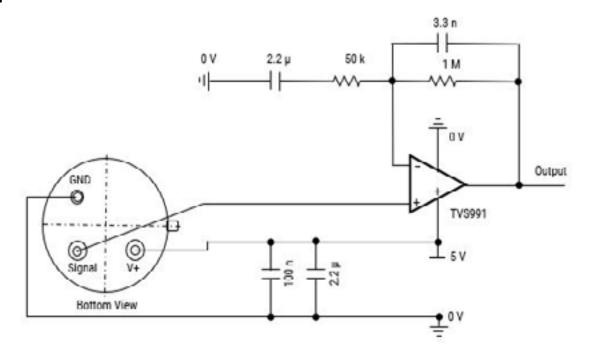
Bottom View



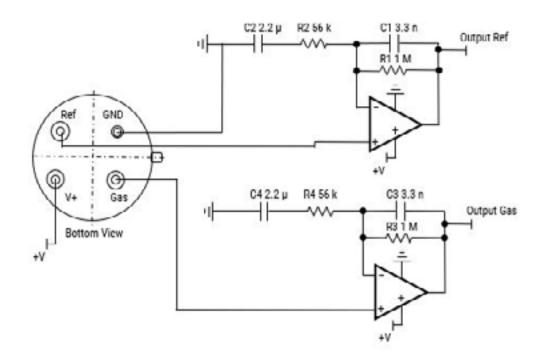


Recommended Circuit Diagram

Single Sensor



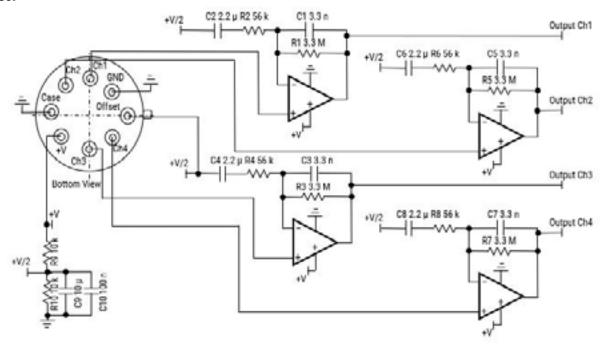
Dual Sensor





Recommended Circuit Diagram cont.

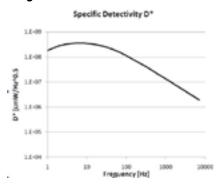
Quad Sensor

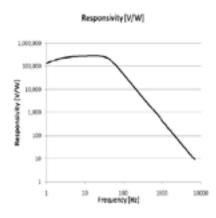


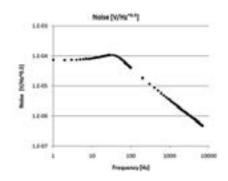


Performance Characteristics

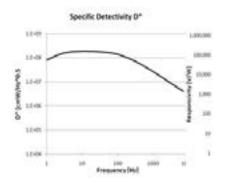
Single & Dual Sensor

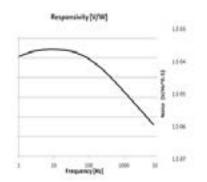







Quad Sensor









Part Number Specifications

Sensor Characteristics

Channel	Filter Aperture (mm)	Element Size (µm)	Package	Responsivity ¹ (V/W)	D*¹ (cm√Hz/W)	Noise¹ (µV√Hz)
Single sensor	2.5 ø			150,000	2.5 × 108	Maan 70
Dual sensor	2.6 x 2.6	1,000 x 1,000	TO39	150,000	3.5 x 10 ⁸	Mean 70
Quad sensor	0.7 x 0.325			100,000	1.5 x 10 ⁸	Mean 40

¹ 10 Hz, 500 K, room temperature, without window and optics.

Electrical Characteristics

Channel	Maximum Voltage ¹ (V)	Minimum Voltage (V)	Microphonics (μV/√Hz) at 10 Hz	Time Constant (ms)	Operating Temperature Range (°C)	Storage Temperature Range (°C)	Recommended offset Voltage (V)	Maximum offset Voltage (V)	Minimum offset Voltage (V)
Single sensor	8		S _{vih} ~2	~12			_	_	_
Dual sensor	-	2.7	VIB —	. –	-40 to +85	-40 to +110			
Quad sensor	5283		S _{vib} ~1	~10			+V/2 ²	+V-0.1 ²	0.1 ²

¹ Absolute maximum operating voltage.

Part Number (Single Sensor)

Dout Number	Channel 1	llee	Weight (gr)	
Part Number	CWL µm / (HPB nm)	Use		
USEQGCCAREF100	3.91 / (90)	Reference	0.93	
USEQGCCAC82L00	4.26 / (180)	CO ₂	0.93	
USEQGCCAC82S00	4.43 / (60)	CO ₂ (Special)	0.93	
USEQGCCAC82N00	4.30 / (110)	CO ₂ (Narrow)	0.93	
USEQGCCAC8L100	4.64 / (180)	CO	0.93	
USEQGCCAC8N100	4.64 / (90)	CO (Narrow)	0.93	
USEQGCCACH4100	3.30 / (160)	CH4	0.93	
USEQGCCAN8L100	5.30 / (180)	NO	0.93	
USEQGCCAHC1100	3.375 / (190)	H-C	0.93	
USEQGCCAS82100	7.30 / (200)	SO ₂	0.93	
USEQGCCAR12100	10.35 / (190)	Refrigerant R12 (Freon)	0.93	
USEQGCCA50L100	5.0 Long Pass	Broadband for bespoke filters	0.93	

² With reference to GND.

 $^{^3}$ Absolute maximum operating voltage 6.0 V. Output voltage normalised around mid-rail. Op-Amp with 10 G Ω feedback resistor.



Part Number Specifications cont.

Part Number (Dual Sensor)

Dort Number	Channel 1	Channel 2	llee	Weight	
Part Number	CWL µm /	(HPB nm)	Use	(gr)	
USEQGCDAC82L00	3.91 / (90)	4.26 / (180)	CO ₂	0.97	
USEQGCDAC82S00	3.91 / (90)	4.43 / (60)	CO ₂ (Special)	0.97	
USEQGCDAC82N00	3.91 / (90)	4.30 / (110)	CO ₂ (Narrow)	0.97	
USEQGCDAC82M00	3.70 / (110)	4.26 / (180)	CO ₂ (Medical)	0.97	
USEQGCDAC82100	4.90 / (130)	4.26 / (180)	CO ₂ (Medical)	0.97	
USEQGCDAC8L100	3.91 / (90)	4.64 / (180)	CO	0.97	
USEQGCDAC8N100	3.91 / (90)	4.64 / (90)	CO (Narrow)	0.97	
USEQGCDACH4100	3.91 / (90)	3.30 / (160)	CH4	0.97	
USEQGCDAN8L100	3.91 / (90)	5.30 / (180)	NO	0.97	
USEQGCDAHC1100	3.91 / (90)	3.33 / (160)	H-C (1)	0.97	
USEQGCDAHC2100	3.91 / (90)	3.375 / (190)	H-C (2)	0.97	
USEQGCDAS82100	3.91 / (90)	7.30 / (200)	SO ₂	0.97	
USEQGCDAR12100	8.94 / (225)	10.36 / (190)	Refrigerant R12 (Freon)	0.97	
USEQGCDA50L100	5.0 Long Pass	5.0 Long Pass	Broadband for bespoke filters	0.97	
USEQGCDAANA100	8.44 / (205)	4.26 / (180)	Anesthesia	0.97	
USEQGCDAN82100	3.91 / (90)	6.20 / (200)	NO ₂	0.97	
USEQGCDASF6100	3.91 / (90)	10.6 / (240)	SF ₆ , Ethylene	0.97	

Part Number (Quad Sensor)

Dout Number	Channel 1	Channel 2	Channel 3	Channel 4	llee	Weight
Part Number		CWL µm /	(HPB nm)		Use	(gr)
USEQGCQAC82H00	3.38 / (190)	3.91 / (90)	4.26 / (180)	4.64 / (180)	HC, CO, CO ₂	1.15
USEQGCQAAN1100	3.90 / (200)	3.90 / (200)	4.26 / (180)	8.416 / (180)	Anesthesia (1)	1.15
USEQGCQAAN2100	8.75 / (200)	9.62 / (230)	12.25 / (210)	8.55 / (180)	Anesthesia (2)	1.15
USEQGCQAEXH100	4.26 / (180)	4.64 / (180)	3.30 / (160)	3.91 / (90)	Exhaust, Environmental	1.15



Evaluation Kits

- · Quick prototype development
- · Easy way to evaluate

- · Easy to install software
- Digital output

The analog TO CO₂ Gas Sensing Evaluation kit is to enable the users to carry out a simple and effective demonstration of the QGC two channel CO₂ sensor, as well as to provide a flexible platform to start evaluation and design work with all others QGC TO-39 packaged gas sensors.

Part Number	Use	Includes	Weight (gr)
USEQGCK5000000	Analog TO CO ₂ Gas Sensing Evaluation Kit	PCB with C8051F350 microcontroller and ADC USEQGCDAC82L00, dual channel CO ₂ sensor Emitter drive PCB, with TO-39 IR emitter, reflector and sapphire window Brass gas cell ¹ 9 V DC power supply USB communications cable	250

¹ Not gas sealed, please consider safety if used with toxic gases.

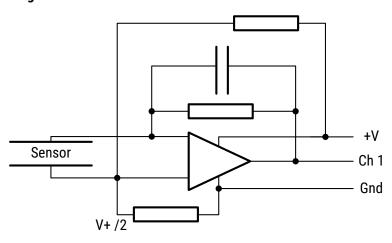




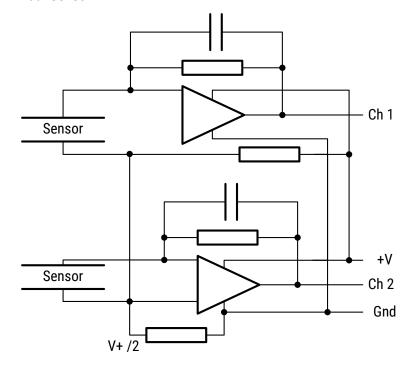
Part Schematic

Internal Schematics

Single Sensor



Dual Sensor

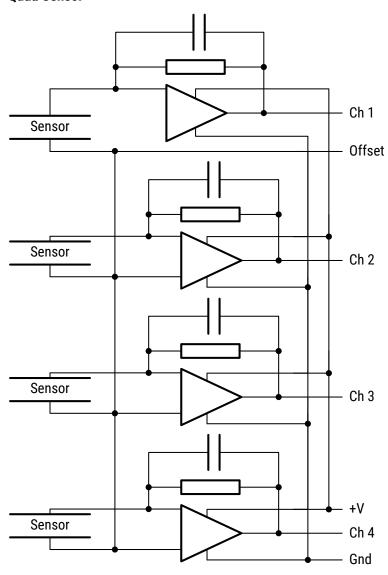




Part Schematic cont.

Internal Schematics cont.

Quad Sensor





Packaging

Part Number	Packaging Type	Pieces Per Tube	
USEQGCC*****			
USEQGCD*****	Tube	50	
USEQGCQ*****			

Part Number	Packaging Type	Piece Per Box
USEQGCK5000000	Cardboard Box	1

Handling Precautions

Pyroelectric Infrared Sensors should be kept away from indirect and direct sunlight, the headlights of cars, wind, and exposure to strong vibration and strong shock.

Do not use in water, alcohol ETA, corrosive gas or under sea breeze.

Do not be expose to corrosive substances.

Do not drop or apply any mechanical stress.

The performance of this device can be affected by ESD. Precautions should be used when handling and installing the sensor. Precision devices such as this sensor can be damaged or caused not to meet published specification due to ESD. Please note that there is limited ESD protection built-in as the device is optimised for low power consumption and low noise operation. Human Body Model (HBM), per JS-001: 2,000 V.

Pyroelectric Infrared Sensors should be stored in normal working environments.

Solderability will be degraded by exposure to high temperatures, high humidity, corrosive atmospheres, and long-term storage.

KEMET recommends that ambient storage conditions are < 30°C and < 60% relative humidity and that maximum storage temperature does not exceed 110°C. Atmospheres should be free of chlorine and sulfur-bearing compounds. Temperature fluctuations should be minimized to avoid condensation on the parts.

For optimized solderability sensors stock should be used promptly, preferably within 24 months of receipt.



KEMET Electronics Corporation Sales Offices

For a complete list of our global sales offices, please visit www.kemet.com/sales.

Disclaimer

All product specifications, statements, information and data (collectively, the "Information") in this datasheet are subject to change. The customer is responsible for checking and verifying the extent to which the Information contained in this publication is applicable to an order at the time the order is placed. All Information given herein is believed to be accurate and reliable, but it is presented without guarantee, warranty, or responsibility of any kind, expressed or implied.

Statements of suitability for certain applications are based on KEMET Electronics Corporation's ("KEMET") knowledge of typical operating conditions for such applications, but are not intended to constitute – and KEMET specifically disclaims – any warranty concerning suitability for a specific customer application or use. The Information is intended for use only by customers who have the requisite experience and capability to determine the correct products for their application. Any technical advice inferred from this Information or otherwise provided by KEMET with reference to the use of KEMET's products is given gratis, and KEMET assumes no obligation or liability for the advice given or results obtained.

Although KEMET designs and manufactures its products to the most stringent quality and safety standards, given the current state of the art, isolated component failures may still occur. Accordingly, customer applications which require a high degree of reliability or safety should employ suitable designs or other safeguards (such as installation of protective circuitry or redundancies) in order to ensure that the failure of an electrical component does not result in a risk of personal injury or property damage.

Although all product-related warnings, cautions and notes must be observed, the customer should not assume that all safety measures are indicted or that other measures may not be required.

When providing KEMET products and technologies contained herein to other countries, the customer must abide by the procedures and provisions stipulated in all applicable export laws and regulations, including without limitation the International Traffic in Arms Regulations (ITAR), the US Export Administration Regulations (EAR) and the Japan Foreign Exchange and Foreign Trade Act.

X-ON Electronics

Largest Supplier of Electrical and Electronic Components

Click to view similar products for Air Quality Sensors category:

Click to view products by Kemet manufacturer:

Other Similar products are found below:

GMS-MSTH2.S.V.3 MO86571 MO86561 076074 01 DE800.A.1 MF010-2-LC1 MF020-2-LC3 KGZ10-5PIN GMS10SENSORS IR25TT 208280-0001 IR11BD IR11GM IR12GM IR21BD GMS10-18C KGZ12 S-300L-3V-5000-SLEEP-UART MP7227-TC SGPC3-TR-2.5KS T6713-6H POLOLU-1482 3.000.475 3.000.496 HPMA115S0-XXX SGPC3-2.5k T3032-2-10K-24-P VQ6MB INIR-CD-5% VQ23TB IR11GJ VQ31MB IR11BR GP2Y1026AU0F VQ549ZD MHM501-00 MHM500-00A MHM305-01 MICS-4514 VQ548ZD-S SEN-09403 IR15TT MICS-5524 MICS-5914 MICS-2714 INIR-ME-100% T8100-D VQ21TB IR21EJ VQ603/2