# N8700 Series System DC Power Supplies

N8731A-42A (3.3 kW), N8754A-62A (5 kW)

### Family of Affordable Basic System DC Power Supplies

The Keysight Technologies, Inc. N8700 series system DC power supplies give you just the right performance — at just the right price — in a compact (2 U) package. This family of affordable 3300 W and 5000 W single-output programmable DC power supplies consists of 21 models for simple DC power applications.

They provide stable output power, built-in voltage and current measurement, and output voltage and current from 8 V to 600 V and 5.5 A to 400 A.

These economical supplies offer many system-ready features like multiple standard I/O interfaces to simplify and accelerate test-system development for R&D, design validation, and manufacturing engineers in the aerospace/defense, automotive, component and communications industries.

### Small, high-density package saves you rack space

The N8700 provides up to 5200 W in a small space-saving 2 U-high, 19-inch-wide package. Its air vents are in the front and rear (not on the top or bottom), so you can stack other instruments directly above or below it to save valuable rack space.

#### **Features**

- 21 Models: 3300 W and 5000 W output power
- Up to 600 V and up to 400 A
- Small, high density 2 U package
- Built-in voltage and current measurement
- Full protection from over-voltage and over-current
- Flexible AC input voltage options
- · LAN, USB, and GPIB interfaces standard





#### Easy front-panel operation

You can quickly and easily operate the power supply with its rotary knobs and buttons. Using the front-panel controls, you can make coarse or fine adjustments of output voltage and current, protection settings, and set power-on states (last setting memory or factory default setting). The output voltage and current are displayed simultaneously, and LED indicators show power supply status and operating modes. You can lock the front panel controls to protect against accidental power-supply parameter changes.

#### Extensive device protection

To safeguard your device from damage, the N8700 Series power supplies provide over-temperature, over-current and over-voltage protection (OVP) to shut down the power supply output when a fault condition occurs. They also offer an under-voltage limit (UVL) that prevents adjustment of the output voltage below a certain limit. The combination of UVL and OVP capabilities lets you create a protection window for sensitive load circuitry.

#### Simplify system connections

The N8700 Series power supplies comes standard with GPIB, Ethernet/LAN, and USB 2.0 interfaces giving you the flexibility to use your I/O interface of choice today and safeguard your test setup for the future. The N8700 is fully compliant with the LXI Class C specification.



Figure 1. Front panel control knobs and buttons make the N8700 easy to use in a system and on the bench



Figure 2. The N8700's standard LAN (LXI C), USB 2.0 and GPIB interfaces enable simple system connections

#### Remote access and control

The built-in Web server provides remote access and control of the instrument via a standard browser such as Microsoft Internet Explorer or Mozilla Firefox. This control goes above and beyond the LXI specification, giving users the ability to monitor and control the instrument from anywhere. Using the Web browser, you can set up, monitor and operate the N8700 remotely.

#### Easy system integration and configuration

To simplify system development, the N8700 comes standard with IVI-COM drivers. The N8700 supports the easy-to-use SCPI (Standard Commands for Programmable Instruments).

#### Flexible configuration: connect multiple units in parallel or series

Should you need greater output power, the N8700 series power supplies give you the flexibility to connect in parallel up to four identical units (same model number) for greater output current or connect two identical units (same model number) in series for greater output voltage (see output terminal isolation information).

#### Analog programming and monitoring

The output voltage and current can be programmed from zero to full scale by either an analog voltage 0 to 5 V or 0 to 10 V or by resistance of 0 to 5 k $\Omega$  or 0 to 10 k $\Omega$ .

#### Flexible AC input voltage options

The N8700 models offer flexible AC input voltage options. Every N8700 model can be purchased with either a 208 V 3-phase or 400 V 3-phase voltage input option. The 3.3 kW models have the additional option of a 230 V single-phase AC input voltage. Choose the one that best fits your operating environment. They also provide power factor correction.

Please choose carefully the AC input voltage option for your N8700 power supply. The AC input voltage cannot be changed without returning the unit to Keysight and placing a new order.

#### Rack mounting

The rack mount ears and handles are provided standard with every unit. In addition, the N5740A rack mount slide kit makes it easy to integrate an N8700 into a test rack by providing all the necessary hardware to rack mount an N8700 series power supply in only 2 U of rack space. The N5740A rack mount slide kit is the same kit used with the N5700 series.

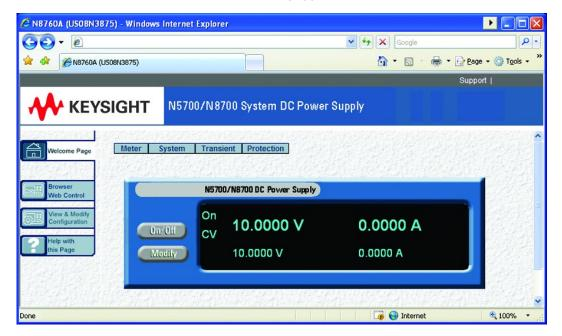


Figure 3. N8700 series web graphical user interface for remote access and control of the power supply

Table 1. Performance specifications, N8731A - N8736A

	N8731A	N8732A	N8733A	N8734A	N8735A	N8736A		
DC output ratings								
Voltage <sup>1</sup>	8 V	10 V	15 V	20 V	30 V	40 V		
Current <sup>2</sup>	400 A	330 A	220 A	165 A	110 A	85 A		
Power	3200 W	3300 W	3300 W	3300 W	3300 W	3400 W		
		Output rip	ople and noise					
CV <sub>p-p</sub> <sup>3</sup>	60 mV	60 mV	60 mV	60 mV	60 mV	60 mV		
CV <sub>rms</sub> <sup>4</sup>	8 mV	8 mV	8 mV	8 mV	8 mV	8 mV		
	Load effect							
CV load regulation 5	6.2 mV	6.5 mV	7.25 mV	8 mV	9.5 mV	11 mV		
CC load regulation <sup>6</sup>	85 mA	71 mA	49 mA	38 mA	27 mA	22 mA		
		Soul	rce effect					
CV line regulation <sup>7</sup>	2.8 mV	3 mV	3.5 mV	4 mV	5 mV	6 mV		
CC line regulation <sup>7</sup>	42 mA	35 mA	24 mA	18.5 mA	13 mA	10.5 mA		
		Program	ming accuracy					
Voltage <sup>1</sup> 0.05% +	4 mV	5 mV	7.5 mV	10 mV	15 mV	20 mV		
Current <sup>2</sup> , <sup>8</sup> 0.1% +	800 mA	660 mA	440 mA	330 mA	220 mA	170 mA		
Measurement accuracy								
Voltage 0.1% +	8 mV	10 mV	15 mV	20 mV	30 mV	40 mV		
Current 8 0.1% +	1200 mA	990 mA	660 mA	495 mA	330 mA	255 mA		
		Load transie	ent recovery time	e				
Time <sup>9</sup>	< 1 ms	< 1 ms	< 1 ms	< 1 ms	< 1 ms	< 1 ms		

Minimum voltage is guaranteed to maximum 0.2% of rated output voltage.

Minimum current is guaranteed to maximum 0.4% of rated output current.

<sup>5</sup> Hz - 1 MHz

From no-load to full-load, constant input voltage. Maximum drop in remote sense.

For load voltage change equal to the unit voltage rating, constant input voltage.

Single-phase and 3-Phase 208 V models: 170~265 VAC, constant load. 3-Phase 400 V models: 342~460 VAC, constant load. The constant current programming readback and monitoring accuracy does not include the warm-up and load regulation thermal

Time for output voltage to recover within 0.5% of its rated output for a load change 10 - 90% of rated output current, local sense.

Table 2. Performance specifications, N8737A - N8742A

	N8737A	N8738A	N8739A	N8740A	N8741A	N8742A
		DC outp	ut ratings			
Voltage <sup>1</sup>	60 V	80 V	100 V	150 V	300 V	600 V
Current <sup>2</sup>	55 A	42 A	33 A	22 A	11 A	5.5 A
Power	3300 W	3360 W	3300 W	3300 W	3300 W	3300 W
		Output ripp	ole and noise			
CV <sub>p-p</sub> <sup>3</sup>	60 mV	80 mV	100 mV	100 mV	300 mV	500 mV
CV <sub>rms</sub> <sup>4</sup>	8 mV	25 mV	25 mV	25 mV	100 mV	120 mV
		Load	l effect			
CV load regulation <sup>5</sup>	14 mV	17 mV	20 mV	27.5 mV	50 mV	95 mV
CC load regulation <sup>6</sup>	16 mA	13.4 mA	11.6 mA	9.4 mA	7.2 mA	6.1 mA
		Sourc	e effect			
CV line regulation <sup>7</sup>	8 mV	10 mV	12 mV	17 mV	32 mV	62 mV
CC line regulation <sup>7</sup>	7.5 mA	6.2 mA	5.3 mA	4.2 mA	3.1 mA	2.6 mA
		Programm	ing accuracy			
Voltage 0.05% +	30 mV	40 mV	50 mV	75 mV	150 mV	300 mV
Current 0.1% +	110 mA	84 mA	66 mA	44 mA	22 mA	11 mA
		Measurem	ent accuracy			
Voltage 0.1% + 1	60 mV	80 mV	100 mV	150 mV	300 mV	600 mV
Current 0.1% + 8	165 mA	126 mA	99 mA	66 mA	33 mA	16.5 mA
		Load transier	nt recovery time	•		
Time <sup>9</sup>	< 1 ms	< 1 ms	< 1 ms	< 2 ms	< 2 ms	< 2 ms

<sup>&</sup>lt;sup>1</sup> Minimum voltage is guaranteed to maximum 0.2% of rated output voltage.

Minimum current is guaranteed to maximum 0.4% of rated output current.

<sup>20</sup> MHz

<sup>5</sup> Hz - 1 MHz

From no-load to full-load, constant input voltage. Maximum drop in remote sense.
For load voltage change equal to the unit voltage rating, constant input voltage.
Single-phase and 3-Phase 208 V models: 170~265 VAC, constant load. 3-Phase 400 V models: 342~460 VAC, constant load.
The constant current programming readback and monitoring accuracy does not include the warm-up and load regulation thermal

Time for output voltage to recover within 0.5% of its rated output for a load change 10 - 90% of rated output current, local sense.

Table 3. Supplemental Characteristics

	N8731A	N8732A	N8733A	N8734A	N8735A	N8736A		
Output response time								
Up-prog response time 10	80 ms							
Down-prog response time Full-load <sup>10</sup>	20 ms	100 ms	100 ms	100 ms	160 ms	160 ms		
Down-prog response time No-load <sup>11</sup>	500 ms	600 ms	700 ms	800 ms	900 ms	1000 ms		
Command response time	e (add this to th	ne output resp	onse time to o	btain the total	programming	time)		
	100 ms (typical)							
	Rer	note sense co	mpensation					
	2 V	2 V	2 V	2 V	5 V	5 V		
	(	Over-voltage p	rotection					
Range	0.5-10 V	0.5-12 V	1-18 V	1-24 V	2-36 V	2-44 V		
		Output ripple a	and noise					
CC rms <sup>12</sup>	1300 mA	1200 mA	880 mA	660 mA	300 mA	200 mA		
	Programming	resolution/me	easurement re	solution				
Voltage	0.96 mV	1.2 mV	1.8 mV	2.4 mV	3.6 mV	4.8 mV		
Current	48 mA	39.6 mA	26.4 mA	19.8 mA	13.2 mA	10.2 mA		
	Front panel d	isplay accurac	cy (4 digits; ±	1 count)				
Voltage	40 mV	50 mV	75 mV	100 mV	150 mV	200 mV		
Current	2000 mA	1650 mA	1100 mA	825 mA	550 mA	425 mA		
Temperature stability (over	8 hours, after	a 30 minute w	arm-up, with c	onstant line, le	oad, and temp	erature)		
Voltage	4 mV	5 mV	7.5 mV	10 mV	15 mV	20 mV		
Current	200 mA	165 mA	110 mA	82.5 mA	55 mA	42.5 mA		
Temperature coefficient (after a 30 minute warm-up)								
Voltage (from rated output voltage)	100 PPM/°C	100 PPM/°C	100 PPM/°C	100 PPM/°C	100 PPM/°C	100 PPM/°C		
Current (from rated output current)	200 PPM/°C	200 PPM/°C	200 PPM/°C	200 PPM/°C	200 PPM/°C	200 PPM/°C		

From 10% to 90% or 90% to 10% of rated output voltage, with rated, resistive load.

From 90% to 10% of rated output voltage.

For 8 V - 15 V models the ripple is measured from 2 V to rated output voltage and rated output current. For other models, the ripple is measured at 10 - 100% of rated output voltage and rated output current.

Table 4. Supplemental Characteristics

	N8737A	N8738A	N8739A	N8740A	N8741A	N8742A
		Output respon	nse time			
Up-prog response time 10	150 ms	250 ms				
Down-prog response time Full-load <sup>10</sup>	160 ms	300 ms	300 ms	300 ms	300 ms	500 ms
Down-prog response time No-load <sup>11</sup>	1100 ms	1200 ms	1500 ms	2000 ms	3500 ms	4000 ms
Command response time	(add this to th	ne output resp	onse time to o	btain the total	programming	time)
	100 ms (typical)					
	Rer	note sense co	mpensation			
	5 V	5 V	5 V	5 V	5 V	5 V
	(	Over-voltage p	rotection			
Range	5-66 V	5-88 V	5-110 V	5-165 V	5-330 V	5-660 V
	(	Output ripple a	ind noise			
CC rms <sup>12</sup>	100 mA	80 mA	70 mA	60 mA	20 mA	10 mA
	Programming	resolution/me	easurement res	solution		
Voltage	7.2 mV	9.6 mV	12 mV	18 mV	36 mV	72 mV
Current	6.6 mA	5 mA	4 mA	2.6 mA	1.3 mA	0.66 mA
	Front panel d	isplay accurac	y (4 digits; ±	l count)		
Voltage	300 mV	400 mV	500 mV	750 mV	1500 mV	3000 mV
Current	275 mA	210 mA	165 mA	110 mA	55 mA	27.5 mA
Temperature stability (over	8 hours, after	a 30 minute w	arm-up, with c	onstant line, lo	oad, and temp	erature)
Voltage	30 mV	40 mV	50 mV	75 mV	150 mV	300 mV
Current	27.5 mA	21 mA	16.5 mA	11 mA	5.5 mA	2.8 mA
	Temperature c	oefficient (afte	r a 30 minute	warm-up)		
Voltage (from rated output voltage)	100 PPM/°C	100 PPM/°C	100 PPM/°C	100 PPM/°C	100 PPM/°C	100 PPM/°C
Current (from rated output current)	200 PPM/°C	200 PPM/°C	200 PPM/°C	200 PPM/°C	200 PPM/°C	200 PPM/°C

From 10% to 90% or 90% to 10% of rated output voltage, with rated, resistive load.
 From 90% to 10% of rated output voltage.
 For 8 V - 15 V models the ripple is measured from 2 V to rated output voltage and rated output current. For other models, the ripple is measured at 10 - 100% of rated output voltage and rated output current.

Table 5. Performance Specifications

	N8754A	N8755A	N8756A	N8757A	N8758A		
		DC output rating	S				
Voltage <sup>1</sup>	20 V	30 V	40 V	60 V	80 V		
Current <sup>2</sup>	250 A	170 A	125 A	85 A	65 A		
Power	5000 W	5100 W	5000 W	5100 W	5200 W		
		Dutput ripple and n	oise				
CV <sub>p-p</sub> <sup>3</sup>	75 mV	75 mV	75 mV	75 mV	100 mV		
CV <sub>rms</sub> <sup>4</sup>	10 mV	10 mV	10 mV	10 mV	15 mV		
		Load effect					
CV load regulation <sup>5</sup>	8 mV	9.5 mV	11 mV	14 mV	17 mV		
CC load regulation <sup>6</sup>	250 mA	170 mA	125 mA	85 mA	65 mA		
		Source effect					
CV line regulation <sup>7</sup>	2 mV	3 mV	4 mV	6 mV	8 mV		
CC line regulation <sup>7</sup>	125 mA	85 mA	62.5 mA	42.5 mA	32.5 mA		
	F	Programming accu	racy				
Voltage <sup>1</sup> 0.025% +	15 mV	22.5 mV	30 mV	45 mV	60 mV		
Current <sup>2, 8</sup> 0.1% +	750 mA	510 mA	375 mA	255 mA	195 mA		
Measurement accuracy							
Voltage 0.025% +	25 mV	37.5 mV	50 mV	75 mV	100 mV		
Current <sup>2, 8</sup> 0.1% +	750 mA	510 mA	375 mA	255 mA	195 mA		
	Loa	d transient recove	ry time				
Time <sup>9</sup>	< 1 ms	< 1 ms	< 1 ms	< 1 ms	< 1 ms		

 $<sup>^{1}\,</sup>$  Minimum voltage is guaranteed to maximum 0.2% of rated output voltage  $^{2}\,$  Minimum current is guaranteed to maximum 0.4% of rated output current.

<sup>&</sup>lt;sup>3</sup> 20 MHz

<sup>5</sup> Hz - 1 MHz

 <sup>5</sup> Hz - 1 MHz
 From no-load to full-load, constant input voltage. Maximum drop in remote sense.
 For load voltage change equal to the unit voltage rating, constant input voltage.
 Single-phase and 3-Phase 208 V models: 170~265 VAC, constant load. 3-Phase 400 V models: 342~460 VAC, constant load.
 The constant current programming readback and monitoring accuracy does not include the warm-up and load regulation thermal drift.
 Time for autout voltage to recover within 0.5% of its rated output for a load change 10 - 90% of rated output current, local sense

Time for output voltage to recover within 0.5% of its rated output for a load change 10 - 90% of rated output current, local sense.

Table 6. Performance Specifications

	N8759A	N8760A	N8761A	N8762A			
	DC outpu	t ratings					
Voltage <sup>1</sup>	100 V	150 V	300 V	600 V			
Current <sup>2</sup>	50 A	34 A	17 A	8.5 A			
Power	5000 W	5100 W	5100 W	5100 W			
	Output rippl	e and noise					
CVp-p <sup>3</sup>	100 mV	120 mV	300 mV	500 mV			
CVrms <sup>4</sup>	15 mV	25 mV	60 mV	120 mV			
	Load	effect					
CV load regulation <sup>5</sup>	20 mV	27.5 mV	50 mV	95 mV			
CC load regulation <sup>6</sup>	50 mA	34 mA	17 mA	8.5 mA			
	Source	effect					
CV line regulation <sup>7</sup>	10 mV	15 mV	30 mV	60 mV			
CC line regulation <sup>7</sup>	25 mA	17 mA	8.5 mA	4.3 mA			
	Programmin	g accuracy					
Voltage <sup>1</sup> 0.025% +	75 mV	112.5 mV	225 mV	450 mV			
Current <sup>2, 8</sup> 0.1% +	150 mA	102 mA	51 mA	25.5 mA			
Measurement accuracy							
Voltage 0.025% +	125 mV	187.5 mV	375 mV	750 mV			
Current 8 0.1% +	150 mA	102 mA	51 mA	25.5 mA			
	Load transient	recovery time					
Time <sup>9</sup>	< 1 ms	< 2 ms	< 2 ms	< 2 ms			

 $<sup>^{1}</sup>$  Minimum voltage is guaranteed to maximum 0.2% of rated output voltage.

<sup>&</sup>lt;sup>2</sup> Minimum current is guaranteed to maximum 0.4% of rated output current.

<sup>&</sup>lt;sup>3</sup> 20 MHz

From no-load to full-load, constant input voltage. Maximum drop in remote sense.

From no-load to full-load, constant input voltage. Maximum grow in some state of the following state of the unit voltage rating, constant input voltage.

For load voltage change equal to the unit voltage rating, constant input voltage.

Single-phase and 3-Phase 208 V models: 170~265 VAC, constant load. 3-Phase 400 V models: 342~460 VAC, constant load.

The constant current programming readback and monitoring accuracy does not include the warm-up and load regulation thermal

<sup>9</sup> Time for output voltage to recover within 0.5% of its rated output for a load change 10 - 90% of rated output current, local sense.

Table 7. Supplemental Characteristics

	N8754A	N8755A	N8756A	N8757A	N8758A
	Output	response time			
Up-prog response time 10	30 ms	30 ms	30 ms	50 ms	50 ms
Down-prog response time Full-load <sup>10</sup>	50 ms	80 ms	80 ms	80 ms	100 ms
Down-prog response time No-load <sup>11</sup>	700 ms	800 ms	900 ms	1000 ms	1200 ms
Command response time (add the	nis to the outpu	t response time	to obtain the to	otal programmir	ng time)
	100 ms (typical)				
	Remote ser	se compensati	on		
	2 V	5 V	5 V	5 V	5 V
	Over-vol	tage protection			
Range	1-24 V	2-36 V	2-44 V	5-66 V	5-88 V
	Output ri	pple and noise			
CC rms <sup>12</sup>	1000 mA	460 mA	300 mA	150 mA	120 mA
Progra	amming resoluti	ion/measureme	nt resolution		
Voltage	2.4 mV	3.6 mV	4.8 mV	7.2 mV	9.6 mV
Current	30 mA	20.4 mA	15 mA	10.2 mA	7.8 mA
Front	panel display a	ccuracy (4 digits	s; ± 1 count)		
Voltage	100 mV	150 mV	200 mV	300 mV	400 mV
Current	1250 mA	850 mA	625 mA	425 mA	325 mA
Temperature stability (over 8 hour	s, after a 30 mir	iute warm-up, w	vith constant lin	e, load, and ten	perature)
Voltage	10 mV	15 mV	20 mV	30 mV	40 mV
Current	125 mA	85 mA	62.5 mA	42.5 mA	32.5 mA
	Tempera	ture coefficient			
Voltage (from rated output voltage)	100 PPM/°C	100 PPM/°C	100 PPM/°C	100 PPM/°C	100 PPM/°C
Current (from rated output current)	100 PPM/°C	100 PPM/°C	100 PPM/°C	100 PPM/°C	100 PPM/°C

From 10% to 90% or 90% to 10% of rated output voltage, with rated, resistive load.
 From 90% to 10% of rated output voltage.
 For 8 V - 15 V models the ripple is measured from 2 V to rated output voltage and rated output current. For other models, the ripple is measured at 10 - 100% of rated output voltage and rated output current.

Table 8. Supplemental Characteristics

	N8759A	N8760A	N8761A	N8762A			
	Output respons	e time					
Up-prog response time <sup>10</sup>	50 ms	50 ms	50 ms	100 ms			
Down-prog response time Full-load <sup>10</sup>	100 ms	100 ms	100 ms	200 ms			
Down-prog response time No-load <sup>11</sup>	1500 ms	2000 ms	2500 ms	3000 ms			
Command response time (add this to	the output respon	se time to obtain t	he total programm	ning time)			
	100 ms (typical)	100 ms (typical)	100 ms (typical)	100 ms (typical)			
Remote sense compensation							
	5 V	5 V	5 V	5 V			
	Over-voltage pro	tection					
Range	5-110 V	5-165 V	5-330 V	5-660 V			
	Output ripple an	d noise					
CC rms <sup>12</sup>	100 mA	90 mA	30 mA	15 mA			
Programm	ng resolution/Mea	surement resolution	on				
Voltage	12 mV	18 mV	36 mV	72 mV			
Current	6 mA	4.1 mA	2 mA	1 mA			
Front pane	l display accuracy	(4 digits; ± 1 coun	t)				
Voltage	500 mV	750 mV	1500 mV	3000 mV			
Current	250 mA	170 mA	85 mA	42.5 mA			
Temperature stability (over 8 hours, aft	er a 30 minute war	m-up, with consta	nt line, load, and te	emperature)			
Voltage	50 mV	75 mV	150 mV	300 mV			
Current	25 mA	17 mA	8.5 mA	4.3 mA			
Temperature	e coefficient (after	a 30 minute warm-	up)				
Voltage (from rated output voltage)	100 PPM/°C	100 PPM/°C	100 PPM/°C	100 PPM/°C			
Current (from rated output current)	100 PPM/°C	100 PPM/°C	100 PPM/°C	100 PPM/°C			

From 10% to 90% or 90% to 10% of rated output voltage, with rated, resistive load.
 From 90% to 10% of rated output voltage.
 For 8 V - 15 V models the ripple is measured from 2 V to rated output voltage and rated output current. For other models, the ripple is measured at 10 - 100% of rated output voltage and rated output current.

Table 9. Supplemental Characteristics

Analog programming and monitoring	All models (unless otherwise specified)				
V <sub>out</sub> voltage programming	0-100%, 0-5 V or 0-10 V, user selectable. Accuracy and linearity: $\pm$ 0.5% of rated $V_{out}$ .				
l <sub>out</sub> voltage programming <sup>13</sup>	0-100%, 0-5 V or 0-10 V, user selectable. Accuracy and linearity: $\pm$ 1% of rated $I_{out}$ .				
V <sub>out</sub> resistor programming	0-100%, 0-5/10 Kohm full scale, user selectable. Accuracy and linearity: $\pm$ 1% of rated $V_{\text{out}}$ .				
I <sub>out</sub> resistor programming <sup>13</sup>	0-100%, 0-5/10 Kohm full scale, user selectable. Accuracy and linearity: ± 1.5% of rated l <sub>out</sub> .				
On/Off control (rear panel)	Controlled by voltage: 0-0.6 V/2-15 V, or dry contact, user selectable logic.				
Output current monitor 13	0-5 V or 0-10 V, user selectable, Accuracy: ± 1%.				
Output voltage monitor	0-5 V or 0-10 V, user selectable, Accuracy: ± 1%.				
Power supply OK signal	TTL high (4-5 V) = OK; 0 V = Fail; 500 ohm series resistance.				
CV/CC Indicator	3.3 kW: CV = TTL high (4-5 V) (source current: 10 mA); CC = TTL low (0-0.6 V) (sink current = 10 mA)				
Enable/disable	Dry contact. Open: off, Short: on. Max. voltage at terminal = 6 V				
	Series and parallel capability				
Parallel operation	Up to 4 identical units (same model number) can be connected in primary/secondary mode with single-wire current balancing				
Series operation	Up to 2 identical units (same model number) can be connected using external protection diodes (see Output Terminal Isolation)				
	Savable states				
In volatile memory	16 (in memory locations 0-15)				
	Interface capabilities				
GPIB	SCPI - 1993, IEEE 488.2 compliant interface				
LXI Compliance	Class C (only applies to units with the LXI label on the front panel)				
USB 2.0	Requires Keysight I/O Library version M.01.01 and up, or 14.0 and up				
10/100 LAN	Requires Keysight I/O Library version L.01.01 and up, or 14.0 and up				
	Environmental conditions				
Environment	Indoor use, installation category II (AC input), pollution degree 2				
Operating temperature	0 °C to 40 °C @ 100% load				
Storage temperature	–20 °C to 70 °C				
Operating humidity	30% to 90% relative humidity (no condensation)				
Storage humidity	10% to 95% relative humidity (no condensation)				
	Up to 3000 meters.				
Altitude	Above 2000 m, derate the output current by 2%/100 m and derate the maximum ambient temperature by 1°C/100 m.				
Built-in Web server	Requires Internet Explorer 5+ or Netscape 6.2+				

<sup>&</sup>lt;sup>13</sup> The constant current programming readback and monitoring accuracy does not include the warm-up and load regulation thermal drift.

Table 10. Supplemental Characteristics

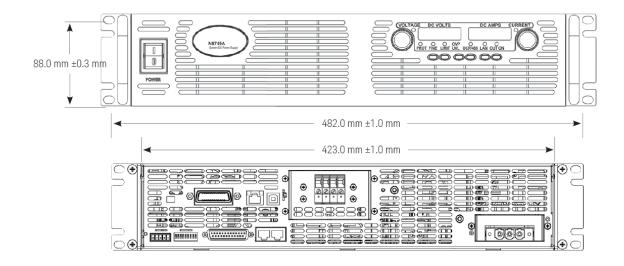
Dimensions	All models (unless otherwise specified)					
Excluding connectors and handles	Height: 88 mm (3.46 in); Width: 423 mm (16.65 in); Depth: 442.5 mm (17.42 in)					
	Weight					
	3.3 kW: 13 kg (28.6 lbs.); 5 kW: 16 kg (35.2 lbs.)					
	Regulatory compliance					
	Complies with the European EMC directive 89/336/EEC for Class A test and measurement products.					
	Complies with the Australian standard and carries the C-Tick mark.					
EMC	This ISM device complies with Canadian ICES-001. Cet appareil ISM est conforme à la norme NMB-001 du Canada.					
	Electrostatic discharges > 1 kV near the I/O connectors may cause the unit to reset and require operator intervention.					
	Complies with the European Low Voltage Directive 73/23/EEC and carries the CE-marking.					
Safety	Complies with the US and Canadian safety standards for test and measurement products.					
	Any LEDs used in this product are Class 1 LEDs as per IEC 825-1					
	Acoustic noise declaration					
	Statements provided to comply with requirements of the German Sound Emission Directive, from 18 January 1991:					
	Sound Pressure Lp < 70 dB(A), *At Operator Position, *Normal Operation, *According to EN 27779 (Type Test).					
	Schalldruckpegel Lp < 70 dB(A) *Am Arbeitsplatz, *Normaler Betrieb, *Nach EN 27779 (Typprüfung).					
	Output terminal isolation					
8 V to 60 V units	No output terminal may be more than $\pm$ 60 VDC from any other terminal or chassis ground.					
80 V to 600 V units	No positive output terminal may be more than $\pm$ 600 VDC from any other terminal or chassis ground.					
OU V TO OUU V UIIIIS	No negative output terminal may be more than $\pm$ 400 VDC from any other terminal or chassis ground.					

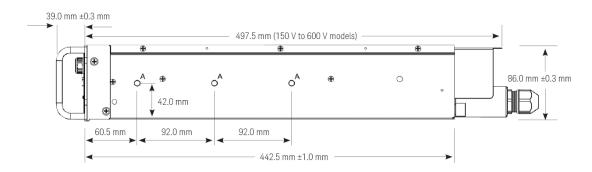
Table 11. Supplemental Characteristics

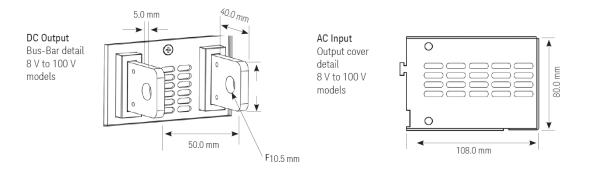
AC Input	All models (	unless otherwise specified)		
Nominal input	230 VAC single-phase option 14	190 - 240 VAC; 50/60 Hz		
	208 VAC 3-phase option	190 - 240 VAC; 50/60 Hz		
	400 VAC 3-phase option	380 - 415 VAC; 50/60 Hz		
Input current	230 VAC single-phase option 14	23 - 24 A Max @ 100% load		
	208 VAC 3-phase option	3.3 kW models: 13.6 - 14.5 A Max @ 100% load		
		5 kW models: 21-22 A max @ 100% load		
	400 VAC 3-phase option	3.3 kW models: 6.8 - 7.2 A Max @ 100% load		
		5 kW models: 10.5 - 12 A Max @ 100% load		
Input range	230 VAC single-phase option 14	170 - 265 VAC; 47 - 63 Hz		
	208 VAC 3-phase option	170 - 265 VAC; 47 - 63 Hz		
	400 VAC 3-phase option	342 - 460 VAC; 47 - 63 Hz		
Input VA	3.3 kW models	4000 VA		
	5 kW models	5800 VA		
Power factor	230 VAC single-phase option 14	0.99 at nominal input and rated output powe		
	208 and 400 VAC 3-phase options	3.3 kW models: 0.95 at nominal input and rated output power		
		5 kW models: 0.94 at nominal input and rated output power		
Efficiency	3.3 kW models	82% - 88%		
	5 kW models	83% - 88%		
Inrush current	230 VAC single-phase option 14	< 50 A		
	208 VAC 3-phase option	< 50 A		
	400 VAC 3-phase option	< 20 A		

<sup>&</sup>lt;sup>14</sup> Available on 3.3 kW models only.

## **Outline Diagram**







## Front and Rear Panel Detail

Front panel (All models)

Air flows through the front and out the rear.



### Rear panel with busbars

8 V to 100 V models (shown with 230 V single-phase AC input voltage option, available on 3.3 kW models only)



### Rear panel with wire clamp connectors

150 V to 600 V models (shown with 400 V 3-phase AC option, available on all models)



## Ordering Information

## Keysight N8700 Series

Model	Voltage (V)	Current (A)	Max Power (W)	Series
N8731A	8 V	400 A	3200 W	3.3 kW
N8732A	10 V	330 A	3300 W	3.3 kW
N8733A	15 V	220 A	3300 W	3.3 kW
N8734A	20 V	165 A	3300 W	3.3 kW
N8735A	30 V	110 A	3300 W	3.3 kW
N8736A	40 V	85 A	3400 W	3.3 kW
N8737A	60 V	55 A	3300 W	3.3 kW
N8738A	80 V	42 A	3360 W	3.3 kW
N8739A	100 V	33 A	3300 W	3.3 kW
N8740A	150 V	22 A	3300 W	3.3 kW
N8741A	300 V	11 A	3300 W	3.3 kW
N8742A	600 V	5.5 A	3300 W	3.3 kW
N8754A	20 V	250 A	5000 W	5 kW
N8755A	30 V	170 A	5100 W	5 kW
N8756A	40 V	125 A	5000 W	5 kW
N8757A	60 V	85 A	5100 W	5 kW
N8758A	80 V	65 A	5200 W	5 kW
N8759A	100 V	50 A	5000 W	5 kW
N8760A	150 V	34 A	5100 W	5 kW
N8761A	300 V	17 A	5100 W	5 kW
N8762A	600 V	8.5 A	5100 W	5 kW

## **Options**

All models (unless otherwise specified)		
Opt 861	Unterminated line cord for 208 V 3-phase AC input voltage (Option 208)	
Opt 862	Unterminated line cord for 400 V 3-phase AC input voltage (Option 400)	
Opt 831 14	Unterminated line cord for 230 V single-phase AC input voltage (Option 230)	
Opt 832 <sup>14</sup>	Unterminated, harmonized line cord for Europe for 230 V single-phase AC input voltage (Option 230)	
Opt 208	190-240 V, 3-phase AC, 50/60 Hz input (use with line cord Opt 861)	
Opt 400	380-415 V, 3-phase AC, 50/60 Hz input (use with line cord Opt 862)	
Opt 230 <sup>14</sup>	190-240 V, single-phase AC, 50/60 Hz input (use with line cord Opt 831 or 832)	
Opt NGP 15	USB & LAN only (No GPIB Interface) Available for N8737A Models only	

## Accessories

N5740A	Rack mount slide kit (required for rack mounting; standard system rack-mounting hardware will not work)

## Learn more at: www.keysight.com

For more information on Keysight Technologies' products, applications or services, please contact your local Keysight office. The complete list is available at: www.keysight.com/find/contactus



Available on 3.3 kW models only.
 NGP option is not available for Korea.

## **X-ON Electronics**

Largest Supplier of Electrical and Electronic Components

Click to view similar products for Rack Mount Power Supplies category:

Click to view products by Keysight manufacturer:

Other Similar products are found below:

HFE2500BP PET1300-12-054NAE HFE1600BP 73-311-0001 73-317-0148 73-495-0233 750-1016 SFP450-S101G FUP550SNRPS

VRA.00335.0 VRA.00334.0 VRA.00333.0 HFE1600-KIT CC109146503 RKP-1UI PFE1100-12-054ND FND300-1012G 73-951-0001T

73-954-0001C DS550DC-3 RCP-2000-24 TSR10 TET2000-12-086NA PET2000-12-074RA RCP-MU 605-10144-2AC 6609006-5

D1U54P-W-1200-12-HC4PC DS450DC-3 DS650DC-3 HPR12K-00-001 LCM300Q-T LCM300W-T-4 LCM600N-T-4-A FNP600-48G

FNR-3-48G FNR-5-12G PFS1200-12-054RAH PFS1200-12-054RD SPSPFE3-05G TET3200-12-069RA IEC-A-1 FXX1600PCRPS 915606

DHP-1UT-A DRP-3200-24 RCP-1000-12 RCP-1000-12-C RCP-1000-24 RCP-1000-24-C RCP-1000-48