
# ACPSA04-41SURKWA

Surface Mount Display



## DESCRIPTIONS

- The Hyper Red source color devices are made with AlGaInP on GaAs substrate Light Emitting Diode
- · Electrostatic discharge and power surge could damage the LEDs
- It is recommended to use a wrist band or anti-electrostatic glove when handling the LEDs
- · All devices, equipments and machineries must be electrically grounded

## **FEATURES**

- 0.4 inch character height
- Low current operation
- · High contrast and light output
- Categorized for luminous intensity
- · Mechanically rugged
- Gray face, white segment
- Package: 400 pcs / reel
- · Moisture sensitivity level: 2a
- RoHS compliant

## **APPLICATIONS**

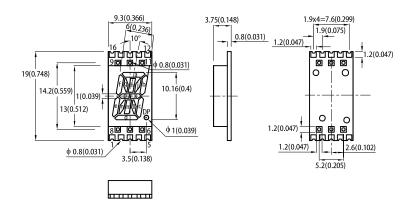
- · Home and smart appliances
- Display time and digital combination
- Industrial and instrumental applications
- Numeric status

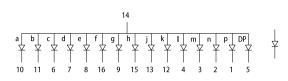
## ATTENTION

Observe precautions for handling electrostatic discharge sensitive devices



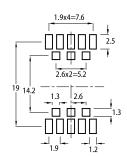
# PACKAGE DIMENSIONS





## **RECOMMENDED SOLDERING PATTERN**

(units: mm; tolerance: ± 0.15)



Notes

All dimensions are in millimeters (inches), Tolerance is ±0.25(0.01") unless otherwise noted.
 The specifications, characteristics and technical data described in the datasheet are subject to change without prior notice.

3. The gap between the reflector and PCB shall not exceed 0.25mm

## SELECTION GUIDE

Part Number	Emitting Color (Material)	Lens Type	Iv (ucd) @ 10mA <sup>[1]</sup>		Description
			Min.	Тур.	Description
ACPSA04-41SURKWA	Hyper Red (AlGaInP)	White Diffused	14000	36000	Common Anode, Rt. Hand Decimal
			*3600	*8300	

Notes

1. Luminous intensity / luminous Flux: +/-15%.
 \* Luminous intensity value is traceable to CIE127-2007 standards.

### ELECTRICAL / OPTICAL CHARACTERISTICS at T<sub>A</sub>=25°C

Parameter	Sympol	Emitting Color	Value		Unit
Parameter	Symbol Emitting Color Typ. Max.		Unit		
Wavelength at Peak Emission $I_F$ = 10mA	$\lambda_{peak}$	Hyper Red	645	-	nm
Dominant Wavelength I <sub>F</sub> = 10mA	$\lambda_{dom}$ <sup>[1]</sup>	Hyper Red	630	-	nm
Spectral Bandwidth at 50% $\Phi$ REL MAX I <sub>F</sub> = 10mA	Δλ	Hyper Red	28	-	nm
Capacitance	С	Hyper Red	35	-	pF
Forward Voltage $I_F = 10mA$	$V_F^{[2]}$	Hyper Red	1.85	2.35	V
Reverse Current ( $V_R$ = 5V)	I <sub>R</sub>	Hyper Red	-	10	μA

Notes:

The dominant wavelength (λd) above is the setup value of the sorting machine. (Tolerance λd : ±1nm.)
 Forward voltage: ±0.1V.
 Wavelength value is traceable to CIE127-2007 standards.
 Excess driving current and / or operating temperature higher than recommended conditions may result in severe light degradation or premature failure.

### ABSOLUTE MAXIMUM RATINGS at T<sub>A</sub>=25°C

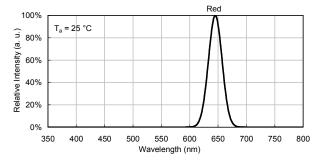
Parameter	Symbol	Value	Unit
Power Dissipation	P <sub>D</sub>	75	mW
Reverse Voltage	V <sub>R</sub>	5	V
Junction Temperature	Tj	115	°C
Operating Temperature	T <sub>op</sub>	-40 to +85	°C
Storage Temperature	T <sub>stg</sub>	-40 to +85	°C
DC Forward Current	IF	30	mA
Peak Forward Current	I <sub>FM</sub> <sup>[1]</sup>	185	mA
Electrostatic Discharge Threshold (HBM)	-	3000	V

Notes:

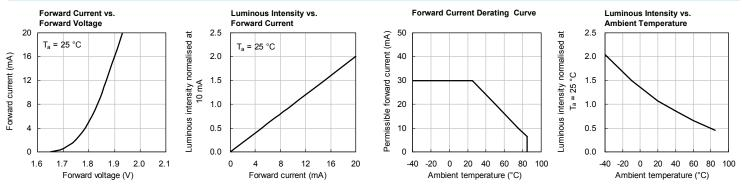
1/10/BS: 1. 1/10 Duty Cycle, 0.1ms Pulse Width. 2. Relative humidity levels maintained between 40% and 60% in production area are recommended to avoid the build-up of static electricity – Ref JEDEC/JESD625-A and JEDEC/J-STD-033.

## **TECHNICAL DATA**

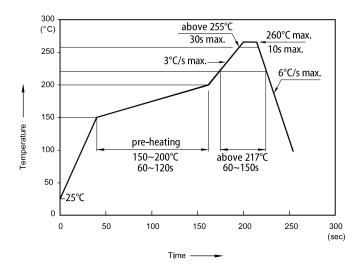
#### **RELATIVE INTENSITY vs. WAVELENGTH**



### **HYPER RED**



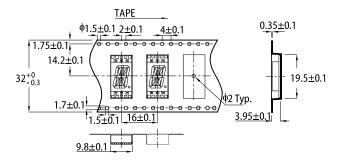
#### **REFLOW SOLDERING PROFILE for LEAD-FREE SMD PROCESS**



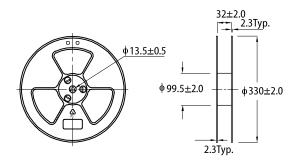
#### Notes:

 Don't cause stress to the LEDs while it is exposed to high temperature.
 The maximum number of reflow soldering passes is 2 times.
 Reflow soldering is recommended. Other soldering methods are not recommended as they might cause damage to the product.

#### TAPE SPECIFICATIONS (units: mm)

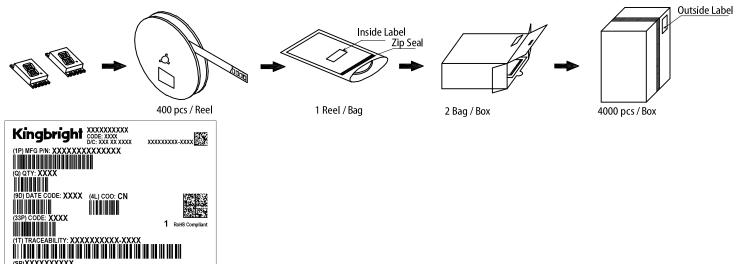


#### REEL DIMENSION (units: mm)



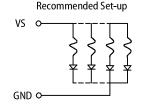
## ACPSA04-41SURKWA

## **PACKING & LABEL SPECIFICATIONS**

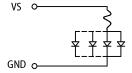


### **CIRCUIT DESIGN NOTES**

- 1. Protective current-limiting resistors may be necessary to operate the LEDs within the specified range.
- 2. LEDs mounted in parallel should each be placed in series with its own current-limiting resistor.
- 3. The driving circuit should be designed to protect the LED against reverse voltages and transient voltage spikes when the circuit is powered up or shut down.
- 4. The safe operating current should be chosen after considering the maximum ambient temperature of the operating environment.
- 5. Prolonged reverse bias should be avoided, as it could cause metal migration, leading to an increase in leakage current or causing a short circuit.







#### PRECAUTIONARY NOTES

- The information included in this document reflects representative usage scenarios and is intended for technical reference only. 1
- The part number, type, and specifications mentioned in this document are subject to future change and improvement without notice. Before production usage customer should refer to 2. the latest datasheet for the updated specifications.
  When using the products referenced in this document, please make sure the product is being operated within the environmental and electrical limits specified in the datasheet. If
- customer usage exceeds the specified limits, Kingbright will not be responsible for any subsequent issues.
- 4. The information in this document applies to typical usage in consumer electronics applications. If customer's application has special reliability requirements or have life-threatening liabilities, such as automotive or medical usage, please consult with Kingbright representative for further assistance. The contents and information of this document may not be reproduced or re-transmitted without permission by Kingbright.
- 5.
- When any special process such as potting is required for LED assembly, please consult with Kingbright representative before proceeding All design applications should refer to Kingbright application notes available at <a href="https://www.KingbrightUSA.com/ApplicationNotes">https://www.KingbrightUSA.com/ApplicationNotes</a> 6. 7.

# **X-ON Electronics**

Largest Supplier of Electrical and Electronic Components

Click to view similar products for LED Displays & Accessories category:

Click to view products by Kingbright manufacturer:

Other Similar products are found below :

LTC-2721WC LTC-4624JD LTC-4627WC LTC-571P LTM-8522G LTP-4323P LTP-747G LTS-3361JG-06 1668 HT-F196NB-5323 IPD2131-27 SA03-12EWA LDQ-N514RI LDS-A3506RD LDS-A3926RI SC03-12HDB SI-B9T151550WW SI-B9V171550WW SLC-3PF-WL SLDN-32M-G 1624 LTC-2621JD LTC-2623WC LTC-4627JD LTD-322G LTD-482PC LTP-1057AHR LTP-1457AKR LTP-3784G-01 LTS-313AP LTS-4812SKR-P LTS-547AE LTS-6780P 446010401-3 HV-7W30-6829 DA43-11GWA LDD-A516RI-17 LDD-E305RI LDQ-N3402RI LDQ-N3606RI LDT-M2804RI 86004CB830 LTP-3862JD LTP-2088AKD LTD-6740P LTS-6880Y LDS-SMC3002RISUGTR LTC-2623E CC25-12YWA LDM-6432-P3-UR-1