


## AP2012P3C-P22

2.0 x 1.25 mm Phototransistor



### DESCRIPTION

· Made with NPN silicon phototransistor chips

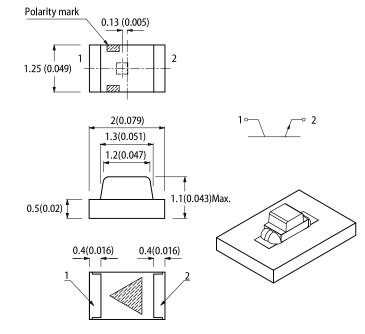
### **FEATURES**

- 2.0 mm x 1.25 mm SMD LED, 1.1 mm thickness
- · Mechanically and spectrally matched to the infrared emitting LED lamp
- · Water clear lens
- Package: 2000 pcs / reel
- Moisture sensitivity level: 3
- Halogen-free
- RoHS compliant

### **APPLICATIONS**

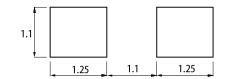
- · Infrared applied systems
- Optoelectronic switches
- Photodetector control circuits
- Sensor technology





### **RECOMMENDED SOLDERING PATTERN**

(units : mm; tolerance :  $\pm 0.1$ )



Notes

All dimensions are in millimeters (inches).
 Tolerance is ±0.1(0.004") unless otherwise noted.
 The specifications, characteristics and technical data described in the datasheet are subject to

change without prior notice. 4. The device has a single mounting surface. The device must be mounted according to the specifications.

### ABSOLUTE MAXIMUM RATINGS at T<sub>A</sub>=25°C

Parameter	Max.Ratings	Units
Collector-to-Emitter Voltage	30	V
Emitter-to-Collector Voltage	5	V
Power Dissipation at(or below) 25°C Free Air Temperature	100	mW
Operating Temperature	-40 to +85	°C
Storage Temperature	-40 to +85	°C

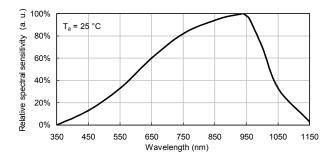
Note: 1. Relative humidity levels maintained between 40% and 60% in production area are recommended to avoid the build-up of static electricity – Ref JEDEC/JESD625-A and JEDEC/J-STD-033.

# **Kingbright**

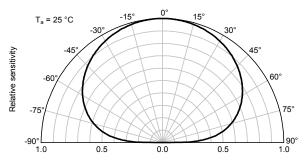
### ELECTRICAL / OPTICAL CHARACTERISTICS at T<sub>A</sub>=25°C

Parameter	Symbol	Min.	Тур.	Max.	Units	Test Conditions
Collector-to-Emitter Breakdown Voltage	V BR CEO	30	-	-	V	$I_{\rm C}$ = 100µA E <sub>e</sub> = 0mW/cm <sup>2</sup>
Emitter-to-Collector Breakdown Voltage	V <sub>BR ECO</sub>	5	-	-	V	$I_E = 100\mu A$ $E_e = 0mW/cm^2$
Collector-to-Emitter Saturation Voltage	V <sub>CE (SAT)</sub>	-	-	0.8	V	$I_c = 2mA$ $E_e = 20mW/cm^2$
Collector Dark Current	I <sub>CEO</sub>	-	-	100	nA	$V_{CE}$ = 10V E <sub>e</sub> = 0mW/cm <sup>2</sup>
Rise Time(10% to 90%)	T <sub>R</sub>	-	15	-	μS	$V_{CE}$ = 5V $I_{C}$ = 1mA $R_{L}$ = 1000 $\Omega$
Fall Time(90% to 10%)	T <sub>F</sub>	-	15	-	μS	
On State Collector Current	I <sub>(ON)</sub>	0.2	0.4	-	mA	$V_{CE} = 5V$ $E_e = 1mW/cm^2$ $\lambda = 940nm$
Range of spectral bandwidth	λ <sub>0.1</sub>	420	-	1120	nm	-
Wavelength of peak Sensitivity	λ <sub>p</sub>	-	940	-	nm	-
Angle of half sensitivity	201/2	-	160	-	deg	-

#### **RELATIVE SPECTRAL SENSITIVITY vs. WAVELENGTH**



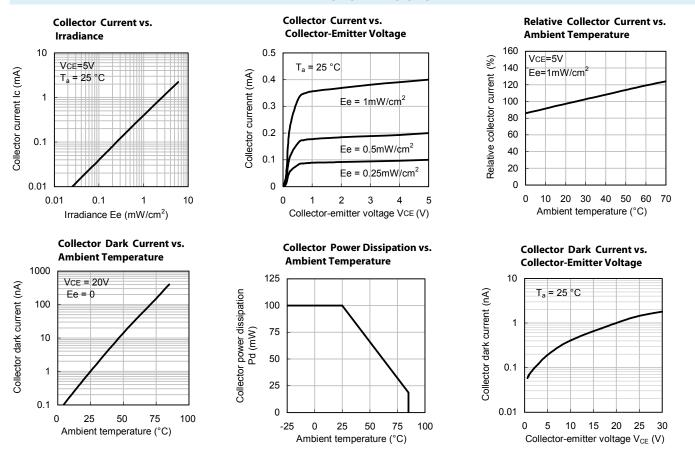
### RELATIVE RADIANT SENSITIVITY vs. ANGULAR DISPLACEMENT



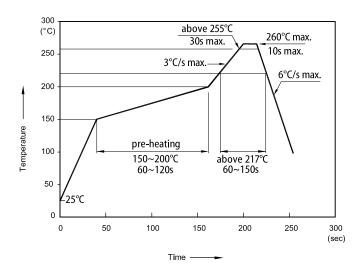
# **Kingbright**

### **TECHNICAL DATA**

### **PHOTOTRANSISTOR**



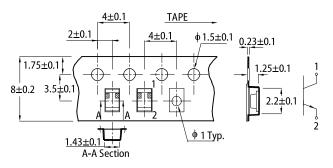
### **REFLOW SOLDERING PROFILE for LEAD-FREE SMD PROCESS**



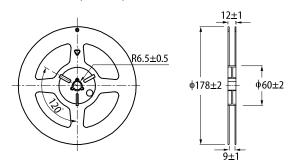
#### Notes.

- Don't cause stress to the LEDs while it is exposed to high temperature.
  The maximum number of reflow soldering passes is 2 times.
  Reflow soldering is recommended. Other soldering methods are not recommended as they might cause damage to the product.

TAPE SPECIFICATIONS (units : mm)



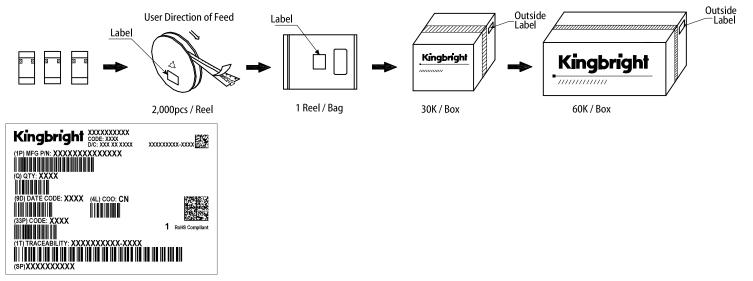
REEL DIMENSION (units:mm)



# **Kingbright**

## AP2012P3C-P22

### **PACKING & LABEL SPECIFICATIONS**



#### **PRECAUTIONARY NOTES**

- The information included in this document reflects representative usage scenarios and is intended for technical reference only.
- The part number, type, and specifications mentioned in this document are subject to future change and improvement without notice. Before production usage customer should refer to the latest datasheet for the updated specifications. 2.
- When using the products referenced in this document, please make sure the product is being operated within the environmental and electrical limits specified in the datasheet. If customer usage exceeds the specified limits, Kingbright will not be responsible for any subsequent issues. The information in this document applies to typical usage in consumer electronics applications. If customer's application has special reliability requirements or have life-threatening 3.
- 4. The contents and information of this document may not be reproduced or re-transmitted without permission by Kingbright. All design applications should refer to Kingbright application notes available at <u>https://www.KingbrightUSA.com/Application</u>
- 5. 6. onNotes

## **X-ON Electronics**

Largest Supplier of Electrical and Electronic Components

Click to view similar products for Phototransistors category:

Click to view products by Kingbright manufacturer:

Other Similar products are found below :

LTR-5576D PT17-21B/L41/TR8 PT908-7B-F QSD123A4R0 ASDL-6620-C22 OED-ST-8LR2 OED-STR44B90-TR SD5410-109 PT26-21C/CT PT15-21B-TR8 PT-IC-AC-3528-520 PT-IC-BC-3528-550 MHT153PTBT MHS153PTBT PT5529B/L2/H2-F PT91-21C/TR10 BP 103-3/4 BPX 38-3 BPY 62 KPS-3227SP1C L-53P3BT L-53P3C L-93DP3BT L-93DP3C LL-503PTC2E-1AD LL-S150PTC-1A LL-S150PTD-1A SFH 320 SFH 320-3 SFH 320 FA OP508FA TEMT1030 LTR-301 PGM5516-MP PGM5526-MP PGM5549 PGM5637D VTT7125H VEMT4700F-GS08 PT19-21B/L41/TR8 KP-2012P3C TEKT5400S SD1410-128L SFH 313 FA-3/4 SFH 313 FA-2/3 SFH 320-4-Z SFH 309 FA-5/6 PT4800FE000F SFH 309-5/6 SFH 3410-1/2-Z