T-1 (3mm) QUAD-LEVEL CIRCUIT BOARD INDICATOR

P/N: WP937SB/4EGW

HIGH EFFICIENCY RED GREEN

Features

QUAD-LEVEL DESIGN, SAVE BOARD SPACE.
DIFFERENT COLOR COMBINATION AVAILABLE.
BLACK CASE ENHANCES CONTRAST.

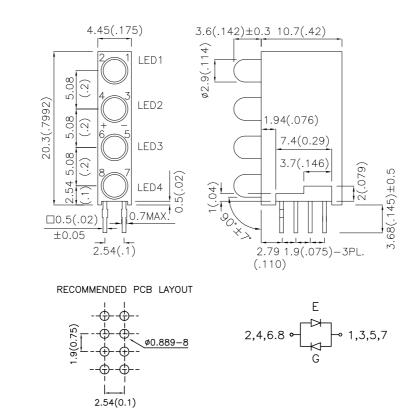
- •UL RATING : 94V-0.
- •HOUSING MATERIAL: TYPE 66 NYLON.
- RoHS COMPLIANT.

Description

The High Efficiency Red source color devices are made With Gallium Arsenide Phosphide on Gallium Phosphide Orange Light Emitting Diode.

The Green source color devices are made with Gallium Phosphide Green Light Emitting Diode.

Package Dimensions



Notes:

1. All dimensions are in millimeters (inches).

2. Tolerance is $\pm 0.25(0.01")$ unless otherwise noted.

3. Lead spacing is measured where the leads emerge from the package.

4. Specifications are subject to change without notice.

SPEC NO: DSAE9591 APPROVED: J. Lu REV NO: V.2 CHECKED: Allen Liu DATE: JAN/10/2006 DRAWN: Y.L.LI PAGE: 1 OF 4 ERP:1102004019

Selection Guide								
Part No.	Dice	Lens Type	lv (mcd) @ 20mA		Viewing Angle			
			Min.	Тур.	2 0 1/2			
WP937SB/4EGW	HIGH EFFICIENCY RED (GaAsP/GaP)	WHITE DIFFUSED	7	20	60°			
	GREEN (GaP)	WHITE DIFF03ED	7	16				

Note:

1. θ 1/2 is the angle from optical centerline where the luminous intensity is 1/2 the optical centerline value.

Electrical / Optical Characteristics at TA=25°C

Symbol	Parameter	Device	Тур.	Max.	Units	Test Conditions
λpeak	Peak Wavelength	High Efficiency Red Green	627 565		nm	IF=20mA
λD	Dominant Wavelength	High Efficiency Red Green	625 568		nm	IF=20mA
Δλ1/2	Spectral Line Half-width	High Efficiency Red Green	45 30		nm	IF=20mA
С	Capacitance	High Efficiency Red Green	15 15		pF	VF=0V;f=1MHz
VF	Forward Voltage	High Efficiency Red Green	2.0 2.2	2.5 2.5	V	IF=20mA

Absolute Maximum Ratings at TA=25°C

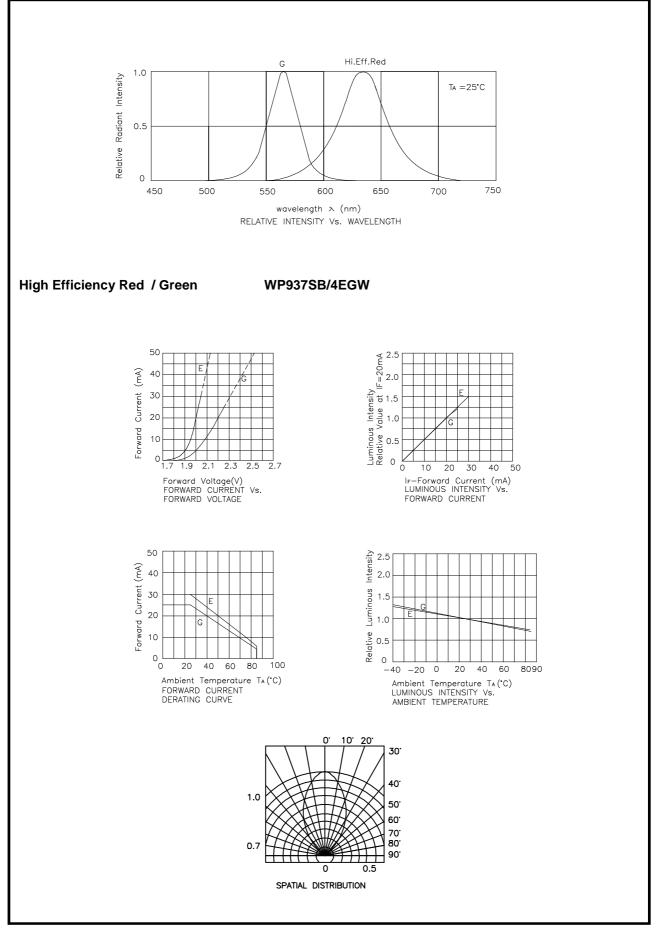
Parameter	High Efficiency Red	Green	Units		
Power dissipation	105	105	mW		
DC Forward Current	30	25	mA		
Peak Forward Current [1]	160	140	mA		
Operating/storage Temperature	-40°C To +85°C				
Lead Solder Temperature [2]	260°C For 3 Seconds				
Lead Solder Temperature [3]	260°C For 5 Seconds				

Notes:

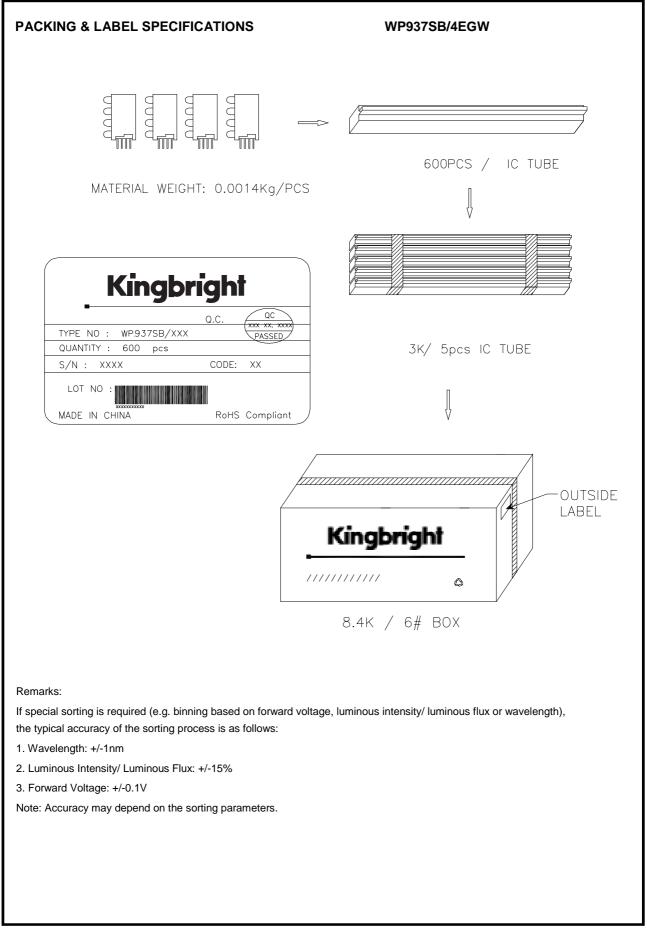
1. 1/10 Duty Cycle, 0.1ms Pulse Width.

2. 2mm below package base.

3. 5mm below package base.



REV NO: V.2 CHECKED: Allen Liu DATE: JAN/10/2006 DRAWN: Y.L.LI PAGE: 3 OF 4 ERP:1102004019



X-ON Electronics

Largest Supplier of Electrical and Electronic Components

Click to view similar products for LED Circuit Board Indicators category:

Click to view products by Kingbright manufacturer:

Other Similar products are found below :

568-0701-841FLTL-4221NH129LTL-42DGNMHDP1HLMP1521101HLMP1523802FHLMP1700101FHLMP1700104FBHA-1564-GSMF-HM1530YD-305SSF-LXH409SYSUGWAM2520EHSGDHLMP1301104FHLMP1385101FHLMP1421101HLMP1503103FHLMP1503104FHLMP1700102FHLMP1700106FHLMP1700107FHLMP1790101FHLMP1790103FLTL-4211NHBP5390H35390H5551-2802F552-0794-810F553-0222-812FHT3-BC-T564-0700-831FWP59BLGEW103-3101-1231-4035502407811F550-3007-810F551-3307MF552080-1573-2399-100F592-2020-302F5932-927-2701-3FSMF-HM1530SRD-509SSF-LXH100MIDSSF-LXH2103SRSRDRPSSF-LXH555USBWWP937SB/4YGWWP937EB2EGWHT3-BLU-T551-0312-802F553-0110-802F561-5501-050F6202T3-5VLCMV60538MP7