
RC Equalizer Network





GENERAL DESCRIPTION

These ruggedly constructed, ultraminiature (EIA 0402, 1005 metric) equalizers combine high-performance tantalum nitride (TaN) resistive elements and silicon/oxygen/nitrogen (SiON) capacitive elements with AVX's proprietary, automotive-qualified, glass-sandwich FLEXITERM® surface-mount technology, which provides an extra measure of protection against flexure damage during installation. The new GEQ Series equalizers are also manufactured with 100% laser trimming to achieve tight tolerances and offer a low 0.5mm profile, a 125mW power rating, resistance values spanning $10-50\Omega$, and capacitance values extending from 1-50pF.

Rated for a wide range of operating temperatures (-55°C to +125°C) and compliant with RoHS, ideal applications for the series extend across the optoelectronic, telecommunications, broadband, military, electronic warfare, space, test, and instrumentation markets and include optical transceiver modules, broadband receivers, and transmission and receiver optical subassemblies (TOSA and ROSA).

FEATURES

- · EIA 0402 Case Size
- Resistance Range: 10 to 50 Ω typ.
- Capacitance Range: 1 to 50 pF typ.
- Parallel Configurations
- Power Rating: 125 mW
- Operating Temperature: -55°C to +125°C
- Laser Trimmed Resistors
- RoHS Compliant

APPLICATIONS

- · Optical Transceiver Modules
- · Broadband Receiver
- · TOSA / ROSA

MARKETS

- Opto-electronics
- Telecom
- **Broadband Jamming for EW**
- Military
- Instrumentation and Test

*For other RC Combinations and EIA Sizes contact factory

HOW TO ORDER



25R0 Resistance Value (Ω)

3 significant digits R = decimal point

Resistance

Tolerance F = 1%

05R0 Capacitance

Value (pF) 3 significant digits R= decimal point

Capacitance

Tolerance J* = 5% K* = 10%

+/- 0.1pF

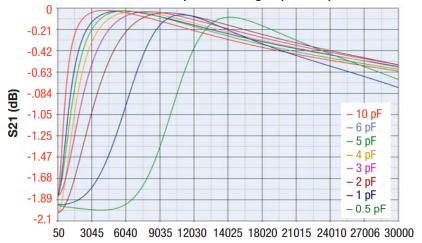
M* =20% *Minimum tolerance = **Terminations** T = NiSn Plated

Packaging TR = Tape & Reel

TR



Current Equalizer Designs (25 Ohm)



Frequency 50MHz to 30GHz (MHz)

RC Equalizer Network



SPECIFICATIONS

Package Size: EIA 0402

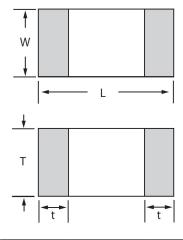
Design: Glass wafer sandwich

Termination: NiSn plated

Power Rating: 125 mW

Operating Temperature Range: -55°C to +125°C Tolerance: Resistor: 1-5%, Capacitor: 5-20% Resistance Range: 10 to 50 Ω (typical) Capacitance Range: 1 to 50 pF (typical)

DIMENSIONS



RESISTOR MATERIAL

Thin Film Resistors	TaN
Typical Sheet Resistivity (ohm/sq)	10 to 100
TCR (ppm/°C, -25 to 125°C)	-100 to -150
Stability (Change after 1000 hours @ 125°C)	1.0%

CAPACITOR MATERIAL

Material	SiON	
pF/mm Typical	50 to 100	
BDV (v/µm)	600	
DF	≤0.1%	
TCC (ppm/°C, -25 to 125°C)	±60	

ENVIRONMENTAL TESTS

Reliability Test	Criteria		
Life Test	1000 Hrs. @ 125°C @ 50 mW		
85/85 Temp./ Humidity Breakdown	1080 Hrs. @ 50 mW		
Thermal Cycle	100 cycles @ -40 to 125°C		
Termination Strength	200 g for 50 seconds (Dage Tester)x		

Size (EIA)	Length (L)	Width (W)	Thickness (T)	Termination (t)
0402	1.02 ± 0.051	0.51 ± 0.051	.020 ±.004	0.25 ± 0.051
0402	(0.040 ± 0.002)	(0.020 ± 0.002)	(0.50 ±0.10)	(0.010 ± 0.002)

X-ON Electronics

Largest Supplier of Electrical and Electronic Components

Click to view similar products for Resistor Networks & Arrays category:

Click to view products by Kyocera AVX manufacturer:

Other Similar products are found below:

M8340105K1002FGD03 M8340105K3301JCD03 M8340106M2002GCD03 M8340107K1471FGD03 M8340107K2002GCD03 M8340107K2261FGD03 M8340107M1501GGD03 M8340108K1001FCD03 M8340108K2402GGD03 M8340108K3240FGD03 M8340108K4991FGD03 M8340108K6192FGD03 M8340109K2872FCD03 M8340109M4701GCD03 M8340109MA010GHD03 EXB-24N121JX EXB-24N330JX EXB-24N470JX 744C083101JTR EXB-U14360JX EXB-U18390JX 744C083270JTR 745C102472JP 767161104G MDP1603100KGE04 770101223 ACAS06S0830339P100 ACAS06S0830343P100 ACAS06S0830344P100 RM2012A-102/104-PBVW10 RM2012A-102503-PBVW10 8B472TR4 268-15K ACAS06S0830341P100 ACAS06S0830342P100 ACAS06S0830345P100 EXB-U14470JX EXB-U18330JX 266-10K M8340102K1051FBD04 M8340105M1001JCD03 M8340106K4701GGD03 M8340107K1004GGD03 M8340108K1000GGD03 M8340108K1202GGD03 M8340108K3901GGD03 M8340108K4992FGD03 M8340108K5111FGD03 M8340109K2202GCD03 RKC8BD104J