

Multistage Series MS3-119-20-15

Thermoelectric Modules



The MS Series of thermoelectric modules (TEMs) are designed to reach cool down temperatures that are not achievable with single stage TEMs.

This product line is available in numerous heat pumping capacities, geometric shapes and temperature differentials. Assembled with Bismuth Telluride semiconductor material and thermally conductive Aluminum Oxide ceramics, the MS Series is designed for higher current and lower heat-pumping applications.

Americas: +1.919.597.7300 Europe: +46.31.420530 Asia: +86.755.2714.1166 ets.sales@lairdtech.com www.lairdtech.com

FEATURES

- High temperature differential
- Precise temperature control
- Reliable solid state operation
- Environmentally friendly
- DC operation
- RoHS compliant

APPLICATIONS

- CCD cameras
- Electron microscope
- Calibration equipment
- Photonics laser systems
- Gas analyzers
- Infrared (IR) sensors
- Guidance systems

SPECIFICATIONS

TECHNICAL					
Hot Side Temperature (°C)	25°C				
Qmax (Watts)	15.3				
Delta Tmax (°C)	100				
Imax (Amps)	8.0				
Vmax (Volts)	8.3				

SUFFIX	THICKNESS (PRIOR TO TINNING)	FLATNESS & PARALLELISM	HOT FACE	COLD FACE	LEAD LENGTH
00	0.516"±0.008"	0.001"/0.004"	Metallized	Metallized	7.87"
11	0.508"±0.008"	0.001"/0.002"	Lapped	Lapped	7.87"
22	0.516"±0.008"	0.001"/0.004"	Pre-tinned	Pre-tinned	7.87"

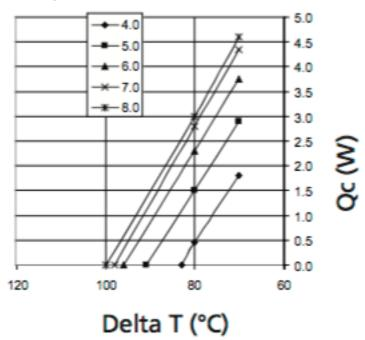
SEALING OPTIONS

SUFFIX	SEALANT	COLOR	TEMP RANGE	DESCRIPTION
RT	RTV	White	-60 to 204 °C	Non-corrosive, silicone adhesive
EP	Ероху	Black	-55 to 150 °C	Low density syntactic foam epoxy encapsulant

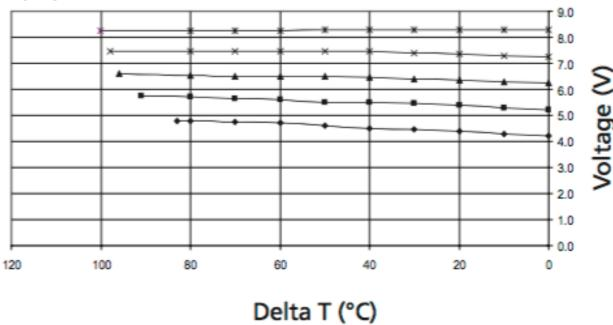


Performance Curves at Th =25°C

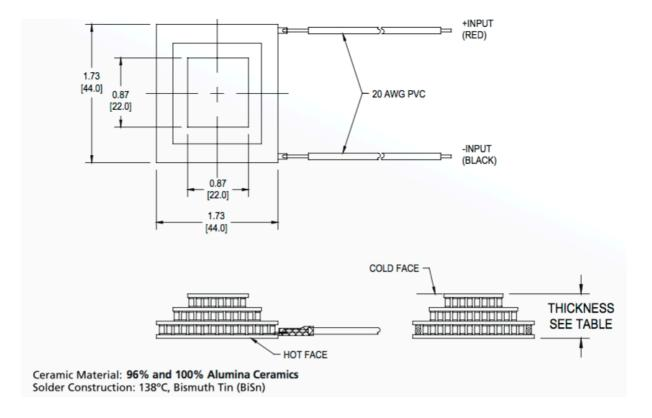
THERMO



ELECTRIC







NOTES

- 1. Max operating temperature: 80°C
- 2. Do not exceed Imax or Vmax when operating module
- 3. Reference assembly guidelines for recommended installation
- 4. Solder tinning also available on metallized ceramics

Laird-ETS-MS3-119-20-15-Data-Sheet-082216

Any information furnished by Laird Technologies, Inc. and its agents is believed to be accurate and reliable. All specifications are subject to change without notice. Responsibility for the use and application of Laird Technologies materials rests with the end user. Laird Technologies makes no warranties as to the fitness, merchantability, suitability or non- infringement of any Laird Technologies materials or products for any specific or general uses. Laird Technologies shall not be liable for incidental or consequential damages of any kind. All Laird Technologies products are sold pursuant to the Laird Technologies' Terms and Conditions of sale in effect from time to time, a copy of which will be furnished upon request. © Copyright 2016 Laird Technologies, Inc. All Rights Reserved. Laird, Laird Technologies, the Laird Technologies Logo, and other marks are trademarks or registered trademarks of Laird Technologies, Inc. or an affiliate company thereof. Other product or service names may be the property of third parties. Nothing herein provides a license under any Laird Technologies or any third party intellectual property rights.

X-ON Electronics

Largest Supplier of Electrical and Electronic Components

Click to view similar products for Thermoelectric Modules category:

Click to view products by Laird Connectivity manufacturer:

Other Similar products are found below:

C3100-1980 C3200-0504 C3200-0505 C3200-371 C3400-0262 430084-505 430848-514 44710-500 430141-508 430005-517 CP85438 430764-507 66101-500 CP40136 CP60133 CP60140 CP30238 CP20251 CP85338 CP20151 430082-502 430078-525 CP14,31,10,L1,W4.5 HT4,12,F2,4040,TA,W6 MS3,119,14,15,11,W8 MS5,257,10,15,11,W8 MS2,107,10,10,12,12,11,W8 ZT5,16,F1,4040,TA,W8 58910-501 UT9,28,F2,4040,TA,W8 UT15,200,F2,4040,TA,W6 UT8,288,F2,5252,TA,W6 UT8,200,F2,4040,TA,W6 CP12,161,04,L1,W4.5 430719-502 ET20,31,F1A,0909,11,W2.25 ET19,23,F1N,0608,11,W2.25 430362-502 HT8,12,F2,4040,TA,W6 430138-506 430078-501 PT6,12,F2,4040,TA,W6 430032-502 OT12,66,F0,1211,11,W2.25 OT12,12,F0,0406,11,W2.25 MS2,010,06,06,11,11,11,W2,ET CP20247H CP85301535 CP35447 CP60131H