

PRODUCT FAMILY DATASHEET MOLLY

MOLLY

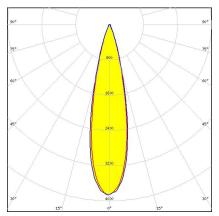
Ø70 mm lenses with smooth cutoff for trackand spotlights and Zhaga compliant bayonet mounting compatible with up to 19 mm LES size COBs

MOLLY represents LEDiL's cutting-edge optical lens design taking full advantage of bigger size COBs. A solid rugged PMMA construction locks straight into sockets and connectors with no need for extra holders. Uniform illuminance with flat top peak, no spill light and perfect design for cylinder type track lights makes MOLLY an excellent choice for professional indoor lighting. Compatible with LEDiL clamps and 3rd party 3-hook fastening solutions (Molex, TE, Bender&Wirth).



PRODUCTS:

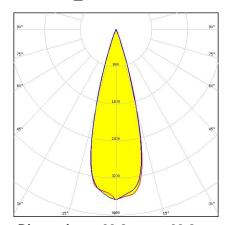
C15800_MOLLY-S



Dimensions: 69.8 mm x 69.8 mm Height: 24.80 mm

~25° spot beam

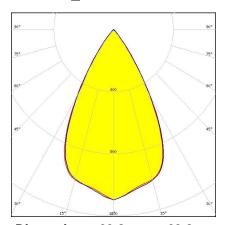
C15801_MOLLY-M



Dimensions: 69.8 mm x 69.8 mm

Height: 23.60 mm ~35° medium beam

C15802_MOLLY-W



Dimensions: 69.8 mm x 69.8 mm

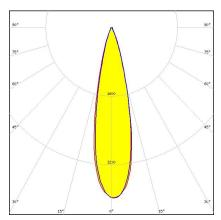
Height: 22.10 mm ~60° wide beam



PRODUCT FAMILY DATASHEET MOLLY

PRODUCTS:

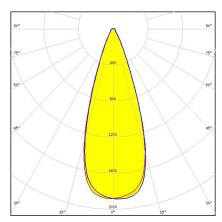
C16263_MOLLY-S-B



Dimensions: 69.8 mm x 69.8 mm Height: 24.80 mm

~25° spot beam compatible with 3rd party connectors from BJB, Stucchi and Tridonic

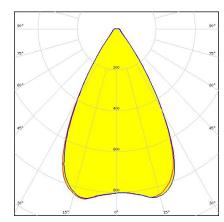
C16264_MOLLY-M-B



Dimensions: 69.8 mm x 69.8 mm Height: 29.90 mm

~35° medium beam compatible with 3rd party connectors from BJB, Stucchi and Tridonic

C16265_MOLLY-W-B



Dimensions: 69.8 mm x 69.8 mm Height: 22.10 mm

~60° wide beam compatible with 3rd party connectors from BJB, Stucchi and Tridonic



PRODUCT FAMILY DATASHEET MOLLY

GENERAL INFORMATION:

NOTE: The typical beam angle will be changed by different color, chip size and chip position tolerance. The typical total beam angle is the full angle measured where the luminous intensity is half of the peak value.

MATERIALS:

As part of our continuous research and improvement processes, and to ensure the best possible quality and availability of our products, LEDiL reserves the right to change material grades without notice.

PRODUCT DATA USER AGREEMENT AND DISCLAIMER:

The measured data in the provided downloadable LEDiL Product Datasheets and Mechanical 2D-Drawings is rounded and provided as reference for planning. LEDiL Oy's optical specifications have been verified by conducting performance testing of the products in accordance with the company's quality system. The reported data are averaged results of multiple measurements with typical variation. LEDiL Oy reserves the right to without prior notification make changes and improvements to its products.

LEDiL Oy assumes neither warranty, nor guarantee nor any other liability of any kind for the contents and correctness of the provided data. The provided data has been generated with highest diligence but the provided data may in reality not represent the complete possible variation range of all intrinsic parameters. Therefore, in certain cases a deviation from the provided data could occur.

LEDiL Oy reserves the right to undertake technical changes of its products without further notification which could lead to changes in the provided data. LEDiL Oy assumes no liability of any kind for the possible deviation from any provided data or any other damage resulting from the usage of the provided data.

The user agrees to this disclaimer and user agreement with the download or usage of the provided files.

LEDIL Oy

Joensuunkatu 13 FI-24240 SALO Finland

LEDiL Inc.

228 West Page Street Suite D Sycamore IL 60178 USA

Local sales and technical support

www.ledil.com/ where_to_buy

Shipping locations

Salo, Finland Hong Kong, China

Distribution Partners

www.ledil.com/ where_to_buy

X-ON Electronics

Largest Supplier of Electrical and Electronic Components

Click to view similar products for LED Lighting Lenses category:

Click to view products by Ledil manufacturer:

Other Similar products are found below:

LL01ED-AK40L06 LL01ZZ-EX25L06-M2 180182-0000 FNP-N2-N083-0R NRW LL01ED-AL155R49 0190535300 0410111300 0510113303 0530997 2710121 C11004_TINA2-RS C12231_LENA-FRESNEL-LENS LL01ED-AKY24R49 LL01CR-AYG15R49 LL01CR-OT32L06-M2 LL01ZZ-AAA24L49 LL01CR-CEN38L02 LL01ZZ-AAA55L49 LL01CR-AYG24R49 LL01A00CZMB2-M2 LL01ED-AKY38R49 LL01CR-CNE2545L06-M2 LL01ZZ-AAA38L49 LL01ED-AKV36R49 LL01ED-AL124R49 LL01CR-AYG38R49 FN15973_RONDA-REC-60-C FP-MS-11.5 F16859_LINDA-ZT25 C14169_LENA-CLEAR-LENS C16125_OLGA-W C17410_SPORT-2X2-FT6 C17414_SPORT-2X2-S6 C17409_SPORT-2X2-FT6W C17360_SPORT-2X2-FT60 C17434_ILONA-WW F16636_LINDA-W60 10003 10003/15 10048 10049 10108 CP10960_RGBX-SS CP12395_LXP3-W 10415 10510 1-1000288-0 F14487_FLORENCE-1R-MAXI-WG 12667 C14165_STRADA-2X2-ME-WIDE2