

G2-LXP2-RS2

~8.5° spot beam with light, black holder. Assembly with installation tape.

TECHNICAL SPECIFICATIONS:

Dimensions	Ø 21.8 mm
Height	14.7 mm
Fastening	tape
ROHS compliant	yes 🛈



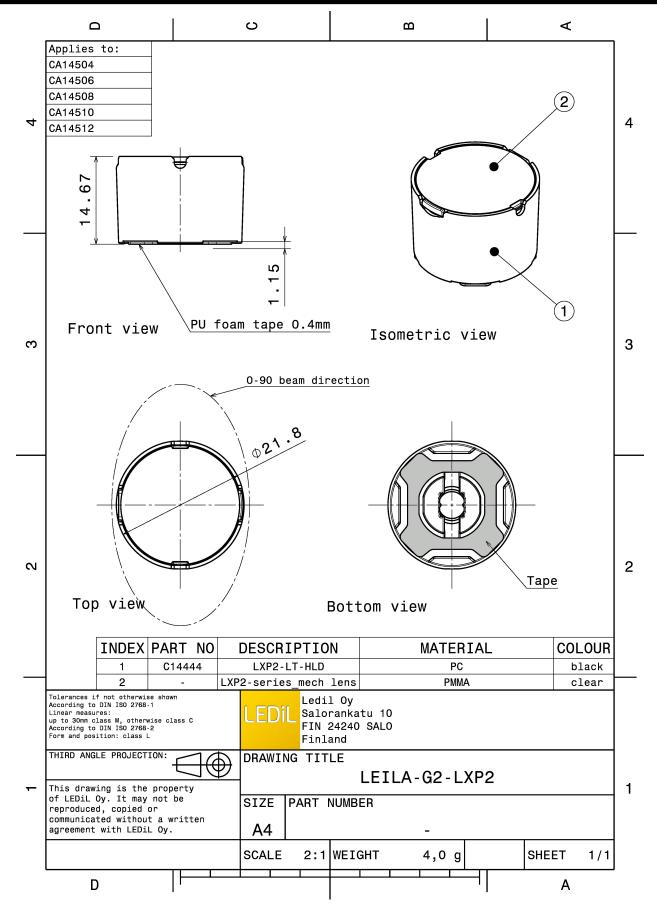
MATERIAL SPECIFICATIONS:

Component	Туре	Material	Colour	Finish
LXP2-RS2	Single lens	PMMA		
LXP2-LT-HLD	Holder	PC	black	
HEIDI-TAPE	Tape	PU tape	black	

ORDERING INFORMATION:

Component		Qty in box	MOQ	MPQ	Box weight (kg)
CA14506_G2-LXP2-RS2	Single lens	1680	336	112	8.1
» Box size: 480 x 280 x 300 mm					






See also our general installation guide: www.ledil.com/installation_guide



PHOTOMETRIC DATA (MEASURED):

CREE . LED


LED $\mathsf{FWHM}\,/\,\mathsf{FWTM}$ 7.0° / 15.0° Efficiency 88 % Peak intensity 34.7 cd/lm LEDs/each optic Light colour White



CREE - LED

Required components:

LED XP-L HD FWHM / FWTM 14.0° / 28.0° Efficiency 88 % Peak intensity 9.5 cd/lm LEDs/each optic 1 White Light colour Required components:

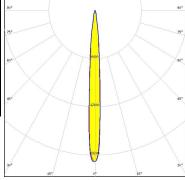


CREE - LED

Required components:

LED XP-L HI $\mathsf{FWHM}\,/\,\mathsf{FWTM}$ 8.0° / 19.0° Efficiency 89 % Peak intensity 20.1 cd/lm LEDs/each optic Light colour White



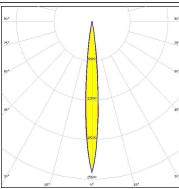






LED XP-E2 FWHM / FWTM 10.0° / 19.0° Efficiency 94 % Peak intensity 24.6 cd/lm LEDs/each optic

Light colour Required components:



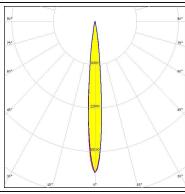
CREE - LED

LED XP-G2 FWHM / FWTM 10.0° / 19.0° Efficiency 93 % Peak intensity 22.4 cd/lm LEDs/each optic 1

Light colour Required components:

White

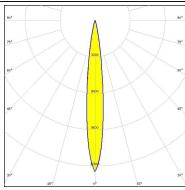
White



CREE \$\(\preceq\) LED

LED XP-G2 HE FWHM / FWTM 12.0° / 26.0° Efficiency 91 % Peak intensity 13.3 cd/lm LEDs/each optic 1 Light colour White

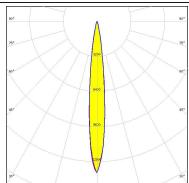
Required components:



CREE - LED

Required components:

XP-G3 FWHM / FWTM 12.0° / 25.0° Efficiency 90 % Peak intensity 13.8 cd/lm LEDs/each optic White Light colour







 LED
 XT-E

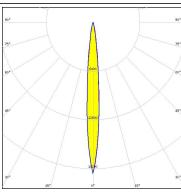
 FWHM / FWTM
 9.5° / 21.0°

 Efficiency
 92 %

 Peak intensity
 19.9 cd/lm

LEDs/each optic 1
Light colour White

Required components:

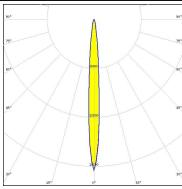


WNICHIA

LED NVSxE21A
FWHM / FWTM 8.0° / 20.0°
Efficiency 90 %
Peak intensity 19.8 cd/lm
LEDs/each optic 1

LEDs/each optic 1
Light colour White

Required components:



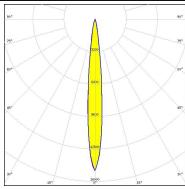
WNICHIA

LED NVSxx19B/NVSxx19C

FWHM / FWTM 11.0° / 23.0°
Efficiency 88 %
Peak intensity 15 cd/lm
LEDs/each optic 1
Light colour White

Required components:

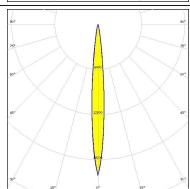
Required components:



OSRAM

LED OSLON Square CSSRM2/CSSRM3

FWHM / FWTM 10.0° / 20.0°
Efficiency 93 %
Peak intensity 21.5 cd/lm
LEDs/each optic 1
Light colour White





OSRAM

 LED
 SFH 4170S

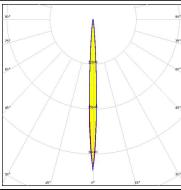
 FWHM / FWTM
 6.0° / 12.0°

 Efficiency
 79 %

6.0° / 12.0° 79 % 1 IR

Required components:

LEDs/each optic Light colour



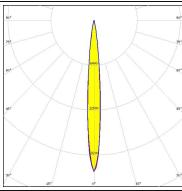
SAMSUNG

LED LH351A FWHM / FWTM 9.0° / 20.0°

Efficiency 91 %
Peak intensity 21.6 cd/lm

Peak intensity 21.6 c LEDs/each optic 1 Light colour White

Required components:



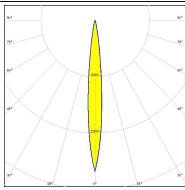
SAMSUNG

LED LH351B FWHM / FWTM 10.0° / 23.0°

Efficiency 91 %
Peak intensity 17.2 cd/lm

LEDs/each optic 1
Light colour White

Required components:

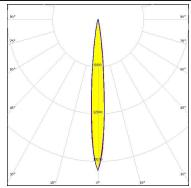


SEOUL SEMICONDUCTOR


LED Z5M1/Z5M2 FWHM / FWTM 10.0° / 20.0° Efficiency 93 %

Peak intensity 20.5 cd/lm

LEDs/each optic 1
Light colour White
Required components:









PRODUCT DATASHEET CA14506_G2-LXP2-RS2

GENERAL INFORMATION:

NOTE: The typical beam angle will be changed by different color, chip size and chip position tolerance. The typical total beam angle is the full angle measured where the luminous intensity is half of the peak value.

MATERIALS:

As part of our continuous research and improvement processes, and to ensure the best possible quality and availability of our products, LEDiL reserves the right to change material grades without notice.

PRODUCT DATA USER AGREEMENT AND DISCLAIMER:

The measured data in the provided downloadable LEDiL Product Datasheets and Mechanical 2D-Drawings is rounded and provided as reference for planning. LEDiL Oy's optical specifications have been verified by conducting performance testing of the products in accordance with the company's quality system. The reported data are averaged results of multiple measurements with typical variation. LEDiL Oy reserves the right to without prior notification make changes and improvements to its products.

LEDiL Oy assumes neither warranty, nor guarantee nor any other liability of any kind for the contents and correctness of the provided data. The provided data has been generated with highest diligence but the provided data may in reality not represent the complete possible variation range of all intrinsic parameters. Therefore, in certain cases a deviation from the provided data could occur.

LEDiL Oy reserves the right to undertake technical changes of its products without further notification which could lead to changes in the provided data. LEDiL Oy assumes no liability of any kind for the possible deviation from any provided data or any other damage resulting from the usage of the provided data.

The user agrees to this disclaimer and user agreement with the download or usage of the provided files.

LEDIL Oy

Joensuunkatu 13 FI-24240 SALO Finland

LEDiL Inc.

228 West Page Street Suite D Sycamore IL 60178 USA

Ledil Optics Technology (Shenzhen) Co., Ltd.

405 , Block B Casic Motor Building Shenzhen 518057 P.R.CHINA

Local sales and technical support

www.ledil.com/ where_to_buy

Shipping locations

Salo, Finland Hong Kong, China

Distribution Partners

www.ledil.com/ where_to_buy

X-ON Electronics

Largest Supplier of Electrical and Electronic Components

Click to view similar products for LED Lighting Lenses Assemblies category:

Click to view products by Ledil manufacturer:

Other Similar products are found below:

FCN12592_LE1-D-COP_CA16129_OLGA-W_CA16370_HB-SQ-W_FN15972_RONDA-ZT45-C_CS15759_HB-2X2MX-8-W_CA16435_LXP2-SS-WAS_CN16210_GABRIELLA-MIDI-W_CP17137_CARMEN-M2-C_CA16015_STRADA-SQ-SCL_CP17594_TINA-SC-RS_CS15767_HB-2X2MX-8-M_CP10960_RGBX-SS_CP12395_LXP3-W_CP12939_LARISA-RS-CLIP16_C14636_XTM-PF-ADAPTER_CA11819_STRADA-SQ-T-DW_CA14508_G2-LXP2-D_CA14601_VERONICA-SQ-MINI-RS_FCP13895_SEANNA-A_CP12943_LARISA-O-CLIP16_FP11124_LISA2-O-PIN_CS14597_HB-IP-2X6-O_CP14995_FLORENTINA-HLD-O_CS15158_STRADA-IP-2X6-T4-B_CS16323_STRADELLA-IP-28-HB-M_FN14976_STELLA-DWC2_FN15264_STELLA-HB-WWW_CA15584_ZORYA-MINI-TAPE_FA15229_ROSE-MRK-S_FA15232_ROSE-MRK-M_FA15233_ROSE-MRK-W_FCN13552_CRYSTAL-RS_FN15552_RONDA-W_FS15626_FLORENCE-3R-IP-Z90_FS15786_FLORENCE-3R-IP-Z60_FS15847_FLORENCE-3R-IP-O_CA14505_G2-LXP2-RS2-P_FCN12775_IRIS-O_CP15304_LARISA-RS-PIN_FN15679_RONDA-S_CA15519_VERONICA-SQ-MINI-D_FP14414_LISA2-O-PIN_LL01CR-DF60L06-M2_FN15993_RONDA-O_FN15977_RONDA-WAS2_CA14366_FLARE-MAXI-TAPE_CA14442_VERONICA-SQ-W_CA14509_G2-LXP2-M-P_CA15231_VERONICA-SQ-MINI-W_FP11002_LISA2-W-PIN_CA1520_LISA2-W-PIN_CA