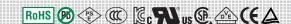
Axial Lead & Cartridge Fuses

5×20 mm > Fast-Acting Fuse > 216SP Series

216SP Series, 5×20 mm, Fast-Acting Fuse





Description

The 216SP Series is a 5×20mm fast-acting ceramic body cartridge fuse designed to IEC specification.

Features

- · Conforms with the international IEC 60127-2 for use globally
- High breaking capacity
- Meets Standard Sheet 1 of IEC 60127-2 as a Fast-Acting fuse
- RoHS compliant and lead-free

Agency Approvals

Agency	Agency File Number	Ampere Range
PS	NBK080205-E10480B NBK250702-E10480F	1A – 5A 6.3A – 10A
(1)	CCC self-declaration No.: 2020970207000049	1A – 10A
	SU05001-11001A SU05001-11002A	1A – 2.5A 3.15A – 6.3A
c Sl us E10480		1A – 10A
® ;	29862	1A – 10A
DYE	40013834	1 – 6.3A
A J50248090		8A, 10A
CE N/A		1A – 10A

Applications

Used as supplementary protection in appliance or utilization equipment to provide individual protection for components or internal circuits.

Electrical Characteristics for Series

% of Ampere Rating	Ampere Rating	Opening Time				
	1A – 4A	30 minutes, Maximum				
210%	5A – 6.3A	30 minutes, Maximum				
	8A – 10A	30 minutes, Maximum				
	1A – 4A	0.01 sec, Min.; 2 sec. Max.				
275%	5A – 6.3A	0.01 sec, Min.; 3 sec. Max.				
	8A – 10A	0.04 sec., Min.; 20 sec. Max.				
	1A – 4A	0.003 sec., Min.; 0.3 sec. Max.				
400%	5A - 6.3A	0.003 sec., Min.; 0.3 sec. Max.				
	8A – 10A	0.01 sec, Min.; 1.0 sec. Max.				
	1A – 4A	0.02 seconds, Maximum				
1000%	5A – 6.3A	0.02 seconds, Maximum				
	8A – 10A	0.03 seconds, Maximum				

Additional Information







Resources



Samples

Electrical Characteristic Specifications by Item

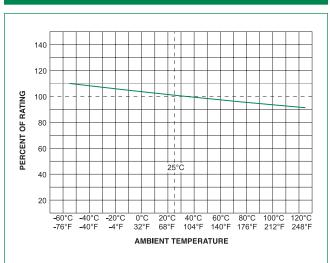
				Nominal		Maximum	Maximum	Maximum Agency Approvals							
Amp Code	Amp Rating	Voltage Rating	Interrupting Rating*	Resistance Cold Ohms (Ohms)	Nominal Melting I²t (A² sec)*	Voltage Drop at Rated Current (mV)	Power Dissapation at 1.5In (W)	PSE	@	S	c FL us	® ;		<u></u>	Œ
001.	1	250		0.2370	0.18000	1000	2.5	Х	Х	х	Х	Х	Х	-	Х
01.6	1.6	250		0.1112	1.00500	600	4	Х	Х	Х	Х	х	Х	-	Х
002.	2	250		0.0764	1.87000	500	4	Х	Х	Х	Х	Х	Х	-	Х
02.5	2.5	250		0.0584	3.67200	400	4	X	Х	Х	Х	х	Х	-	Х
3.15	3.15	250	1500 A @	0.0368	6.70000	350	4	Х	Х	Х	Х	х	Х	-	Х
004.	4	250	250 VAC	0.0247	14.99500	300	4	Х	Х	Х	X	х	Х	-	Х
005.	5	250		0.0183	27.46000	250	4	Х	Х	Х	X	х	Х	-	Х
06.3	6.3	250		0.0137	56.43000	200	4	Х	Х	Х	х	х	Х	-	Х
008.	8	250		0.0123	64.31500	200	4	Х	Х	-	Х	Х	-	Х	Х
010.	10	250		0.0079	154.34000	200	4	X	Х	-	Х	х	-	Х	Х

^{* -} I2t test at 10x rated current

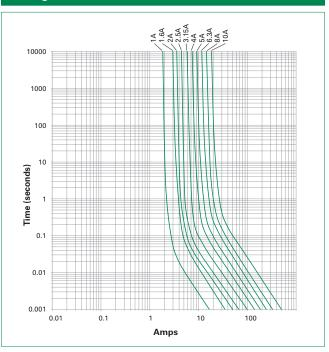
^{+ -} Interrupting Rating may differ based on Agency Approval. See Agency Approval certificate for more details.



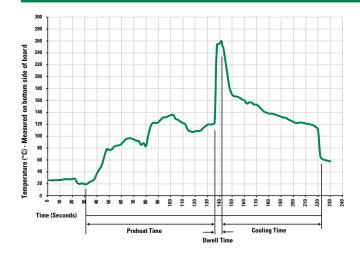
Temperature Re-rating Curve



Average Time Current Curves



Soldering Parameters - Wave Soldering



Recommended Process Parameters:

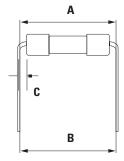
Wave Parameter	Lead-Free Recommendation				
Preheat: (Depends on Flux Activation Temperature)	(Typical Industry Recommendation)				
Temperature Minimum:	100°C				
Temperature Maximum:	150°C				
Preheat Time:	60-180 seconds				
Solder Pot Temperature:	260°C Maximum				
Solder Dwell Time:	2-5 seconds				

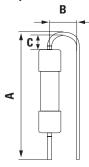
Recommended Hand-Solder Parameters:

Solder Iron Temperature: 350°C +/- 5°C Heating Time: 5 seconds max.

Note: These devices are not recommended for IR or Convection Reflow process.

Different values of A and B available, please contact the Littelfuse sales representative in your region:





For the pigtailed fuse, please follow the recommendations below for axial lead forming and mounting into PCB:

Lead forming:

The distance C between cap flat surface and axial lead shall be greater than 1.0 mm.

PCB mounting:

According to the standard of IPC-A-610, the distance between PCB and fuse cap is recommended to be a minimum of 1.5 mm.

Axial Lead & Cartridge Fuses

5×20 mm > Fast-Acting Fuse > 216SP Series

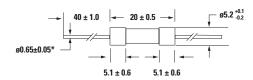
Product Characteristics

Materials	Body: Ceramic Cap: Nickel-plated Brass Leads: Tin-plated Copper		
Terminal Strength	MIL-STD-202, Method 211, Test Condition A		
Solderability	MIL-STD-202 Method 208		
Product Marking	Cap 1: Brand logo, current and voltage ratings Cap 2: Agency approval marks		

Operating Temperature	−55°C to +125°C
Thermal Shock	MIL-STD-202, Method 107, Test Condition B (5 cycles, -65°C to +125°C)
Vibration	MIL-STD-202, Method 201
Humidity	MIL-STD-202, Method 103, Test Condition A (High RH (95%) and elevated temp (40°C) for 240 hours)
Salt Spray	MIL-STD-202, Method 101, Test Condition B

Dimensions

All dimensions in mm



Notes:

Bulk

N/A

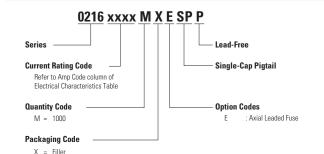
Packaging Option Packaging Specification Quantity Packaging Code Size

1000

MXE

N/A

Part Numbering System



^{*} Ratings 8A and 10A have 0.8 ± 0.05 diameter lead.

X-ON Electronics

Largest Supplier of Electrical and Electronic Components

Click to view similar products for Cartridge Fuses category:

Click to view products by Littelfuse manufacturer:

Other Similar products are found below:

5TT3A-R 5TT8A-R MBO-20 MDM-4/10 MDQ-V-15/100 MDX-1-6/10 MDX-2 MDX-3-2/10 MDX-6-1/4 FLSR-15 FLSR-30 FRS-1-1/4 FRS-1-6/10 FRS-4/10 H362003 ABC-2 1/2A AGC-1-1/2RX AGC-15EX AGC-V-3-12-R AGY-50 15019-G MSL-1-1/2 MSL-1-1/4 MSL-1/2 MSL-1/4 MSL-3 MSL-3/4 MSL-4 MSL-5 BK1/C436-2A BK1-GMA-1-6-R BK1-S505-1-R BK1-S506-3-15-R BK/MDM-15 BK/MDM-3/4 S501-V-10A S505-V-500MA SEF-1697-1-002 301030 303030 FLA10 FLA-4/10 FLNR-5 20.0M6.3X32F GBB-17-1/2 301001 301020 311008 313.25