## 345 HV Series Panel Mount Enclosed Fuse Holders

## RoHS 🔊 🗣 🚯



#### **Product Characteristics**

Compatible Fuses	For 3AB/3AG, 5×20mm Fuses
Description	Designed to eliminate the possibility of electrical shock, as defined in IEC standards 60127-6. The universal fuseholder body will accept 3AB, 3AG, and $5 \times 20$ mm fuse sizes.
Electrical	Insulation Resistance: 10,000 megohm minimum at 500 VDC. Contact Resistance: Less than .005 ohm average at currents up to 1 ampere. Dielectric Strength: 4,000 volts minimum.
Mounting	Threaded styles withstand 15 inlb. mounting torque. Low profile and High profile panel thickness: .032" min./.310" max.
Molded Parts	Body Material: Black glass-filled thermoplastic (UL 94V0).
Knob Material	Grey or black glass-filled thermoplastic (UL94 V-0) Hex Nut Material: Black glass-filled thermoplastic.
Knob	Fuse Extractor type with plated copper alloy insert. Plated copper alloy contact clips. Spring loaded, locking mechanism provides an anti-tease feature and will not vibrate loose.
Terminals	Plated cooper alloy, A-187; dual purpose terminal accepts wire for soldering or a Quick-Connect receptacle.
Ambient Temperature	-40°C to +85°C.
Hardware	Threaded style fuseholders are supplied with a thermoplastic hex nut unassembled.
Ingress Protection	IP40 : Protected from solid objects greater than 1 millimeter. Not protected from liquids.

\* Please refer to Fuseology section for information on proper fuseholder re-rating.

#### **Agency Approval**

Agency	Agency File Number	3AG/AB	5×20mm	
<b>91</b>	E14721	20A, 600V	20A, 600V	
() E	7316	20A, 600V	20A, 600V	

### **Additional Information**







Resources

Accessories

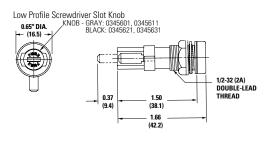
Samples

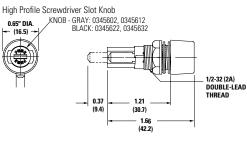
#### Notes:

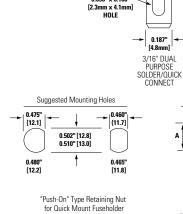
- Pictures taken without fuse installed, level of screwdriver knob will look different.
  - All holders include 1 nut.
- All holders include 1 nut.
  03450903H, 03450923H, 03450913H & 03450933H include 2 nuts.
  Quick connect holders include 1 retaining nut.

## **345 HV Series** Panel Mount Enclosed Fuse Holders

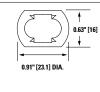
Dimensions

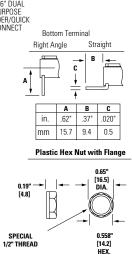






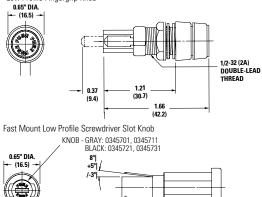
0.090" x 0.160





Terminal Styles

Low Profile Fingergrip Knob



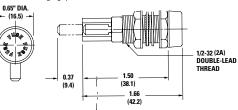
\_0.020 (.51)

-||-

0.80

(20.3)

Rear Mount Fingergrip Knob



#### Part Numbering System

Part Number		Knoh Tuno	Low	High	Front	Rear	Rt. Angle	Straight	De alvie e
(3AG/AB)	5x20mm	Knob Type	Profile	Profile	Mount	Mount	Terminal	Terminal	Packing
03450601H	03450621H	Screwdriver Slot	Х	-	Х	-	Х	-	Bulk (100 pieces)
03450602H	03450622H	Screwdriver Slot	-	Х	Х	-	Х	-	Bulk (100 pieces)
03450603H	03450623H	Finger Grip	-	Х	Х	-	Х	-	Bulk (100 pieces)
03450611H	03450631H	Screwdriver Slot	Х	-	Х	-	-	Х	Bulk (100 pieces)
03450612H	03450632H	Screwdriver Slot	-	Х	Х	-	-	Х	Bulk (100 pieces)
03450613H	03450633H	Finger Grip	-	Х	Х	-	-	Х	Bulk (100 pieces)
03450701H	-	Screwdriver Slot	Х	-	Х	-	Х	-	Bulk (100 pieces)
03450711H	-	Screwdriver Slot	Х	-	Х	-	-	Х	Bulk (100 pieces)
03450903H	03450923H	Finger Grip	-	Х	-	Х	Х	-	Bulk (100 pieces)
03450913H	03450933H	Finger Grip	-	Х	-	Х	-	Х	Bulk (100 pieces)



Fuse Holders Datasheet

# 345 HV Series

Shock Safe Circuit Board Mount Enclosed Fuse Holders





#### **Agency Approvals**

Agency File Number
E14721
7316
133923

\* Please refer to Fuseology section for information on proper fuseholder re-rating.

1.77" [45.0]

ď

#### **Product Characteristics**

Compatible Fuse Types	3AG 3AB 5×20mm				
Description	Similar to our Shock-Safe panel mount fuseholders, this series is designed per IEC Standards 60127-6. Two different knob styles available are available for use with 3AG and 3AB ( $\frac{1}{4}$ " × 1 $\frac{1}{4}$ ") or 5 × 20mm fuses.				
Electrical	Insulation Resistance: 10,000 megohm minimum at 500 VDC. Contact Resistance: Less than .005 ohm average at a current of one ampere.				
Dielectric Strength	circuit boards.				
Molded Parts	Body Material: Black glass-filled thermoplastic (UL 94V0).				
Knob	Screwdriver slot, fuse extractor type with nickel-plated, copper alloy insert. Spring-loaded, bayonet style. Knob Material: Grey or Black glass-filled thermoplastic (UL94 V-0)				
Terminals	Brass. Tin-plated.				
Ambient Temperature	-40°C to +85°C.				

#### **Ordering Information**

Ordering Part Number	Catalog Number	Fuse Size	Packing
03450101H	345 101	$\frac{1}{4}$ " $\times$ 1 $\frac{1}{4}$ " Fuses	Bulk (100 pieces)
03450121H	345 121	$5 \times 20$ mm Fuses	Bulk (100 pieces)

Body only: 03450101HX010 Knob only: 03450101HX020 (/4  $^{\prime\prime}$   $\times$  1/4  $^{\prime\prime}$  ) Grey; 03450121HX020 (5  $\times$  20mm) Black

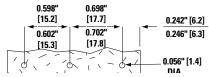
0.44" [11.2] 0.48" [12.2] ŧ ¥ 0.12" [3.1] - 0.20" [5.1] - 0.68" ŧ 0.24" [6.1] 0.040"-[17.3] [1.0] **Recommended hole Pattern** 

.

**Dimensions** 

[12.5]

4



Disclaimer Notice - Information furnished is believed to be accurate and reliable. However, users should independently evaluate the suitability of and test each product selected for their own applications. Littelfuse products are not designed for, and may not be used in, all applications. Read complete Disclaimer Notice at: www.littelfuse.com/disclaimer-electronics.



# **X-ON Electronics**

Largest Supplier of Electrical and Electronic Components

Click to view similar products for Fuse Holder category:

Click to view products by Littelfuse manufacturer:

Other Similar products are found below :

 0031.1351.01
 6R30A1B
 6SC30A2IC
 F30A3S
 F600A3B
 80910030
 80910080
 9-3557-GP REV A
 HFH-1
 RF30A1S
 RF30A2B
 RF30A3SP

 15602-04-08-21
 HTJ-LES-FUSE
 RTMF-SC
 2602
 2650
 178.000100
 F60A2SQ
 T30A2B
 G4PB8
 2660
 HKP-CCHH
 R6F30A2S
 341001A

 345621A
 348670
 CVRMCC
 4202
 4408
 4423
 4532
 4537
 TSD1404-12
 HPC
 55900008011
 345602-010
 345603-010
 345612
 345903A

 3578
 3833-5
 3833-7
 3992
 4393
 4409
 4522
 4574
 02800031Z
 ESFH04/HTCC35M