


RoHS M HF 435 Series Fuse







Agency Approvals

AGENCY FILE NUMBER		AMPERE RANGE		
71	E10480	0.250 - 5.0A		
(029862_0_000	0.250 - 5.0A		

Electrical Characteristics for Series

% of Ampere Rating	Opening Time at 25°C
100%	4 hours, Minimum
200%	5 sec., Maximum
300%	0.2 sec., Maximum

Description

The 435 Series are fast-acting surface mount thin-film fuses. Their ultra-small size (0402 size) makes them ideal for secondary protection of circuits used in space constrained applications such as hand-held portable electronic devices.

This series is 100% lead-free and meet the requirements of the RoHS directive. New Halogen-Free 435 Series fuses are available-to order use the "HF" suffix. See Part Numbering section for additional information.

Features

- 35A interrupt rating at 32VDC
- Small size with current ratings of 0.25 to 5.0 amperes
- RoHS compliant, leadfree and halogen-free
- Maximum protection of sensitive circuits as fuses are designed to open consistently in <5sec at 200% overload.
- **Enhanced Breaking** Capacity, High I2t

Applications

Secondary protection for space constrained applications such as:

- Cell phones
- DVD players
- Battery packs
- Hard disk drives.
- Digital cameras

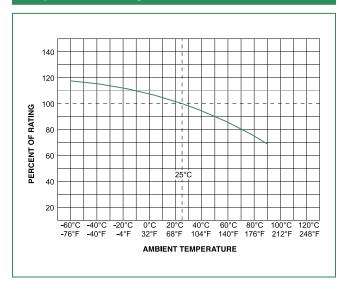
Electrical Specifications by Item

Ampere Rating (A)	Amp Code	Max Voltage Rating (V)	Interrupting Rating	Nominal Cold Resistance (Ohms)	Nominal Melting I²t (A²sec)	Nom Voltage Drop (mV)	Nom Power Dissipation (W)	Agency A	Approvals
0.250	.250	32		0.400	0.0025	110.53	0.027635	х	х
0.375	.375	32		0.1930	0.0035	84.64	0.03174	х	х
0.500	.500	32		0.1600	0.0053	93.35	0.04668	Х	х
0.750	.750	32		0.1050	0.0120	101.84	0.07638	х	х
1.00	001.	32		0.0730	0.0200	87.45	0.08745	Х	х
1.25	1.25	32		0.0600	0.0350	96.37	0.12046	х	х
1.50	01.5	32	254 @221/ DC	0.0470	0.0560	86.70	0.13005	Х	Х
1.75	1.75	32	35A @32V DC	0.0390	0.0750	81.13	0.14198	х	х
2.00	002.	32		0.0300	0.1000	70.62	0.14120	Х	Х
2.50	02.5	32		0.0185	0.1560	55.25	0.13813	Х	х
3.00	003.	32		0.0165	0.2032	60.58	0.18740	Х	Х
3.50	03.5	32		0.0135	0.3017	57.84	0.20244	Х	х
4.00	004.	32		0.0115	0.3084	57.00	0.22800	Х	Х
5.00	005.	32		0.0085	0.5310	52.44	0.26220	Х	Х

- 1 Measured at 10% of rated current 25°C
- 2. Measured at rated voltage



Temperature Rerating Curve



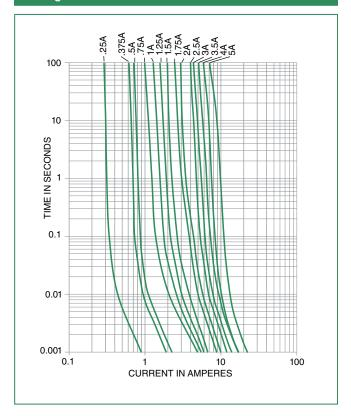
Note:

 Derating depicted in this curve is in addition to the standard derating of 25% for continuous operation.

Example:

For continuous operation at 70 degrees celsius, the fuse should be derated as follows: I = (0.75)(0.80)I $_{\rm RAT}$ = (0.60)I $_{\rm RAT}$

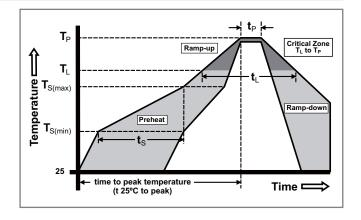
Average Time Current Curves



Soldering Parameters

Reflow Co	ndition	Pb – Free assembly	
	-Temperature Min (T _{s(min)})	150°C	
Pre Heat	-Temperature Max (T _{s(max)})	200°C	
	-Time (Min to Max) (t _s)	60 – 120 secs	
Average ra	amp up rate (Liquidus Temp k	5°C/second max	
T _{S(max)} to T _L	- Ramp-up Rate	5°C/second max	
Reflow	-Temperature (T _L) (Liquidus)	217°C	
nellow	-Temperature (t _L)	60 – 150 seconds	
PeakTemp	erature (T _P)	250 ^{+0/-5} °C	
Time with Temperatu	in 5°C of actual peak ure (t _p)	20 - 40 seconds	
Ramp-dov	vn Rate	5°C/second max	
Time 25°C	to peakTemperature (T _P)	8 minutes Max.	
Do not exc	ceed	260°C	





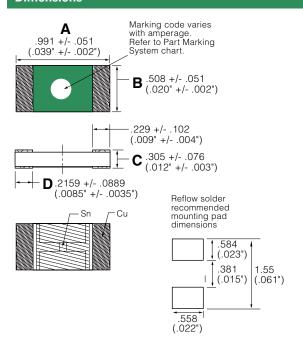


Product Characteristics

Materials	Body: Epoxy / Glass Substrate; Parts with 'HF' suffix: Halogen Free Epoxy / Glass Terminations: 100% Tin over Nickel over Copper Device Weight: 0.316mg
Terminal Strength	MIL-STD-202F, Method 211A, Test Condition A
Insulation Resistance	After Opening: Greater than 10,000Ohms

Operating Temperature	-55°C to 90°C. Consult temperature rerating curve chart. For operation above 90°C please contact Littelfuse.
Thermal Shock	Withstands 5 cycles of -55°C to 125°C
Vibration	MIL-STD-202F

Dimensions



	Α	В	С	D
inch min	0.037	0.018	0.009	0.005
inch max	0.041	0.022	0.015	0.012
mm min	0.94	0.457	0.229	0.127
mm max	1.04	0.559	0.381	0.305

Part Marking System

Amp Code	Marking Code
.250	I+I
.375	
.500	
.750	
001.	
1.25	:
01.5	
1.75	
002.	•
02.5	[-]
003.	
03.5	
004.	00
005.	

Part Numbering System

0435 002. K R HF **SERIES AMP Code** Refer to Amp Code column in the Electrical Specifications table. The dot is positioned at the end of the number sequence with whole ratings and within for fractional ratings. **Example:** 1.5 amp product is 0435**01.5**KRHF (2 amp product shown) **QUANTITY Code**

K = 10,000 Pieces

PACKAGING Code R = Tape and Reel

HALOGEN FREE ITEM

Packaging

Packaging Option	Packaging Specification	Quantity	Quantity & Packaging Code
8mm Tape and Reel	EIA RS-481-2 (IEC 286, part 3)	10000	KR



X-ON Electronics

Largest Supplier of Electrical and Electronic Components

Click to view similar products for Surface Mount Fuses category:

Click to view products by Littelfuse manufacturer:

Other Similar products are found below:

FHC20402ADTP NFVC6125S0R50TRF SFT-125MA TF16SN2.00TTD TR/3216LR-500MA CCP2B20TTE FCC16501ABTP 0308.250UR 0308.375UR 0308.500UR 0308.750UR 030801.5UR 03081.25UR F0603G0R03FNTR SKY87604-11 3404.0110.22 SEF 0.375A 125V (G) 1211015 S1206-F-3.0A 9321315278 S0603-F-4.0A SMT1315AP 0603TD-4A 1240FH-30A R451003.L R451.500L R451001.L 3-103-119 3-103-123 3-103-127 0154002.DRL 0154008.DRL 0154.500DRL 189140.1,25 189140.0,8 189140.0,4 189140.0,63 189140.0,25 0468003.WR 0494001.NRHF 0494002.NRHF 0494003.NRHF 049402.5NRHF 049403.5NRHF 0494.250NRHF 0494.375NRHF 0494.500NRHF CF06V3T1R60 CF06V3T2R50 06H1300D