


### 448 Series Fuse





#### **Agency Approvals**

Agency	Agency File Number	Ampere Range
<i>71</i>	E10480	0.062A - 15A
<b>(</b>	29862	0.062A - 15A
PS	NBK030205-E10480A NBK030205-E10480B	1A - 1.6A 2A - 5A
E	NBK101105-E184655	6.3A - 10A

#### **Electrical Characteristics for Series**

% of Ampere Rating Ampere Rating		Opening Time	
10	00%	0.062A -15	4 hours, Minimum
21	200%	0.062A -10	5 sec., Maximum
		12 –15	20 sec., Maximum

#### **Description**

The lead-free Nano<sup>2®</sup> SMF Fuse is a very small, square surface mount fuse that is RoHS compliant, Halogen Free and 100% lead-free. This product is fully compatible with lead-free solder alloys and higher temperature profiles associated with lead-free assembly.

#### **Features**

- RoHS compliant, Leadfree and Halogen Free
- Very fast-acting
- Small size
- Wide range of current rating available (0.062A to 15A)
- Wide operating temperature range
- UL Recognized to UL/ CSA/NMX UL 248-1 and UL/CSA/NMX UL 248-14
- Conforms to DENAN's Appendix 3

#### **Applications**

- Notebook PC
- LCD/PDPTV
- LCD monitor
- LCD/PDP panel
- LCD backlight inverter
- Portable DVD player
- Power supply
- Networking
- PC server
- Cooling fan system

- Storage system
- Telecom system
- Wireless basestation
- White goods
- Game console
- Office Automation equipment
- Battery charging circuit protection
- Industrial equipment

#### **Additional Information**



Datasheet



Resources



Samples



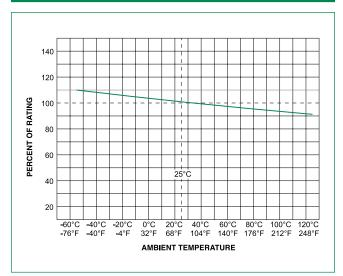
## **Electrical Specifications by Item**

Ampere Rating (A)	Amp Code	Max Voltage Rating (V)	Interrupting Rating	Nominal Cold	Nominal Melting I²t (A²sec)		Agency Approval	ls
				Resistance (Ohms)		<b>7</b> 12	<b>(</b>	PS E
0.062	.062	125		5.50	0.00023	х	Х	
0.080	.080	125		4.42	0.00043	Х	X	
0.100	.100	125		2.90	0.00082	Х	Х	
0.125	.125	125		2.58	0.00130	Х	X	
0.160	.160	125		1.76	0.00280	Х	X	
0.200	.200	125		1.65	0.00380	Х	x	
0.250	.250	125		0.95	0.01520	Х	X	
0.315	.315	125		0.7015	0.02650	Х	X	
0.375	.375	125		0.6155	0.02400	Х	X	
0.400	.400	125		0.4895	0.04160	Х	X	
0.500	.500	125		0.3800	0.10000	Х	х	
0.630	.630	125		0.3125	0.121	Х	X	
0.750	.750	125	50A @125VAC/	0.2290	0.206	Х	X	
0.800	.800	125	VDC	0.1907	0.272	х	x	
1.00	001.	125	300A @32 VDC PSE: 100A	0.08630	0.441	Х	X	×
1.25	1.25	125	@100VAC	0.06619	0.900	Х	X	×
1.50	01.5	125		0.06514	0.900	Х	Х	X
1.60	01.6	125		0.06261	1.122	Х	X	×
2.00	002.	125		0.03529	0.812	Х	Х	×
2.50	02.5	125		0.02934	1.156	Х	Х	×
3.00	003.	125	-	0.02445	1.720	Х	Х	×
3.15	3.15	125		0.02300	1.810	X	×	×
3.50	03.5	125		0.02100	2.300	Х	Х	×
4.00	004.	125		0.01577	3.970	X	X	×
5.00	005.	125		0.01531	4.490	X	X	×
6.30	06.3	125		0.01044	12.10	X	×	×
7.00	007.	125		0.00900	13.92	X	X	×
8.00	008.	125		0.00780	18.33	×	×	×
10.00	010.	125	35A @125 VAC 50A @125 VDC 300A @32 VDC PSE: 100A @100VAC	0.00700	28.00	×	X	×
12.00	012.	85	50A @65 VAC/	0.00533	47.59	X	X	
15.00	015.	85	VDC 300A @24 VDC 200A @85 VDC	0.00394	78.4	х	х	

#### Notes:

<sup>-</sup> I<sup>2</sup>t calculated at 8ms. - Resistance is measured at 10% of rated current, 25°C

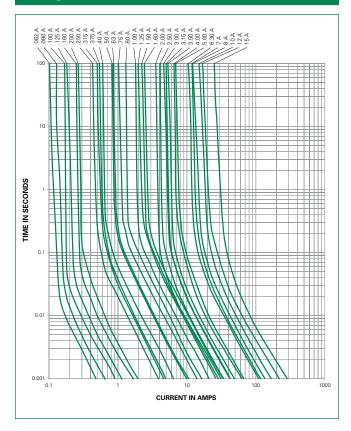
### **Temperature Re-rating Curve**



#### Note:

1. Rerating depicted in this curve is in addition to the standard derating of 25% for continuous operation.

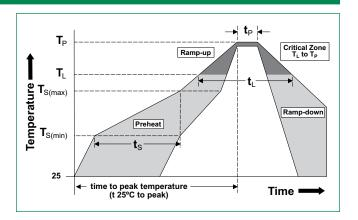
### **Average Time Current Curves**



### **Soldering Parameters**

Reflow Condition		Pb – Free assembly	
	-Temperature Min (T <sub>s(min)</sub> )	150°C	
Pre Heat	-Temperature Max (T <sub>s(max)</sub> )	200°C	
	-Time (Min to Max) (t <sub>s</sub> )	60 – 180 secs	
Average ram	5°C/second max.		
T <sub>S(max)</sub> to T <sub>L</sub> -	5°C/second max.		
Reflow	-Temperature (T <sub>L</sub> ) (Liquidus)	217°C	
nellow	- Temperature (t <sub>L</sub> )	60 – 150 seconds	
Peak Temper	260 <sup>+0/–5</sup> °C		
Time within	20 - 40 seconds		
Ramp-down Rate		5°C/second max.	
Time 25°C to	8 minutes max.		
Do not exceed		260°C	

Wave Soldering Parameters 260°C Peak Temperature, 10 seconds max.

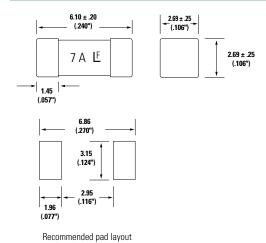


#### **Product Characteristics**

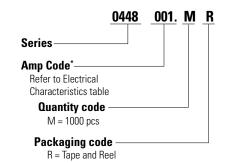
Materials	Body: Ceramic	
ivia terrare	Terminations: Gold-plated Caps	
Product Marking	Brand, Amperage Rating	
Operating Temperature	-55°C to 125°C	
Moisture Sensitivity Level	Level 1, J-STD-020	
Solderability	MIL-STD-202, Method 208	
Insulation Resistance (after	MIL-STD-202, Method 302, Test Condition A	
Opening)	(10,000 ohms minimum)	

Thermal Shock	MIL-STD-202, Method 107, Test Condition B, 5 cycles, -65°C to 125°C, 15 minutes @ each extreme
Mechanical Shock	MIL-STD-202, Method 213, Test I: Deenergized. 100G's pk amplitude, sawtooth wave 6ms duration, 3 cycles XYZ+xyz = 18 shocks
Vibration	MIL-STD-202, Method 201: 0.03" amplitude, 10-55 Hz in 1 min. 2hrs each XYZ=6hrs
Moisture Resistance	MIL-STD-202, Method 106, 10 cycles
Salt Spray	MIL-STD-202, Method 101, Test Condition B (48hrs)
Resistance to Soldering Heat	MIL-STD-202, Method 210, Test condition B (10 sec at 260°C)

#### **Dimensions**



### **Part Numbering System**



#### $\pmb{^*Example:}$

1.5 amp product is 0448<u>01.5</u>MR (1 amp product shown above).

#### **Packaging**

Packaging Option	Packaging Specification	Quantity	Quantity & Packaging Code
12mm Tape and Reel	EIA RS-481-1 (IEC 600286-3)	1000	MR

Disclaimer Notice - Littelfuse products are not designed for, and shall not be used for, any purpose (including, without limitation, automotive, military, aerospace, medical, life-saving, life-sustaining or nuclear facility applications, devices intended for surgical implant into the body, or any other application in which the failure or lack of desired operation of the product may result in personal injury, death, or property damage) other than those expressly set forth in applicable Littelfuse product documentation. Warranties granted by Littelfuse shall be deemed void for products used for any purpose not expressly set forth in applicable Littelfuse documentation. Littelfuse shall not be liable for any claims or damages arising out of products used in applications not expressly intended by Littelfuse as set forth in applicable Littelfuse documentation. The sale and use of Littelfuse products is subject to Littelfuse Terms and Conditions of Sale, unless otherwise agreed by Littelfuse. Information furnished is believed to be accurate and reliable. However, users should independently evaluate the suitability of and test each product selected for their own applications. Littelfuse products are not designed for, and may not be used in, all applications. Read complete Disclaimer Notice at <a href="https://www.littelfuse.com/disclaimer-electronics">www.littelfuse.com/disclaimer-electronics</a>.

# **X-ON Electronics**

Largest Supplier of Electrical and Electronic Components

Click to view similar products for Surface Mount Fuses category:

Click to view products by Littelfuse manufacturer:

Other Similar products are found below:

FHC20402ADTP NFVC6125S0R50TRF SFT-125MA TF16SN2.00TTD TR/3216LR-500MA CCP2B20TTE FCC16501ABTP 0308.250UR 0308.375UR 0308.500UR 0308.750UR 030801.5UR 03081.25UR SKY87604-11 3404.0110.22 SEF 0.375A 125V (G) 1211015 S1206-F-3.0A 9321315278 S0603-F-4.0A SMT1315AP 0603TD-4A 1240FH-30A R451003.L R451.500L R451001.L 3-103-119 3-103-123 3-103-127 0154002.DRL 0154008.DRL 0154.500DRL 189140.1,25 189140.0,8 189140.0,4 189140.0,63 189140.0,25 0468003.WR 0494001.NRHF 0494002.NRHF 0494003.NRHF 049402.5NRHF 049403.5NRHF 0494.250NRHF 0494.375NRHF 0494.500NRHF CF06V3T1R60 CF06V3T2R50 06H1300D JFC0603-1200FS