Axial Lead & Cartridge Fuses

5×20 mm > Time-Lag > 477 Series

477 Series, 5×20 mm, Time-Lag Fuse





Agency Approvals

Agency	Agency File Number	Ampere Range		
Cartridge: NBK040609-JP1021 NBK040609-JP1021 NBK100408-JP1021 Leaded: NBK040609-JP1021 NBK040609-JP1021 NBK100408-JP1021		1A – 5A 6.3A – 12A 16A 1A – 5A 6.3A – 12A 16A		
\bigcirc	1620077	0.500A – 8A		
c FL °us	E10480	0.500A - 16A		
VDE	40025413	1A, 3.15A		
A	J50248089	10A, 12A, 16A		
Œ	N/A	0.500A - 16A		

Additional Information







Description

400Vdc/500Vac rated, 5x20mm, time-lag, surge withstand ceramic body cartridge fuse.

Features

- Designed to International Available in cartridge and (IEC) Standard for use globally.
- Follow the IEC 60127-2, Sheet 5 specification for time-lag fuses
- axial lead form
- RoHS compliant and lead-free

Applications

High energy and power efficient applications.

Electrical Characteristics for Series

% of Ampere Rating	Ampere Rating	Opening Time			
	.58	60 minutes, Minimum			
1500/	1 - 3.15	60 minutes, Minimum			
150%	4 - 6.3	60 minutes, Minimum			
	8 - 16	30 minutes, Minimum			
	.58	30 minutes, Maximum			
0100/	1 - 3.15	30 minutes, Maximum			
210%	4 - 6.3	30 minutes, Maximum			
	8 - 16	30 minutes, Maximum			
	.58	.25 sec., Min.; 80 sec. Max.			
0750/	1 - 3.15	.75 sec., Min.; 80 sec. Max.			
275%	4 - 6.3	.75 sec., Min.; 80 sec. Max.			
	8 - 16	.75 sec., Min.; 80 sec. Max.			
	.58	.05 sec., Min.; 5 sec. Max.			
4000/	1 - 3.15	.095 sec., Min.; 5 sec. Max.			
400%	4 - 6.3	.15 sec., Min.; 5 sec. Max.			
	8 - 16	.15 sec., Min.; 5 sec. Max.			
	.58	.005 sec., Min.; .15 sec. Max.			
10000/	1 - 3.15	.01 sec., Min.; .15 sec. Max.			
1000%	4 - 6.3	.01 sec., Min.; .15 sec. Max.			
	8 - 16	.01 sec., Min.; .15 sec. Max.			

Axial Lead & Cartridge Fuses

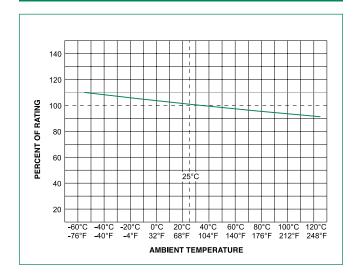
5×20 mm > Time-Lag > 477 Series

Electrical Characteristic

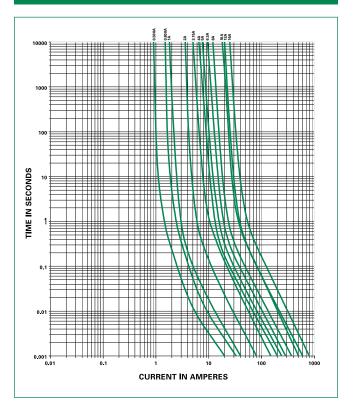
	. Ma		oltage		Nominal Cold	Nominal	Agency Approvals				
Amp Code	Amp Rating	Ratin	ıg (V)	Interrupting Rating	Resistance	Melting I²t (A² sec.)†	PS E	c AN °us	(Z)	٨	\wedge
Jour	l manning	AC	DC		(Milli-ohms)			C 714 US	(a)		(VDE)
.500	0.5	500	400		1055.900	0.300	-	x*	X**	-	-
.800	0.8	500	400	1004@500\/40	430.000	0.909	-	X*	X**	-	-
001.	1	500	400	100A@500VAC 1500A@400VDC	139.400	1.800	X	X*	X**	-	×
002.	2	500	400		55.200	9.120	X	X*	X**	-	-
3.15	3.15	500	400		27.700	50.109	X	X*	X**	-	×
004.	4	500	400		17.200	52.480	X	X*	X**	-	-
005.	5	500	400		13.700	76.500	X	X*	X**	-	-
06.3	6.3	500	400	100A@500VAC	10.970	121.451	X	X	X**	-	-
008.	8	500	400	500A@400VDC	8.305	203.520	×	X	X**	-	-
010.	10	500	400		4.950	509.000	X	X	-	X	-
012.	12	500	400		4.730	576.000	Х	×	-	X	-
016.	16	500	400	100A@500VAC 400A@400VDC	3.100	1331.200	х	x	-	x***	-

^{*100}A @ 600Vac also available. Add suffix "MXE6P". Example: 0477004.MXE6P.

Temperature Re-rating Curve



Average Time Current Curves



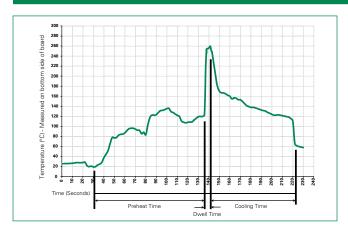
^{**}Semko approval for 100A@500Vac and 200A@400Vdc.
***100A@ 500Vac and 300A@400Vdc for 16A

[†]I2t test at 10x rated current.

Axial Lead & Cartridge Fuses

5×20 mm > Time-Lag > 477 Series

Soldering Parameters - Wave Soldering



Recommended Process Parameters:

Wave Parameter	Lead-Free Recommendation		
Preheat: (Depends on Flux Activation Temperature)	(Typical Industry Recommendation)		
Temperature Minimum:	100°C		
Temperature Maximum:	150°C		
Preheat Time:	60-180 seconds		
Solder Pot Temperature:	260°C Maximum		
Solder Dwell Time:	2-5 seconds		

Recommended Hand-Solder Parameters:

Solder Iron Temperature: 350°C +/- 5°C Heating Time: 5 seconds max.

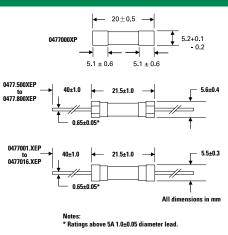
Note: These devices are not recommended for IR or Convection Reflow process.

Product Characteristics

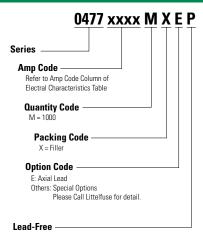
Materials	Body: Ceramic Cap: Nickel-plated Brass Leads: Tin-plated Copper		
Terminal Strength	MIL-STD-202, Method 211, Test Condition A		
Solderability	MIL-STD-202 Method 208		
Product Marking	Cap 1: Brand logo, current and voltage ratings Cap 2: Series and agency approval markings		
Packaging	Available in Bulk (M=1000 pcs/pkg)		

Operating Temperature	-55°C to +125°C		
Thermal Shock	MIL-STD-202, Method 107, Test Condition B (5 cycles, -65°C to +125°C)		
Vibration	MIL-STD-202, Method 201		
Humidity	MIL-STD-202, Method 103, Test Condition A (High RH (95%) and elevated temp (40°C) for 240 hours)		
Salt Spray	MIL-STD-202, Method 101, Test Condition B		

Dimensions



Part Numbering System



Packaging

Packaging Option	Packaging Specification	Quantity	Quantity & Packaging Code	Reel Size				
	477 Series							
Bulk	N/A	1000	MX	N/A				
Bulk	N/A	1000	MXE	N/A				
Reel and Tape	N/A	1000	MRET1	T1=53mm (2.087")				

Disclaimer Notice - Littelfuse products are not designed for, and shall not be used for, any purpose (including, without limitation, automotive, military, aerospace, medical, life-saving, devices intended for surgical implant into the body, or any other application in which the failure or lack of desired operation of the product may result in personal injury, death, or property damage) other than those expressly set forth in applicable Littelfuse product documentation. Warranties granted by Littelfuse shall be deemed void for products used for any purpose not expressly set forth in applicable Littelfuse documentation. Littelfuse shall not be liable for any claims or damages arising out of products used in applications not expressly intended by Littelfuse as set forth in applicable Littelfuse documentation. The sale and use of Littelfuse products is subject to Littelfuse Terms and Conditions of Sale, unless otherwise agreed by Littelfuse. Information furnished is believed to be accurate and reliable. However, users should independently evaluate the suitability of and test each product selected for their own applications. Littelfuse products are not designed for, and may not be used in, all applications. Read complete Disclaimer Notice at www.littelfuse.com/disclaimer-electronics.

X-ON Electronics

Largest Supplier of Electrical and Electronic Components

Click to view similar products for Cartridge Fuses category:

Click to view products by Littelfuse manufacturer:

Other Similar products are found below:

5TT3A-R 5TT8A-R MBO-20 MDM-4/10 MDQ-V-15/100 MDX-1-6/10 MDX-2 MDX-3-2/10 MDX-6-1/4 FLSR-15 FLSR-30 FRS-1-1/4 FRS-1-6/10 FRS-4/10 H362003 ABC-2 1/2A AGC-1-1/2RX AGC-15EX AGC-V-3-12-R AGY-50 15019-G MSL-1-1/2 MSL-1-1/4 MSL-1/2 MSL-1/4 MSL-3 MSL-3/4 MSL-4 MSL-5 BK1/C436-2A BK1-GMA-1-6-R BK1-S505-1-R BK1-S506-3-15-R BK/MDM-15 BK/MDM-3/4 S501-V-10A S505-V-500MA SEF-1697-1-002 301030 303030 FLA10 FLA-4/10 FLNR-5 20.0M6.3X32F GBB-17-1/2 301001 301020 311008 313.25