
### **Radial Lead Fuses**

TR5® > Time-Lag Fuse > 383 Series

## 383 Series, TR5® Time-Lag Fuse





#### **Agency Approvals**

Agency	Agency File Number	Ampere Range
VDE	40022712	4A - 5A
PS	JET1896-31007-2001 JET1896-31007-1006	1A - 5A 6.3A - 10A
c <b>FL</b> °us	E67006	1A - 10A
€	N/A	1A - 10A

#### **Electrical Characteristics for Series**

% of Ampere	Opening Time			
Rating	1A - 6.3A	8A - 10A		
150%	1 Hour, Min.	1 Hour, Min.		
210%	2 Minutes, Max.	300 s, Max.		
275%	400 ms, Min.; 10 s, Max.	1 s, Min.; 20 s, Max.		
400%	150 ms, Min.; 3 s, Max.	150 ms, Min.; 3 s, Max.		
1000%	20 ms, Min. ; 150 ms, Max.	20 ms, Min. ; 150 ms, Max.		

#### Description

The 383 series are TR5® time-lag 300V rated fuses and designed in accordance to IEC 60127-3.

#### **Features**

- Halogen free, Lead-free and RoHS compliant
- Reduced PCB space requirements
- Direct solderable or plug-in versions
- Internationally approved
- Low internal resistance
- Shock safe casing

- Vibration resistant
- Recognized to UL/CSA/ NMX 248-1 and UL/CSA/ NMX 248-14
- Conforms to EN/J60127-1 and EN/J60127-3
- CE Mark indicates compliance with Low-Voltage and RoHS Directives

#### **Applications**

• Electronic Ballast

#### **Additional Information**







Sample

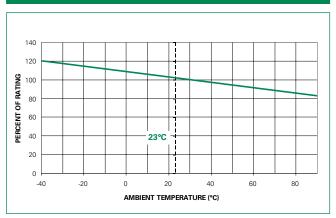
### **Electrical Characteristics Specifications by Item**

		Max		Nominal Cold	Voltage Drop	Power	Melting	Agency Approvals			
Amp Code	Rated Current	Voltage Rating	Breaking Capacity	Resistance (Ohms)	1.0×I <sub>N</sub> max. (mV)	Dissipation 1.5×I <sub>N</sub> max. (mW)	Integral 10×I <sub>N</sub> max. (A²s)	VDE	PS E	c <b>'71</b> 2 us	Œ
1100	1.00 A	300 V		0.0625	100	400	4.85	-	Х	X	Χ
1125	1.25 A	300 V		0.0500	95	465	6.88	-	X	Х	X
1160	1.60 A	300 V	100 / @200\//	0.0377	90	490	12.67	-	Χ	X	Χ
1200	2.00 A	300 V	100A@300VAC 50A@320VAC	0.0280	85	670	17.80	-	X	X	Χ
1250	2.50 A	300 V		0.0215	80	750	29.69	-	X	X	Χ
1315	3.15 A	300 V		0.0176	75	900	45.35	-	Х	X	Χ
1400	4.00 A	300 V		0.0138	70	1200	72.00	X	X	X	Χ
1500	5.00 A	300 V		0.0108	65	1250	121.25	X	Х	X	Χ
1630	6.30 A	300 V	50A@320VAC	0.0076	65	1400	148.84	-	X	Х	Χ
1800	8.00 A	300 V	100A@250VAC	0.0059	63	1600	233.60	-	Х	X	Χ
2100	10.00 A	300 V		0.0042	57	1600	365.00	-	X	X	Χ

### **Radial Lead Fuses**

TR5® > Time-Lag Fuse > 383 Series

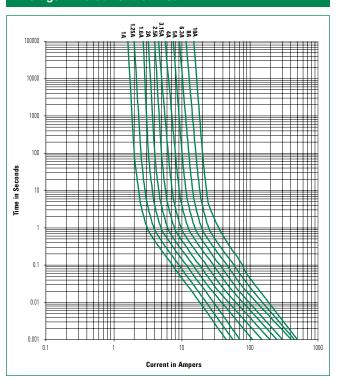
#### **Temperature Re-rating Curve**



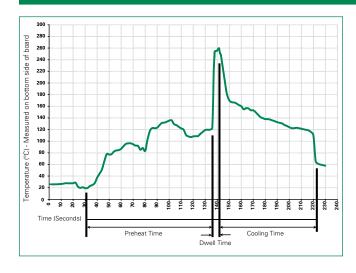
#### Note:

1. Rerating depicted in this curve is in addition to the standard derating of 25% for continuous operation.

#### **Average Time Current Curves**



#### **Soldering Parameters - Wave Soldering**



#### **Recommended Process Parameters:**

Wave Parameter	Lead-Free Recommendation		
Preheat: (Depends on Flux Activation Temperature)	(Typical Industry Recommendation)		
Temperature Minimum:	100°C		
Temperature Maximum:	150°C		
Preheat Time:	60-180 seconds		
Solder Pot Temperature:	260°C Maximum		
Solder Dwell Time:	2-5 seconds		

#### **Recommended Hand-Solder Parameters:**

Solder Iron Temperature: 350°C +/- 5°C Heating Time: 5 seconds max.

Note: These devices are not recommended for IR or Convection Reflow process.

### **Radial Lead Fuses**

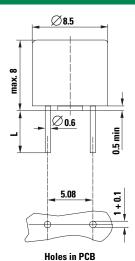
### TR5® > Time-Lag Fuse > 383 Series

#### **Product Characteristics**

Materials	Base/Cap: Brown Thermoplastic Polyamide PA 6.6, UL 94 V-0 Round Pins: Copper, Tin-plated		
Lead Pull Strength	10 N (IEC 60068-2-21)		
Solderability	260°C, ≤ 3s. (Wave) 350°C, ≤ 1s. (Soldering Iron)		
Soldering Heat Resistance	260°C, 10s. (IEC 60068-2-20) 350°C, 3s. (Soldering Iron)		

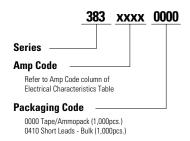
Operating Temperature	-40°C to +85°C (consider re-rating)		
Climatic Category	-40°C to +85°C /21 days (IEC 60068-1,-2-1,-2-2,-2-78)		
Stock Conditions	+10°C to +60°C RH ≤ 75% yearly average, without dew, maximum value for 30 days–95%		
Vibration Resistance	24 cycles at 15 min. each (IEC 60068-2-6) 10 - 60 Hz at 0.75 mm amplitude 60 - 2000 Hz at 10 g acceleration		

#### **Dimensions**



Long Leads (L=18.8mm) Short Leads (L=4.3mm)

### **Part Numbering System**



#### **Packing**

Packaging Option	Packaging Specification	Quantity	Quantity & Packaging Code	Taping Width				
383 Series								
Tape & Ammopack	N/A	1,000	0000	N/A				
Short Leads	N/A	1,000	0410	N/A				

Disclaimer Notice - Littelfuse products are not designed for, and shall not be used for, any purpose (including, without limitation, automotive, military, aerospace, medical, life-saving, life-saving,

# **X-ON Electronics**

Largest Supplier of Electrical and Electronic Components

Click to view similar products for Fuses with Leads - Through Hole category:

Click to view products by Littelfuse manufacturer:

Other Similar products are found below:

89096-013 89096-015 A170100400 252010 25202.5 252.062 263.500 265.750 272.005 273.600V 274.250 SR-5H-5A-BK SS-5-800MA-AP SS-5F-3.15A-AP 252004 263.750 273.005 3701630000 LKB-3 0473004.MAT1L 0473.750HAT1L 0473001.HAT1L 0473002.HAT1L 0473.500HAT1L SS-5-1.6A-AP SS-5F-2.5A-AP SS-5-6.3A-BK SR-5H-4A-AP RST 5-AMMO SR-5H-3.15A-BK SR-5H-2A-BK 89096-005 SR-5F-1-6A-BK SS-5FH-3.15A-AP SS-5-630MA-AP 047301.5HAT1L SS-5H-1-25A-APH SR-5H-800MA-APH 0034.722 34.732 MSF 4A 250V 22D03-200 883324G 883220G 883317G 883217G 0263004.HAT1L 0263.750HAT1L 0473003.MXL 0697-0100-01