656 Series

Molded Base PC Mount Fuse Block For 5×20mm Fuses





Additional Information



Resources 658 Series



Resources 659 Series



Resources 660 Series



Accessories 658 Series



Accessories 659 Series



Accessories 660 Series



Samples 658 Series



Samples 659 Series



Samples 660 Series

Agency Approval

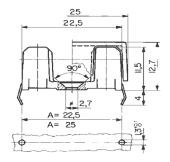
Agency	Agency File Number	
Ø ^V E	40056151	
c FL °us	E70164	

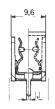
Product Characteristics

Compatible Fuse Size	<u>5×20mm</u>		
Materials	Holder: Black Thermoplastic UL94 V-0		
Materials	Metal Parts: Tin plated copper alloy		
	Rated Voltage: VDE 500 VAC UL 500 VAC/DC		
	Rated Current: 30 A (UL)/10 A (VDE)		
Electrical Data	Rated Power Acceptance (at ambient air temp 23 °C): - 4 W without cover - 4 W with 660 cover - 2.5 W with 659 cover		
Mounting	656: Solder pins 0.4mm×1.1mm Ø 2.7mm screw hole may be used optionally		
Operating Temperature	-40 °C to +85 °C		
Climatic Category	40/085/21 according to IEC 60068-1		
Stock Conditions	0 °C to 60 °C, at max. 70% relative humidity		
Vibration Resistance	According to IEC 60068-2-6, Test Fc		
Contact Resistance	<5 mΩ		
Dielectric Strength	> 3 kV, 50 Hz, 1 min.		
Impulse withstand Voltage	> 4 kV between life parts		
Insulation Resistance	(500 V DC/1 min): >10 MΩ between live parts of different potentials		
Solderability	245 °C/3 sec. according to IEC 60068-2-20, Test Ta, method 1		
Soldering Heat Resistance	260 °C/10 sec. according to IEC 60068-2-20, test Tb method 1		
Minimum Cross Section	Conducting path - 0.2 mm ²		
Torque/fixing screw	Max. 0.3 Nm		

Note: If used with covers, refer to Fuseology for information on proper fuse block re-rating.

Dimensions





Max. dimension for removal of cover Dimensions in Millimeters

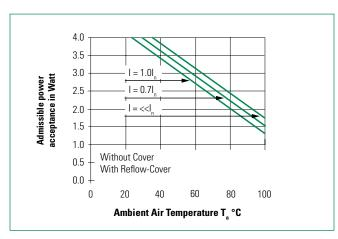
656 Series

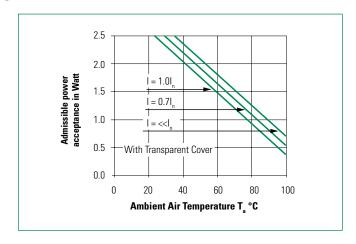
Molded Base PC Mount Fuse Block For 5×20mm Fuses

Ordering Information

Part Number	Description	Packaging	Pieces	UL	VDE
65600001009	Fuse Block - "A" dimension 22.5mm 16 AMP	Bulk Pack	100	16A	10A
65600201009	Fuse Block - "A" dimension 22.5mm 20 AMP	Bulk Pack	100	20A	N/A
65600301009	Fuse Block - "A" dimension 22.5mm 30 AMP	Bulk Pack	100	30A	N/A
65600001409	Fuse Block - "A" dimension 25mm 16 AMP	Bulk Pack	100	16A	10A
65900000009	Fuse Holder Cover - Transparent plastic	Bulk Pack	100	N/A	N/A
66000001009	Fuse Holder Cover - Opaque plastic, suitable for infrared (IR) reflow soldering process	Bulk Pack	100	N/A	N/A

Re-rating Curves

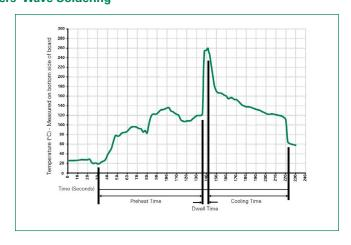




Soldering Parameters-Wave Soldering

Wave Parameter	Lead-Free Recommendation			
Preheat:				
(Depends on Flex Activation Temperature)	(Typical Industry Recommendation)			
Temperature Minimum	100 °C			
Temperature Maximum	150 °C			
Preheat Time	60-180 seconds			
Solder Pot Temperature	260 °C Maximum			
Solder Dwell Time	2–5 seconds			

Recommended Hand-Solder Parameters: Solder Iron Temperature: 350 $^{\circ}\text{C}$ +/- 5 $^{\circ}\text{C}$ Heating Time: 5 seconds max.



Disclaimer Notice - Information furnished is believed to be accurate and reliable. However, users should independently evaluate the suitability of and test each product selected for their own applications. Littelfuse products are not designed for, and may not be used in, all applications. Read complete Disclaimer Notice at: www.littelfuse.com/disclaimer-electronics.



X-ON Electronics

Largest Supplier of Electrical and Electronic Components

Click to view similar products for Fuse Holder category:

Click to view products by Littelfuse manufacturer:

Other Similar products are found below:

0031.1351.01 6R30A1B 6SC30A2IC F30A3S F600A3B 80910030 80910080 9-3557-GP REV A HFH-1 RF30A1S RF30A2B RF30A3SP 15602-04-08-21 HTJ-LES-FUSE RTMF-SC 2602 2650 178.000100 F60A2SQ T30A2B G4PB8 2660 HKP-CCHH R6F30A2S 341001A 345621A 348670 CVRMCC 4202 4408 4423 4532 4537 TSD1404-12 HPC 55900008011 345602-010 345603-010 345612 345903A 3578 3833-5 3833-7 3992 4393 4409 4522 4574 02800031Z ESFH04/HTCC35M