

DRR-129 50.8mm Close-Differential Reed Switch

OBSOLETE DATE: 07/17/2017 PCN/ECN# N/A REPLACED BY: DRS-50



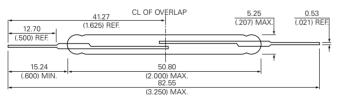
Agency Approvals

Agency	Agency File Number	Ampere-Turns Range
c AL us	E47258 E471070	42-83 AT
Æx>	DEMKO 14 ATEX 1393U	42-83 AT

Note: Contact Littelfuse for specific agency approval ratings.

Dimensions

Dimensions in mm (inch)



RoHS c Wus (Ex)

Description

The DRR-129 Reed Switch is a standard, normally open switch with a 50.80mm long x 5.25mm diameter (2.000" x .207") glass envelope, capable of high voltage and power switching up to 400Vdc at 100W. Will carry 6A and switch 3A. It has high insulation resistance of 10^{10} ohms minimum and contact resistance of less than 100 milli-ohms.

Features

- Normally open switch
- Capable of switching 400Vdc or 3.0A at up to 100W
- Minimum voltage breakdown
 600Vdc

Benefits

 Hermetically sealed switch contacts are not affected by and have no effect on their external environment

Applications

- Security
- Limit switching

- Available sensitivity range 42-83 AT
- Capable of switching European mains voltage
- Zero operating power required for contact closure
- Industrial safety applications

Switch Type

Contact Form	A (SPST-NO)
Materials	Body: Glass Leads: Tin-plated Ni-Fe wire

Note: SPST-NO = Single-pole, single-throw, normally open

Electrical Ratings

Contact Rating ¹		W/VA - max.	100
Voltage ³	Switching ² Breakdown ⁴	Vdc - max. Vac - max. Vdc - min.	400 280 600
Current ³	Switching ² Carry	Adc - max. Aac - max. Adc - max.	3.0 2.1 6.0
Resistance	Contact, Initial Insulation	Ω - max. Ω - min.	0.100 10 ¹⁰
Capacitance	Contact	pF - typ.	0.6
Temperature	Operating Storage ⁵	°C ℃	-40 to +125 -65 to +125

Notes:

1. Contact rating - Product of the switching voltage and current should never exceed the wattage rating. Contact Littlefuse for additional load/life information.

2. When switching inductive and/or capacitive loads, the effects of transient voltages and/or currents should be considered. Refer to Application Notes AN108A and AN107 for details.

3. Electrical Load Life Expectancy - Contact Littelfuse with voltage, current values along with type of load.

4. Breakdown Voltage - per MIL-STD-202, Method 301.

5. Storage Temperature - Long time exposure at elevated temperature may degrade solderability of the leads



DRR-129 50.8mm Close-Differential Reed Switch

Product Characteristics

Operating Characteristics					
Operate Time 1		4.5ms - max.			
Release Time ¹		2.5ms - max.			
Shock ²	11ms 1/2 sine wave	100G - max.			
Vibration ²	50-2000 Hertz	30G - max.			
Resonant Frequency	Hz - typ.	850Hz - typ.			
Magnetic Characteristics					
Pull-In Range ³	Ampere Turns	42-83			
Rating Sensitivity ⁴	Ampere Turns	60			
Test Coil		L4988			

Notes: 1. Operate (including bounce)/Release Time - per EIA/NARM RS-421-A,diode suppressed coil (Coil II).

2. Shock and Vibration - per EIA/NARM RS-421-A and MIL-STD-202.

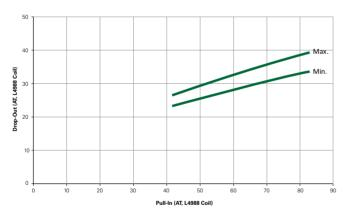
3. Pull-In Range - Contact Littelfuse for narrower AT ranges available.

4. Rating Sensitivity - The value at which contact ratings and operating characteristics are determined. Derating may be required below this value.

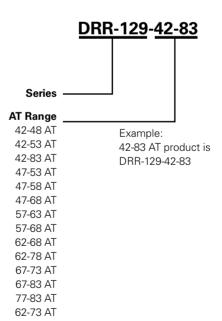
5. Custom modifications of forming and/or cutting of reed switches are available. Please contact Littelfuse.

Drop-Out vs. Pull-In Chart

Part Numbering System



Note: Chart represents the range of Drop-Out, min to max for a given Pull-In value.



Note: These AT values are the before-modification values of the bare reed switch.

Packaging

Packaging Option	Packaging Specification	Quantity	Quantity & Packaging Code	Taping Width
Bulk	Bulk	1000	N/A	N/A

X-ON Electronics

Largest Supplier of Electrical and Electronic Components

Click to view similar products for Littelfuse manufacturer:

Other Similar products are found below :

V130LA10A 1SMB33AT3G 1SMA24AT3G 0362030.V 59022-3-S-02-F 46213150000 59022-3-T-02-F 59022-3-U-02-F MDRR-DT-30-35-F FLEX-14-35-40 SK225RDTP GTCA28-231M-R05 SMBJ5.0 00970019XP LX5090 0217010.HXP 0217.500HXP 02181.25TXP 0218.500TXP 0224006.HXUP 740GN 815.650 FLA2.25 FLSR400 FLSR600 900-1535-012RN 901-134 970699013 971-670A-92WCN 153.5631.5601 155100 157.5701.6101 1.5KE110A-B 1.5KE220A 1.5SMC150CA BLF006 BLF008 JLLS-250 235.200 901-152C-042RN 920-401X-330BN 282007 LFC600602CID LFR600303CID LJCA030.X SE-GRM024 SE-TA6ASF-WL 2N6509G 980-788A-070 FLNR100