
DST560S-A 5A, 60V, TO-277B, Single









Additional Information



Resources



Pin out



Accessories

Samples

Description

The DST Series is a Shocttky Barrier Rectifier that provides ultra low forward voltage (VF) and is designed to meet the general requirements of automotive applications by providing high temperature, low leakage and lower VF.

It is suitable for high frequency switching mode power supply, free-wheeling diodes and polarity protection diodes.

Features

- High reliability application and AEC-Q101 qualified
- Ultra low forward voltage drop
- High frequency operation
- MSL: Level 1 unlimited
- High junction temperature capability
- Trench MOS Schottky technology

- Single die in TO-277B Package
- Pb-free E3 means 2nd level interconnect is Pb-free and the terminal finish material is tin(Sn) (IPC/ JEDEC J-STD-609A.01)
- Halogen-free

Applications

- Switching mode power supply
- DC/DC converters
- Free-Wheeling diodes
- Polarity Protection Diodes

O Anode 1 K Cathode → Anode 2

Maximum Ratings

Parameters	Symbol	Test Conditions	Max	Unit
Peak Inverse Voltage	V_{RWM}	-	60	V
Average Forward Current	I _{F(AV)}	50% duty cycle $@T_L = 125 ^{\circ}\text{C}$ rectangular wave form	5	А
Peak One Cycle Non-Repetitive Surge Current	I _{ESM}	8.3 ms, half Sine pulse	100	А

Electrical Characteristics

Parameters	Symbol	Test Conditions	Тур	Max	Unit	
Forward Voltage Drop*	V _{F1}	@2.5A, Pulse, T _J = 25 °C	0.42	-		
		@5A, Pulse, T _J = 25 °C	0.50	0.70	V	
	V_{F2}	@2.5A, Pulse, T _J = 125 °C	0.33	-		
		@5A, Pulse, T _J = 125 °C	0.44	0.60		
Reverse Current*	I _{R1}	$@V_R = rated V_{R_i} T_J = 25 \text{ °C}$	0.01	0.7	mA	
neverse Current	I _{R2}	$@V_R = rated V_{R_J} T_J = 125 °C$	6.4	25	IIIA	
Junction Capacitance	C_{T}	$@V_R = 5V, T_C = 25 ^{\circ}C, f_{SIG} = 1MHz$	314	-	pF	

^{*} Pulse Width < 300µs, Duty Cycle <2%



Thermal-Mechanical Specifications

Parameters	Symbol	Test Conditions	Max	Unit
Junction Temperature	T_{J}		-55 to +150	°C
Storage Temperature	T _{stg}		-55 to +150	°C
Maximum Thermal Resistance Junction to Ambient	R _{thJA}	DCti	75	°C/W
Maximum Thermal Resistance Junction to Lead	R _{thJL}	DC operation	4	°C/W
Approximate Weight	wt		0.08	g
Case Style	TO-277B			

Figure 1: Typical Forward Characteristics

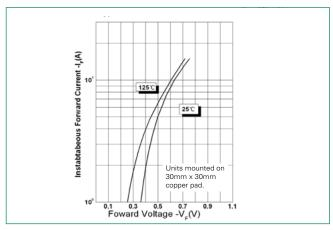


Figure 2: Typical Reverse Characteristics

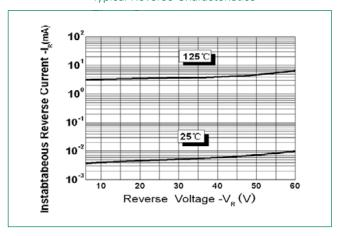
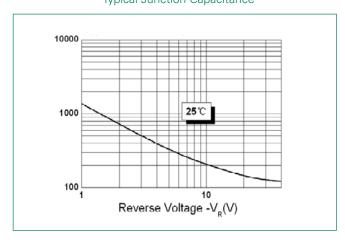


Figure 3: Typical Junction Capacitance



Millimeters

Тур

6.50

3.98

1.10

0.25

5.38

3.55

3.05

1.84

1.25

0.85

1.80

0.90

0.56

Max

6.70

4.08

1.25

0.30

5.48

3.70

3.20

1.94

1.40

1.90

0.95

Min

6.30

3.88

0.95

0.20

5.28

3.40

2.90

1.74

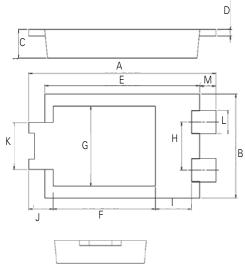
1.10

1.70

0.85

DST560S-A 5A, 60V, TO-277B, Single

Dimensions-TO-277B



Μ **Part Numbering and Marking System Mounting Pad Layout**

Symbol

Α

В

С

D

Е

F

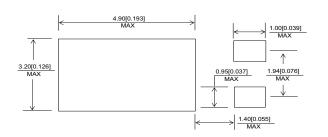
G

Н

J

Κ

L

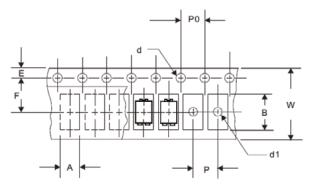


DST560	5 60	
DST10100 S-A LF YYWWL	DST 10 100 S A LF YY WW L	= Device Type (5A) = Forward Current (60V) = Reverse Voltage (100V) = Package Type = AEC-Q101 qualified device = Littelfuse = Year = Week = Lot Number

Packing Options

Part Number	Marking	Packing Mode	M.O.Q
DST560S-A	DST560S-A	5000pcs / Reel	5000

Carrier Tape & Reel Specification



Symbol	Millimeters			
	Min	Max		
Α	4.28	4.48		
В	6.80	7.00		
d	1.40	1.60		
d1	-	1.50		
Е	1.65	1.85		
F	5.40	5.60		
Р	7.90	8.10		
P0	3.90	4.10		
W	11.70	12.30		

Disclaimer Notice - Information furnished is believed to be accurate and reliable. However, users should independently evaluate the suitability of and test each product selected for their own applications. Littelfuse products are not designed for, and may not be used in, all applications. Read complete Disclaimer Notice at https://www.littelfuse.com/legal/disclaimers/product-disclaimer.aspx.



X-ON Electronics

Largest Supplier of Electrical and Electronic Components

Click to view similar products for Schottky Diodes & Rectifiers category:

Click to view products by Littelfuse manufacturer:

Other Similar products are found below:

MA4E2039 D1FH3-5063 MBR10100CT-BP MBR1545CT MMBD301M3T5G RB160M-50TR RB551V-30 BAS16E6433HTMA1 BAT
54-02LRH E6327 NSR05F40QNXT5G NTE555 JANS1N6640 SB07-03C-TB-H SB1003M3-TL-W SK310-T SK32A-LTP SK34B-TP
SS3003CH-TL-E GA01SHT18 CRS10I30A(TE85L,QM MA4E2501L-1290 MBRB30H30CT-1G SB007-03C-TB-E SK32A-TP SK33B-TP
SK38B-TP NRVBM120LT1G NTE505 NTSB30U100CT-1G SS15E-TP VS-6CWQ10FNHM3 ACDBA1100LR-HF ACDBA1200-HF
ACDBA140-HF ACDBA2100-HF ACDBA3100-HF CDBQC0530L-HF ACDBA340-HF ACDBA260LR-HF ACDBA1100-HF SK310B-TP
MA4E2502L-1246 MA4E2502H-1246 NRVBM120ET1G NSR01L30MXT5G NTE573 NTE6081 SB560 PMAD1108-LF SD103ATW-TP