


DURF1040CT









Description

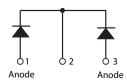
Littelfuse DUR series Ultrafast Recovery Rectifier is designed to meet the general requirements of commercial applications by providing low Trr, high-temperature, low-leakage and low forward voltage drop products. It is suitable for output rectifier, free-wheeling or boost diode in high-frequency power switching application such as switch mode power supply and DC-DC converters.

Features

- · Ultra-fast switching
- Low reverse leakage current
- High surge current capability
- Low forward voltage drop
- Common Cathode configuration in electrically
- isolated ITO-220AB package
- Pb-free E3 means 2nd level interconnect is Pb-free and the terminal finish material is tin(Sn) (IPC/JEDEC J-STD-609A.01)

Circuit Diagram





Applications

- Output rectifiers in switch mode power supplies (SMPS) and DC to DC converters
- Free-wheeling diode or boost diode in converters and motor control circuits
- Anti-parallel diode for high frequency switching devices such as IGBT
- Uninterruptible Power Supplies (UPS)
- Inductive heating and melting
- Ultrasonic cleaners and welders

Maximum Ratings

Characteristics	Symbol	Conditions	Max.	Unit
Peak Inverse Voltage	V _{RWM}	-	400	V
Average Forward Current	lo _(AV)	50% duty cycle @T _c =112 °C, rectangular wave form	5 (Per Leg)	- А
			10 (Total Device)	
Peak One Cycle Non- Repetitive Surge Current	I _{FSM}	8.3 ms, half sine pulse	80	А

Electrical Characteristics

Characteristics	Symbol	Conditions	Max.	Unit	
Forward Voltage Drop (Per Leg)	V _F	@I _F = 5A, Pulse, T _J = 25 °C	1.3	V	
Reverse Current	I _{R1}	$@V_R = Rated V_R, T_J = 25 °C$	30	- μΑ	
	I _{R2}	$@V_R = Rated V_R, T_J = 125 °C$	300		
Reverse Recovery Time	t _{m1}	I_F =500mA, I_R =1A,and I_m =250mA	45	ns	

Footnote 1: Pulse Width < 300µs, Duty Cycle < 2%

Thermal-Mechanical Specifications

Characteristics	Symbol	Conditions	Specification	Unit
Junction Temperature	T	-	-55 to +150	°C
Storage Temperature	T _{stq}	-	-55 to +150	°C
Typical Thermal Resistance Junction to Case	R _{eJC}	DC operation	3.5	°C/W
Approximate Weight	wt	-	2.0	g
Case Style	_	ITO-220AB	-	-

Figure 1: Typical Forward Characteristics

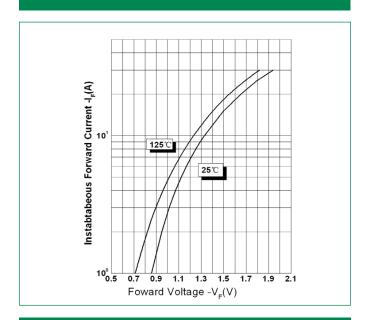


Figure 3: Typical Junction Capacitance

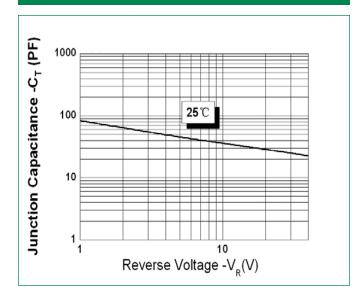
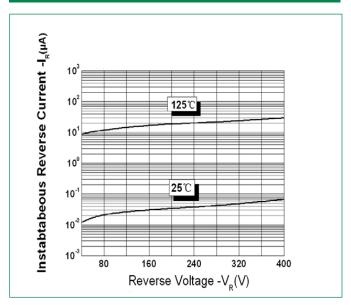



Figure 2: Typical Reverse Characteristics



Part Numbering and Marking System

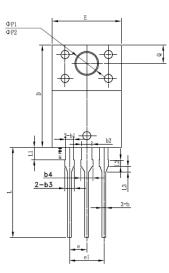


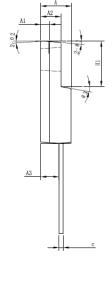
*XXXXX DUR F 10 40 CT LF YY WW	is YYWWL = Device Type = Package type = Forward Current (10A) = Reverse Voltage (400V) = Configuration = Littelfuse = Year = Week
Ĺ	= Lot Number



Packing Options			
Part Number	Marking	Packing Mode	M.O.Q
DURF1040CT	DURF1040CT	50pcs / Tube	1000

Dimensions-Package ITO-220AB

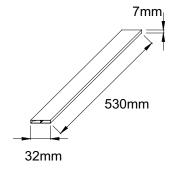






Symbol	Millimeters			
	Min	Тур	Max	
Α	4.30	4.50	4.70	
A1	1.10	1.30	1.50	
A2	2.80	3.00	3.20	
A3	2.50	2.70	2.90	
b	0.50	0.60	0.75	
b1	1.10	1.20	1.35	
b2	1.50	1.60	1.75	
b3	1.20	1.30	1.45	
b4	1.60	1.70	1.85	
С	0.55	0.60	0.75	
D	14.80	15.00	15.20	
Е	9.96	10.16	10.36	
е		2.55		
e1		5.10		
H1	6.50	6.70	6.90	
L	12.70	13.20	13.70	
L1	1.60	1.80	2.00	
L2	0.80	1.00	1.20	
L3	0.60	0.80	1.00	
øP1	3.30	3.50	3.70	
øP2	2.99	3.19	3.39	
Q	2.50	2.70	2.90	
θ1		5°		
θ2		4°		
θ3		10°		
θ4		5°		
θ5		5°		

Tube Specification ITO-220AB



X-ON Electronics

Largest Supplier of Electrical and Electronic Components

Click to view similar products for Rectifiers category:

Click to view products by Littelfuse manufacturer:

Other Similar products are found below:

70HFR40 RL252-TP 150KR30A 1N5397 NTE5841 NTE6038 SCF5000 1N4002G 1N4005-TR JANS1N6640US 481235F
RRE02VS6SGTR 067907F MS306 70HF40 T85HFL60S02 US2JFL-TP A1N5404G-G ACGRA4007-HF ACGRB207-HF
CLH03(TE16L,Q) ACGRC307-HF ACEFC304-HF NTE6356 NTE6359 NTE6002 NTE6023 NTE6039 NTE6039 NTE6077 85HFR60 40HFR60
VS-88-7272PBF 70HF120 85HFR80 D126A45C SCF7500 D251N08B SCHJ22.5K SM100 SCPA2 SCH10000 SDHD5K VS12FL100S10 ACGRA4001-HF D1821SH45T PR D1251S45T NTE5990 NTE6358 NTE6162 NTE5850