

CLASS CC FUSES





KLDR Series 600 VAC/300 VDC • Time-Delay • 1/10-30 Amperes



Description

KLDR fuses are time-delay fuses designed to protect control transformers, solenoids and similar inductive components with high magnetizing currents during the first half-cycle. They provide excellent protection of motor branch circuits containing IEC or NEMA rated motor controllers or contactors.

Specifications

Voltage Ratings: 600 V DC: 300 V

Interrupting Ratings: AC: 200 kA rms symmetrical

> DC: 20 kA

Ampere Range: $^{1}/_{10} - 30 \text{ A}$

Approvals: AC: Standard 248-4, Class CC

UL Listed 1/10-30 A (File No. E81895) CSA Certified 1/10-30 A (File No. LR29862)

DC: Littelfuse self-certified

Ordering Information

AMPERE RATINGS							
1/10	6/10	1 8/10	4 1/2	10			
1/8	3/4	2	5	12			
15/100	8/10	2 1/4	5 6/10	15			
3/16	1	2 1/2	6	17 1/2			
2/10	1 1/8	2 8/10	6 1/4	20			
1/4	1 1/4	3	7	25			
3/10	1 4/10	3 2/10	7 1/2	30			
4/10	1 1/2	3 1/2	8	_			
1/2	1 6/10	4	9	_			

SERIES	AMPERAGE	CATALOG NUMBER	SYSTEM NUMBER
KLDR	10	KLDR010	KLDR010.T

Web Resources

For additional information, visit: www.littelfuse.com/kldr

Recommended Fuseholders

LPSC Series L60030C Series

KLKR Series 600 VAC/300 VDC • Fast-Acting • 1/10-30 Amperes



Description

KLKR Series Class CC fuses are fast-acting fuses intended for general purpose branch circuit protection. Their compact size, fast-acting overload response, and highly current-limiting design make them ideal for use in OEM equipment and control panels.

Specifications

Voltage Ratings: 600 V AC: DC: 300 V

Interrupting Ratings: AC: 200 kA rms symmetrical

DC: 20 kA

Ampere Range: $^{1}/_{10} - 30 A$

Approvals: AC: Standard 248-4, Class CC

UL Listed 1/10-30 A (File No. E81895) CSA Certified 1/10-30 A (File No. LR29862)

DC: Littelfuse self-certified



Ordering Information

AMPERE RATINGS							
1/10	1/2	2 1/2	6	12			
1/8	3/4	3	7	15			
2/10	1	3 1/2	8	20			
1/4	1 1/2	4	9	25			
3/10	2	5	10	30			

SERIES	AMPERAGE	CATALOG NUMBER	SYSTEM NUMBER
KLKR	12	KLKR012	KLKR012.T

Web Resources

For additional information, visit: www.littelfuse.com/klkr

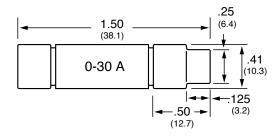
Recommended Fuseholders

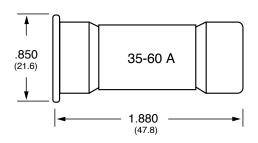
LPSC Series L60030C Series



CLASS CC/CD DIMENSIONS AND CURRENT-LIMITING EFFECTS

Dimensions in inches (mm)





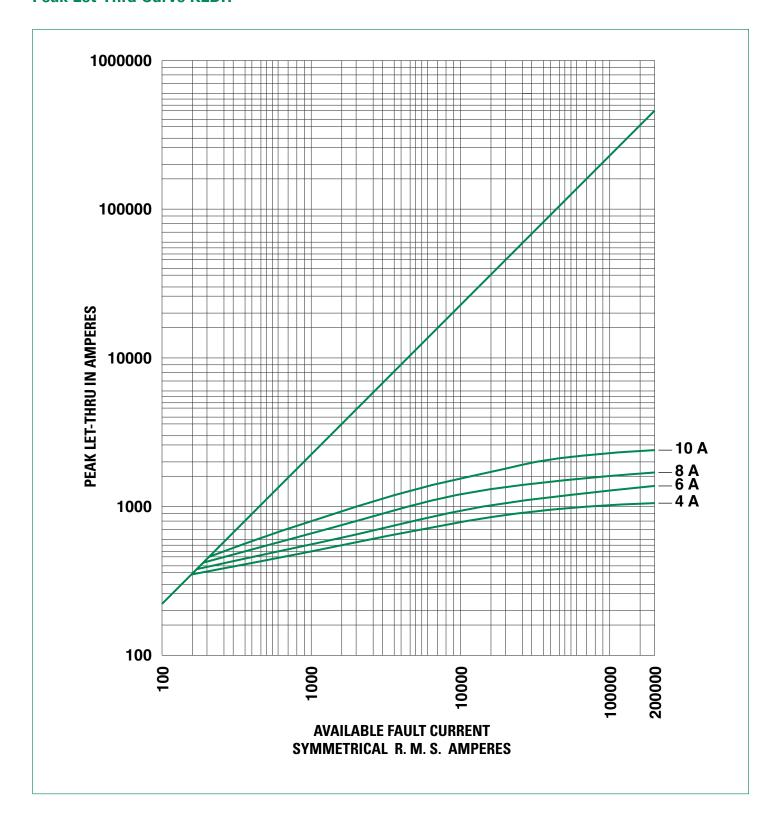
Current-Limiting Effects of CCMR (600 V) fuses

SHORT CIRCUIT		APPARENT RMS SYMMETRICAL CURRENT FOR VARIOUS FUSE RATINGS						
CURRENT*	2 A	4 A	61/4 A	10 A	12 A	15 A	20 A	30 A
5,000	160	190	330	370	525	600	625	750
10,000	180	220	400	440	600	700	725	875
15,000	200	250	430	480	675	775	800	950
20,000	220	260	460	520	720	825	850	1,000
25,000	230	280	480	550	750	850	900	1,050
30,000	240	290	500	570	800	900	950	1,125
35,000	245	300	520	590	825	925	975	1,175
40,000	255	310	550	600	850	975	1,000	1,200
50,000	260	330	570	640	875	1,000	1,100	1,300
60,000	280	340	600	670	900	1,050	1,125	1,350
80,000	300	360	625	700	1,000	1,125	1,200	1,400
100,000	310	380	650	750	1,050	1,200	1,250	1,500
150,000	340	420	700	800	1,150	1,300	1,400	1,600
200,000	350	440	750	850	1,200	1,400	1,450	1,750

^{*}Prospective RMS Symmetrical Amperes Short-Circuit Current Note: Data Derived from Peak Let-Thru Curves

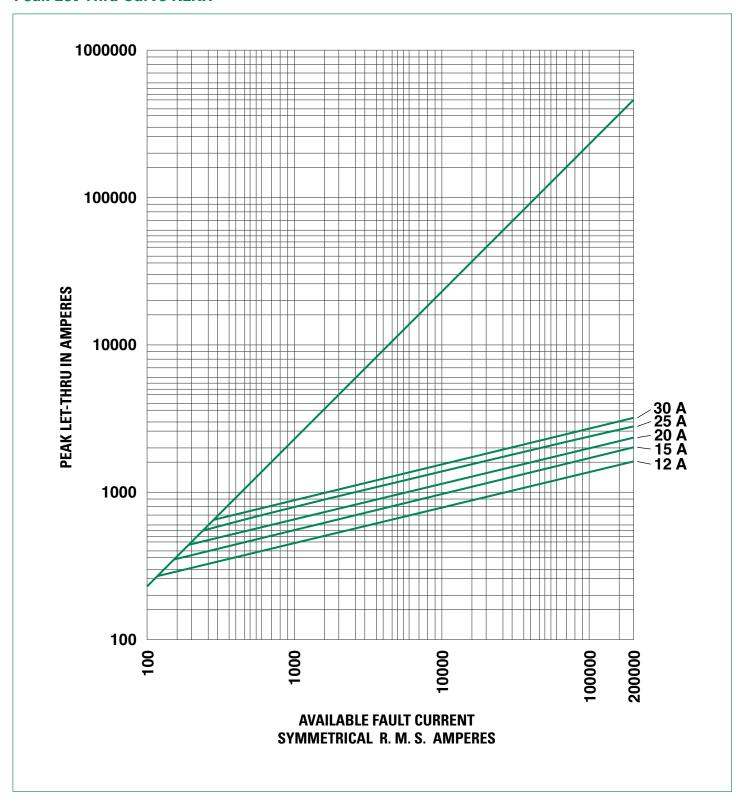


Peak Let-Thru Curve KLDR





Peak Let-Thru Curve KLKR



X-ON Electronics

Largest Supplier of Electrical and Electronic Components

Click to view similar products for Fuse Holder category:

Click to view products by Littelfuse manufacturer:

Other Similar products are found below:

570-290-741P40 570-290-751P40 0031.1351.01 020417G 020418E 80910030 8601.2020 9-3557-GP REV A 15600-08-10 BK1-HTC-45M BK/FHN19G BK/HJM-HH BK/HKP-CCHH BK/HKP-E-CC BK/HKP-E-HH BK/HKP-EH-HH BK/HKP-U-HH BK/HKP-U-HH BK/HTJ-LES-FUSE HMG-241 2086-1 2193 RTMF-SC 2602 2650 FHN31G1 G4PB8 2660 2799 CQ-209V 345621A 3794 4202 4408 4413 4423 4482 4532 4537 TSD1404-12 BK/FHN31G1 BK/HKP-H-CC BK/HKP-JQ-BB BK/HKP-JQW-BB BK/HKP-N-HH BK/HKP-S-CC BK/HKP-W-BBHH BP/HHS BPHHU 55900008011 C1933