# **Surge Protection Module**

LED Lighting Surge Protection Module > LSP05

**Description** 

### LSP05 Module Series





### Davisa is

The Littelfuse LSP05 thermally protected Surge Protective Device is a self-protected device which is specially designed to be used in outdoor and commercial LED lighting fixtures for transient overvoltage protection. It is constructed with Littelfuse thermally protected varistor technology. Its built-in thermal disconnect function provides additional protection to prevent catastrophic failure and fire hazard even under the extreme circumstances of varistor end-of-life or sustaining over voltage conditions. The LSP05 facilitates customer's product compliance to IEEE C62.41.2 Location Category C Low and US Dept of Energy MSSLC Model Spec.

## **Agency Approvals**

Agency	Standard	Agency File Number		
c <b>FL</b> °us	UL1449	E320116		

### **Applications**

- Outdoor and Commercial LED Lighting
- Roadway lighting
- Traffic lighting
- · Digital signage
- Wash wall lighting
- · Parking garage/lot lighting
- Flood lighting
- Tunnel lighting
- Street lighting

### **Features**

- Maximum Discharge Current, 10kA, 8/20us
- Meets ANSI C82.77-5-2015: Location Category CM, 10kV/5kA, 1.2/50µS-8/20µS Combination Wave.
- Meets IEEE C62.41.2: Location Category CLow, 6kV/3kA, 1.2/50µS-8/20µS Combination Wave.
- Meets US Dept. of Energy MSSLC Model Spec.
- Parallel connected SPD device
- Thermally protected Varistor technology
- IP66 Water-proof and Dust-proof
- Indication wire lead options for Parallel

connected modules
UL 1449 Type 4
Component Assembly

- Recognition (Type 4CA)

  IEC61643-11 Class II/
  EN61643-11 Type
  2 Compliant<sup>1</sup>
- Compact form factor (48x48x30mm) with mounting tabs
- 240Vac and 277Vac voltage ratings are available for Class I and Class II installation based on IEC luminaire protection classes
- CE Meets the requirements of Low Voltage and RoHS European Directives.

### **Additional Information**







Resources



Samples

Notes:

Self-declared compliance

### **Absolute Maximum Ratings**

• For ratings of individual members of a series, see Device Ratings and Specifications chart

	LSP05 Series	Units
Continous		
Steady State Applied Voltage:		
Max AC Voltage Range (V <sub>M(ACIRMS</sub> )	150 to 510	V
Transient		
Maximum Discharge Current 8/20µs Waveform (Imax)	10,000	А
Nominal Discharge Current 8/20µs Waveform (In)	5,000	А
Operating Ambient Temperature Range (T <sub>A</sub> )	-45 to +85	°C
Storage Temperature Range (T <sub>STG</sub> )	-45 to +125	°C
Isolation Voltage Capability (When the thermal disconnect opens)	600	V
Insulation Resistance	>1,000	ΜΩ

**CAUTION:** Stresses above those listed in "Absolute Maximum Ratings" may cause permanent damage to the device. This is a stress only rating and operation of the device at these or any other conditions above those indicated in the operational sections of this specification is not implied.

# **Surge Protection Module**

### **LSP05 Series Device Ratings & Specifications**

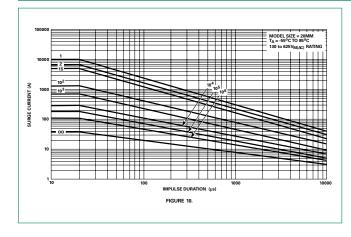
Part Number <sup>7</sup>	Operating Voltage (VAC)	MCOV/Uc (VAC)⁵	Maximum Discharge Current (Imax)(A) <sup>2</sup>	Nominal Discharge Current (In)(A)¹	MLV (V)³	Up (V)⁴	Safety Compliance	
							IEC/EN 61643-116	UL1449
LSP05120*	120	150	10,000	5,000	L-N:680 L-G:680 N-G:630	800		X
LSP05240*	240	275	10,000	5,000	L-N:1070 L-G:1050 N-G:1020	1200	X	Х
LSP05277*	277	320	10,000	5,000	L-N:1260 L-G:1280 N-G:1220	1400	X	X
LSP05347*	347	420	10,000	5,000	L-N:1590 L-G:1590 N-G:1570	1700		Х
LSP05480*	480	510	10,000	5,000	L-N:1780 L-G:1800 N-G:1740	1900		Х
LSP05240LL*	L-L:240	L-L:275	10,000	5,000	L-L:1070	L-L:1200		X
	L-N/G:120	L-N/G:150			L-N/G:680	L-N/G:800		X
LSP05480LL* -	L-L:480	L-L:510	10,000	E 000	L-L:1780	L-L:1900		X
	L-N/G:277	L-N/G:320	10,000	5,000	L-N/G:1280	L-N/G:1400		X

- 1. Nominal Discharge Current (In)(A): The nominal discharge current is a measure of the SPDs endurance capability; 15 impulses of discharge current uses the 8/20us current waveform.

  2. Maximum Discharge Current (Imax)(A): The maximum discharge current is a measure of the SPDs maximum capability; single impulse of discharge current uses the 8/20us current waveform.

  3. MLV UL1449 Measured limiting voltage; the highest value of residual voltage measurements during the application of impulses of 8/20us nominal discharge current (In); an average voltage value of 15 impulses
- 4. Up IEC 61643-11 Voltage protection level; the highest value of residual voltage measurements during the application of impulses of 8/20us nominal discharge current (ln); a rounding voltage value of maximum measurement. 5. MCOV/UC: Maximum Continuous Operating Voltage maximum r.m.s. voltage that could be continuously applied to the SPD.
- Part Numbers LSP05xxxPM Only.
- 7. \* = P or PM
- 8. Repetitive Surge Withstanding: 15 strikes at 5,000A (8/20us) with steady MLV/Up.

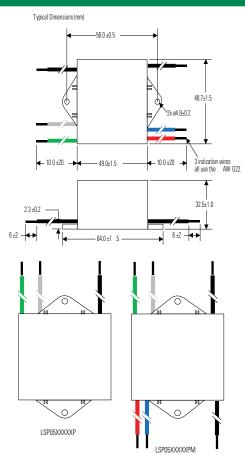
## Figure 1. Repetitive Surge Capability for LSP05



Pulse Rating (8x20µSec)				
Strikes	Surge			
1	10,000A			
2	7,000A			
15	5,000A			
100	1,500A			
1,000	700A			

# **Surge Protection Module**


### **Dimensions**



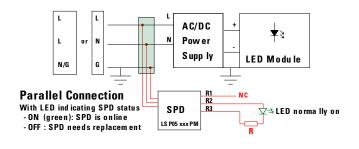
### Notes:

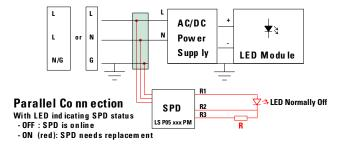
- Black: Line; White: Neutral; Green: Ground (P/N with suffix X3333/X3316: Brown: Line; Blue: Neutral; Green-Yellow stripe: Ground)
- 2. Black: R1; Red: R2; Blue: R3
- 3. Wire Gauge: AWG16 wire Line in, AWG22 Wire for indication; Wire Length: 100mm or customized

### **Part Numbering System**



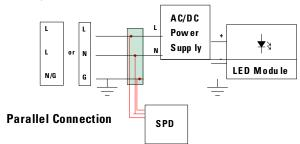
## **Application/Installation Schematic**

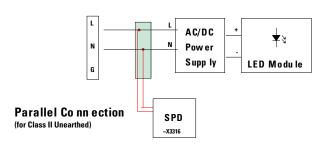




### Notes

- 1. LED indicator and associated circuitry are not included in the module.
- 2. R1 must be capped off by wire nut when not connected (NC).
- 3. R1 and R2 are AC line voltage (hot); R3 is AC neutral voltage.
- 4. R2 voltage is cut off when SPD needs replacement.
- R is current limiting resistor; it resistance/wattage is determined by AC line voltage and desired current driving LED. Example: AC line voltage 240V, LED: 1.6mA, resistor: 150Kohm/0.5W.





**Disclaimer Notice** - Information furnished is believed to be accurate and reliable. However, users should independently evaluate the suitability of and test each product selected for their own applications. Littelfuse products are not designed for, and may not be used in, all applications. Read complete Disclaimer Notice at <a href="http://www.littelfuse.com/disclaimer-electronics">http://www.littelfuse.com/disclaimer-electronics</a>.

# **X-ON Electronics**

Largest Supplier of Electrical and Electronic Components

Click to view similar products for LED Protection Devices category:

Click to view products by Littelfuse manufacturer:

Other Similar products are found below:

HBL1025T1G SZHBL5006XV2T1G SZHBL5006HT1G LSP10277PX3373 LSP05347P LSP05347PM LSP05480PM LSP05G240PX3316 LSP05G240SX3316 LSP05G277P LSP05G277PX3316 LSP05G277PX3333 LSP05G277S LSP05GI240S LSP05GI277P LSP05GI120S LSP05GI277PHX3333 LSP05GI277S LSP10120P LSP10120S LSP10277S LSP10347P LSP10480LLP LSP10480S LSP10480PX3334 PLED9Q12 PLED13Q12 PLED13S PLED13UQ12 PLED180S PLED18Q12 PLED18S PLED18UQ12 PLED18US PLED230S PLED260S PLED310S PLED350S PLED6Q12 PLED6SW PLED6UQ12 PLED6US PLED9S PLED9UQ12 SPD-10-320S SPD-10S-277S SPD-20-240P SPD-20-277P HBL5006HT1G HBL5006P2T5G