Schottky Barrier Rectifier MBRB10100CT 2x 5A, 100V, TO-263 Common Cathode

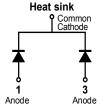
MBRB10100CT







Pin out



Description

Littelfuse MBR series Schottky Barrier Rectifier is designed to meet the general requirements of commercial applications by providing high temperature, low leakage and low V_F products.

It is suitable for high frequency switching mode power supply, free-wheeling diodes and polarity protection diodes.

Features

- High junction temperature capability
- Guard ring for enhanced ruggedness and long term reliability
- Low forward voltage drop
- High frequency operation
- Common cathode configuration in surface mount TO-263 package

Applications

- Switching mode power supply
- Free-wheeling diodes
- DC/DC converters
- Polarity protection diodes

Maximum Ratings

Parameters	Symbol	Test Conditions	Max	Unit
Peak Inverse Voltage	V _{RWM}	-	100	V
Average Forward	I _{F(AV)}	50% duty cycle $@T_C = 105^{\circ}C$, rectangular wave form	5 (per leg)	А
Average 1 of Ward			10 (total device)	
Peak One Cycle Non-Repetitive Surge Current (per leg)	I _{FSM}	8.3ms,half Sine pulse	120	А

Electrical Characteristics

Parameters	Symbol	Test Conditions	Max	Unit	
Forward Voltage Drop (per leg) *	V _{F1}	@ 5A, Pulse, T _J = 25 °C	0.85	\/	
Torward vortage Drop (per leg)	V_{F2}	@ 5A, Pulse, T _J = 125 °C	0.75	V	
Reverse Current at DC condition (per leg)	I _{R1}	$@V_R = rated V_R T_J = 25 °C$	1.0	mA	
Reverse Current (per leg) *	I _{R2}	$@V_R = rated V_R T_J = 125 ^{\circ}C$	15	IIIA	
Junction Capacitance (per leg)	C _T	$@V_R = 5V, T_C = 25 ^{\circ}C f_{SIG} = 1MHz$	300	pF	
Typical Series Inductance (per leg)	L _s	Measured lead to lead 5 mm from package body	8.0	nH	
Voltage Rate of Change	dv/dt		10,000	V/µs	

^{*} Pulse Width < 300µs, Duty Cycle <2%

Schottky Barrier Rectifier MBRB10100CT 2x 5A, 100V, TO-263 Common Cathode

Thermal-Mechanical Specifications

Parameters	Symbol	Test Conditions	Max	Unit
Junction Temperature	T _J		-55 to +150	°C
Storage Temperature	T _{stg}		-55 to +150	°C
Thermal Resistance Junction to Case (per leg)	R _{thJC}	DC operation	6.0	°C/W
Approximate Weight	wt		1.85	g
Case Style	D ² PAK (TO-263)			

Figure 1: Typical Forward Characteristics

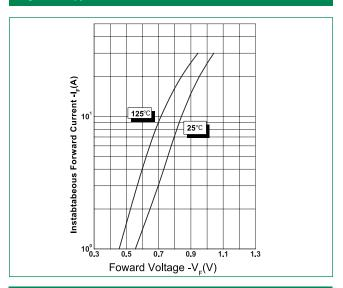


Figure 3: Typical Junction Capacitance

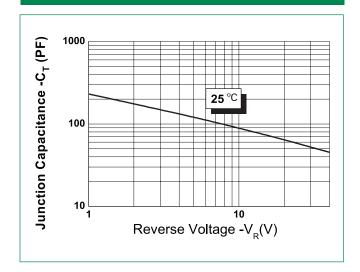
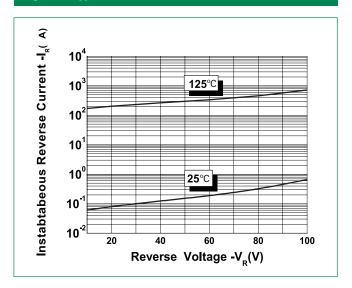
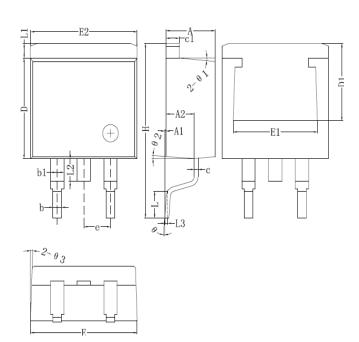


Figure 2: Typical Reverse Characteristics



Schottky Barrier Rectifier MBRB10100CT 2x 5A, 100V, TO-263 Common Cathode

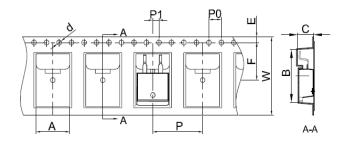
Dimensions-D²PAK(TO-263)



	Millimeters		
	Min	Max	
Α	4.06	4.83	
A1	0.00	0.25	
b	0.51	0.99	
b1	1.14	1.78	
С	0.31*	0.74	
с1	1.14	1.65	
D	8.38	9.65	
D1	6.40*	-	
E	9.65	10.67	
E1	6.22	-	
E2	9.65	10.67	
е	2.54 BSC		
Н	14.60*	15.88	
L	1.78	2.79	
L1	-	1.68	
L2	-	1.78	
L3	0.254 BSC		

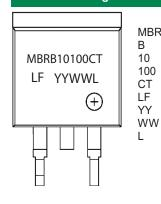
Footnote *: The spec. does not comply with JEDEC spec.

Carrier Tape & Reel Specification



Symbol	Millimeters			
Syllibol	Min	Max		
Α	10.70	10.90		
В	16.03	16.23		
С	5.11	5.31		
d	ø1.45	ø1.65		
E	1.65	1.85		
F	11.40 11.60			
P0	3.90	4.10		
Р	15.90	16.10		
P1	1.90	2.10		
W	23.90	24.30		

Part Numbering and Marking System



MBR = Device Type B = Package type

= Forward Current (10A)

= Reverse Voltage (100V)

= Configuration

= Littelfuse

= Year

= Week

= Lot Number

Packing Options

Part Number	Part Number Marking		D.O.M	
MBRB10100CT	MBRB10100CT	800pcs / reel	800	

X-ON Electronics

Largest Supplier of Electrical and Electronic Components

Click to view similar products for Schottky Diodes & Rectifiers category:

Click to view products by Littelfuse manufacturer:

Other Similar products are found below:

MA4E2039 D1FH3-5063 MBR10100CT-BP MBR1545CT MMBD301M3T5G RB160M-50TR RB551V-30 BAS16E6433HTMA1 BAT
54-02LRH E6327 NSR05F40QNXT5G NTE555 JANS1N6640 SB07-03C-TB-H SB1003M3-TL-W SK310-T SK32A-LTP SK34B-TP
SS3003CH-TL-E GA01SHT18 CRS10I30A(TE85L,QM MA4E2501L-1290 MBRB30H30CT-1G SB007-03C-TB-E SK32A-TP SK33B-TP
SK38B-TP NRVBM120LT1G NTE505 NTSB30U100CT-1G SS15E-TP VS-6CWQ10FNHM3 ACDBA1100LR-HF ACDBA1200-HF
ACDBA140-HF ACDBA2100-HF ACDBA3100-HF CDBQC0530L-HF CDBQC0240LR-HF ACDBA260LR-HF ACDBA1100-HF
SK310B-TP MA4E2502L-1246 MA4E2502H-1246 NRVBM120ET1G NSR01L30MXT5G NTE573 NTE6081 SB560 PMAD1108-LF
SD103ATW-TP